This is to certify that these minutes were approve by the Hamblen County Legislative Body on

Howard Shipley, Chairman

Penny Petty, Hamblen County Clerk

# MINUTES FOR HAMBLEN COUNTY LEGISLATIVE BODY COUNTY COMMISSION MEETING

March 19, 2020

BE IT REMEMERED that the Legislative Body for Hamblen County, Tennessee met at its regular monthly meeting on March 19, 2020 at 5:00 p.m. in the Hamblen County ... Courtroom with the Honorable Howard Shipley presiding.

The Legislative Body was open by Courtroom Officer Harley Kelley.

Invocation was given by Dr. Gary Brewster, Police Chaplain

The Pledge of Alliance was led by Commissioner Mike Minnich.

Upon roll call the following members were present:

3/19/2020 5:04:41 PM RollCall Systems, Inc.

**ROLL CALL** 



**Quorum Present** 

Present: 13 Absent: 1

Joe Huntsman, Sr	Present	Randy DeBord	Present
Taylor Ward	ABSENT	Chris Cutshaw	Present
Thomas Doty	Present	Jeff Akard	Present
Wayne NeSmith	Present	Jim Stepp	Present
Mike Minnich	Present	Bobby Haun	Present
Tim Goins	Present	Tim Horner	Present
Howard Shipley	Present	Eileen Arnwine	Present
There are a series of the seri	· · · · · · · · · · · · · · · · · ·	and the control of th	

#### **Consent Calendar Items**

Motion by Jim Stepp, seconded by Thomas Doty to approve the consent calendar.

3/19/2020 5:06:32 PM RollCall Systems, Inc.

2.a. Approval of Consent Calendar Items



VOTE RESULTS: Passed By Majority Vote



YES: 13 NO: 0 ABSTAIN: 0 ABSENT: 1

		والمراجع المستند والمراجعين الشيخان والمستود البيار والمستودي والراز		
Joe Huntsman, Sr	YES	Randy DeBord	YES	
Taylor Ward	ABSENT	Chris Cutshaw	YES	
Thomas Doty	YES	Jeff Akard	YES	
Wayne NeSmith	YES	Jim Stepp	YES	
Mike Minnich	YES	Bobby Haun	YES	
Tim Goins	YES	Tim Horner	YES	
Howard Shipley	YES	Eileen Arnwine	YES	

#### CERTIFICATE OF ELECTION OF NOTARIES PUBLIC

AS A CLERK OF THE COUNTY OF HAMBLEN, TENNESSEE I HEREBY CERTIFY TO THE SECRETARY OF STATE THAT THE FOLLOWING WERE ELECTED TO THE OFFICE OF NOTARY PUBLIC DURING THE MARCH 10, 2020 MEETING OF THE GOVERNING BODY:

NAME	HOME ADDRESS	HOME PHONE	BUSINESS ADDRESS	<b>BUSINESS PHONE</b>	SURETY
1. KAREN A BALES	253 FLEMING DR MORRISTOWN TN 37813	423-581-5845	146 EAST MAIN ST MORRISTOWN TN 37814	423-586-5451	RLI
2. MICHELLE RENEE BEELER	2684 PLANTATION DRIVE RUSSELLVILLE TN 37860	423-438-9874	435 WEST 1ST NORTH STREET MORRISTOWN TN 37814	423-581-8668	ANDREW JOHNSON INSURANC & INV
3. MARK DARIN COWAN	2055 SEVEN OAKS DR MORRISTOWN TN 378141480	423-312-1475	2055 SEVEN OAKS DR MORRISTOWN TN 378141480	•	5008305-01
4. MAXINE R CRAIG	1339 APPALACHIAN TRACE MORRISTOWN TN 37814	423-587-6213			MICHELLE A BACON PHILLIP & BACON
5. WILLIAM O FOUTCH JR	1458 DARBEE DR MORRISTOWN TN 378143323	423-581-8546	830 W 1ST NORTH ST MORRISTOWN TN 378144548	423-587-2337	STRATE INSURANCE AGENCY
6. DIANE SAMPLES GREGG	212 SCENIC DR MORRISTOWN TN 37813	423-587-9319	5050 S. DAVY CROCKETT PKWY MORRISTOWN TN 37813	423-586-5650	STRATE INSURANCE COMPAN
7. SANDRA J HARDY	3166 HARDY ROAD WHITE PINE TN 37890	865-674-7755	508 WEST SECOND NORTH ST MORRISTOWN TN 37814	4235864971	BIBLE INS COMPANY
8. KENZIE BROOKE HELTON	2107 EASTERN AVE MORRISTOWN TN 37813	423-492-3878	510 ALLISON ST MORRISTOWN TN 37814	423-586-3781	HAMBLEN COUNTY
9. CASEY M JOHNS	691 ELK DR MORRISTOWN TN 378141351	423-258-4909	5512 E MORRIS BLVD MORRISTOWN TN 378131141	-	
10. GLORIA D LARRANCE	PO BOX 583 NEW MARKET TN 378200583	865-475-4828	225 W 1ST NORTH ST STE 104 MORRISTOWN TN 378144653	423-587-9335	MASENGILL-MCCRARY-GREGE
11. ANTHONY THOMAS MAHAR	221 E BLOUNT AVE APT 101 KNOXVILLE TN 379201655	901-626-9986	2841 W ANDREW JOHNSON HWY MORRISTOWN TN 378143216	423-581-1827	
12. KELSEY B PARKS	1262 JESSICA DR MORRISTOWN TN 378148005	423-748-9871	740 E MAIN ST MORRISTOWN TN 378146627	423-586-7636	STRATE INSURANCE
13. SAMANTHA RITTER	801 BRENTWOOD DR MORRISTOWN TN 378141208	865-765-4921	812 E MORRIS BLVD MORRISTOWN TN 378132445	423-586-9280	ZACH COFFEY STATE FARM
14. BRANDY DAWN SNOWDEN	5653 BROWNING WAY RUSSELLVILLE TN 37860	423-616-2141	1725 WEST 1ST NORTH ST MORRISTOWN TN 37814	4233531086	MADISON INSURANCE GROUP

March 19, 2020



CLERK OF THE COUNTY OF HAMBLEN, TENNESSEE

DATE

CLERK OF THE COUNTY OF HAMBLEN, TENNESSEE



From:

2019 101 50000 000 00 000 0000 000

HAMBLEN COUNTY JUNTS & BUDGETS GENERAL FUND (101) **EXPENDITURE REPORT** 

REPORT DATE: 02/29/2020

Page: 1 3/2/2020 Date: Time: 10:33 am

### Total 19999 999 999 999 999 999  ############	Revised Budget  199,423.00 16,650.00 231,144.38 31,293.00 291,431.00 367,121.00 219,060.00	Month-to-Date Expenditures 17,006.31 0.00 20,368.37 3,234.41 20,764.80 27,306.23 14,988.10	Year-to-Date Expenditures 107,071.99 0.00 139,110.04 13,748.37 170,321.45 207,952.39	24,709.00 0.00 3,665.17 0.00 4,703.53	Available Funds 67,642.01 16,650.00 88,369.17 17,544.63	Avl Fnds %of Budg 33.92% 100.00% 38.23% 56.07%
County Commission Board Of Equalizaton County Mayor/Executive County Attorney Election Commission Register Of Deeds Planning Codes Compliance	199,423.00 16,650.00 231,144.38 31,293.00 291,431.00 367,121.00 219,060.00	17,006.31 0.00 20,368.37 3,234.41 20,764.80 27,306.23	0.00 139,110.04 13,748.37 170,321.45	0.00 3,665.17 0.00	16,650.00 88,369.17 17,544.63	100.00% 38.23% 56.07%
Board Of Equalizaton County Mayor/Executive County Attorney Election Commission Register Of Deeds Planning Codes Compliance	16,650.00 231,144.38 31,293.00 291,431.00 367,121.00 219,060.00	0.00 20,368.37 3,234.41 20,764.80 27,306.23	139,110.04 13,748.37 170,321.45	3,665.17 0.00	88,369.17 17,544.63	38.23% 56.07%
County Mayor/Executive County Attorney Election Commission Register Of Deeds Planning Codes Compliance	231,144.38 31,293.00 291,431.00 367,121.00 219,060.00	20,368.37 3,234.41 20,764.80 27,306.23	13,748.37 170,321.45	0.00	17,544.63	56.07%
County Attorney Election Commission Register Of Deeds Planning Codes Compliance	31,293.00 291,431.00 367,121.00 219,060.00	3,234.41 20,764.80 27,306.23	170,321.45		•	
Election Commission Register Of Deeds Planning Codes Compliance	291,431.00 367,121.00 219,060.00	20,764.80 27,306.23		4,703.53	440 400 00	
Register Of Deeds Planning Codes Compliance	367,121.00 219,060.00	27,306.23	207.052.30		116,406.02	39.94%
Planning Codes Compliance	219,060.00		ZU1,95Z.39	9,209.14	149,959.47	40.85%
Codes Compliance		14 466 10	132,849.12	1,228.33	84,982.55	38.79%
•		4,918.47	34,244.32	0.00	23,166.68	40.35%
	57,411.00	11,403.06	54,928.25	0.00	35,737.75	39.42%
Geographical Information Systems	90,666.00	62,976.50	552,270.38	16,489.81	300,762.81	34.59%
Other Facilities	869,523.00	·		·	7,620.79	36.74%
Preservation Of Records					156,011.96	36.48%
Accounting And Budgeting					15,348.01	36.539
Purchasing					137,991.88	38.29
Property Assessor's Office					111,945.04	72.63
Reappraisal Program					164,496.49	41.30
County Trustee's Office						40.42
County Clerk's Office						40.79
Data Processing				,	108,572.90	33.62
Other Finance	·					38.94
Circuit Court	·					38.56
						42.61
						34.69
•					•	44.29
•	317,468.00					43.38
	874,040.00				· ·	35.50
	3,188,706.00		•		•	72.33
	5,500.00				· ·	34.58
						55.16
	80,447.00					63.07
	360,190.00					50.00
	220,000.00				· · - ·	44.94
	105,513.76					25.00
- · ·	189,133.00	0.00				-4.24
•	4,877.00	607.45				33.52
-	139,500.00	7,373.33	71,193.58	21,551.59	40,734.63	55.52
	Preservation Of Records Accounting And Budgeting Purchasing Property Assessor's Office Reappraisal Program County Trustee's Office County Clerk's Office Data Processing Other Finance Circuit Court General Sessions Court Drug Court Chancery Court Juvenile Court Courtroom Security Sheriff's Department Administration Of The Sexual Offender Registry Jail Workhouse Work Release Program Fire Prevention And Control Civil Defense Other Emergency Management Inspection And Regulation	Other Facilities         20,744.00           Preservation Of Records         427,665.86           Accounting And Budgeting         42,012.00           Purchasing         360,395.00           Property Assessor's Office         360,395.00           Reappraisal Program         154,125.00           County Trustee's Office         688,077.00           County Clerk's Office         688,077.00           Data Processing         121,156.00           Other Finance         944,144.99           Circuit Court         944,144.99           General Sessions Court         163,990.00           Drug Court         399,723.00           Juvenile Court         317,468.00           Courtroom Security         874,040.00           Sheriff's Department         3,188,706.00           Administration Of The Sexual Offender Registry         5,500.00           Jail         4,601,962.00           Work Release Program         360,190.00           Fire Prevention And Control         220,000.00           Civil Defense         105,513.76           Other Emergency Management         189,133.00           Inspection And Regulation         120,000.00	Other Facilities         20,744.00         1,685.79           Preservation Of Records         427,665.86         36,024.37           Accounting And Budgeting         42,012.00         3,589.30           Purchasing         360,395.00         27,665.90           Property Assessor's Office         154,125.00         4,457.18           Reappraisal Program         398,312.00         22,198.98           County Trustee's Office         688,077.00         67,269.58           County Clerk's Office         688,077.00         67,269.58           Data Processing         322,945.00         27,460.01           Other Finance         944,144.99         68,598.73           Other Finance         944,144.99         68,598.73           General Sessions Court         163,990.00         11,552.13           Drug Court         399,723.00         35,194.19           Chancery Court         317,468.00         20,450.88           Juvenile Court         37,468.00         20,450.88           Courtroom Security         3,188,706.00         236,493.40           Sheriffs Department         4,601,962.00         356,697.26           Administration Of The Sexual Offender Registry         5,500.00         104.34           Administration And Control	Other Facilities         20,744.00         1,685.79         11,372.37           Preservation Of Records         427,665.86         36,024.37         270,836.91           Accounting And Budgeting         42,012.00         3,589.30         26,663.99           Purchasing         360,395.00         27,665.90         221,740.92           Property Assessor's Office         154,125.00         4,457.18         35,745.64           Reappraisal Program         398,312.00         22,198.98         232,974.41           County Trustee's Office         688,077.00         67,269.58         407,055.19           County Clerk's Office         121,156.00         7,012.75         60,807.79           Data Processing         322,945.00         27,460.01         207,316.66           Other Finance         944,144.99         68,598.73         563,913.39           Circuit Court         443,265.00         36,540.84         271,296.11           General Sessions Court         163,990.00         11,552.13         92,018.47           Drug Court         317,468.00         20,450.88         175,814.07           Juvenile Court         874,040.00         60,836.47         492,361.70           Courtroom Security         3,188,706.00         236,493.40         1,996,432.4	Other Facilities         20,744.00         1,685.79         11,372.37         1,750.84           Preservation Of Records         427,665.86         36,024.37         270,836.91         816.99           Accounting And Budgeting         42,012.00         3,589.30         26,663.99         0.00           Purchasing         360,395.00         27,665.90         221,740.92         662.20           Property Assessor's Office         154,125.00         4,457.18         35,745.64         6,434.32           Reappraisal Program         388,312.00         22,198.98         232,974.41         841.10           County Clerk's Office         688,077.00         67,269.58         407,055.19         2,877.75           County Clerk's Office         121,156.00         7,012.75         60,807.79         10,930.27           Data Processing         322,945.00         27,460.01         207,316.66         7,055.44           Other Finance         944,144.99         68,598.73         563,913.39         12,597.46           Circuit Court         443,265.00         36,540.84         271,296.11         1,037.32           General Sessions Court         163,990.00         11,552.13         92,018.47         2,103.54           Drug Court         317,468.00         20,450.88 </td <td>Other Facilities         20,744.00         1,685.79         11,372.37         1,750.84         7,620.79           Preservation Of Records         427,665.86         36,024.37         270,836.91         816.99         156,011.96           Accounting And Budgeting         427,665.86         36,024.37         270,836.91         816.99         0.00         15,348.01           Purchasing         360,395.00         27,665.90         221,740.92         662.20         137,991.88           Property Assessor's Office         154,125.00         4,457.18         35,745.64         6,434.32         111,945.04           Reappraisal Program         398,312.00         22,198.98         232,974.41         841.10         164,496.49           County Clerk's Office         688,077.00         67,269.58         407,055.19         2,877.75         278,144.06           County Clerk's Office         121,156.00         7,012.75         60,807.79         10,930.27         49,417.94           Data Processing         322,945.00         27,460.01         207,316.66         7,055.44         108,572.90           Other Finance         944,144.99         68,598.73         563,913.39         12,597.46         367,634.14           Circuit Court         433,265.00         36,540.84         271,</td>	Other Facilities         20,744.00         1,685.79         11,372.37         1,750.84         7,620.79           Preservation Of Records         427,665.86         36,024.37         270,836.91         816.99         156,011.96           Accounting And Budgeting         427,665.86         36,024.37         270,836.91         816.99         0.00         15,348.01           Purchasing         360,395.00         27,665.90         221,740.92         662.20         137,991.88           Property Assessor's Office         154,125.00         4,457.18         35,745.64         6,434.32         111,945.04           Reappraisal Program         398,312.00         22,198.98         232,974.41         841.10         164,496.49           County Clerk's Office         688,077.00         67,269.58         407,055.19         2,877.75         278,144.06           County Clerk's Office         121,156.00         7,012.75         60,807.79         10,930.27         49,417.94           Data Processing         322,945.00         27,460.01         207,316.66         7,055.44         108,572.90           Other Finance         944,144.99         68,598.73         563,913.39         12,597.46         367,634.14           Circuit Court         433,265.00         36,540.84         271,



Sel:

From:

Thru:

Year Fnd Acont Obj Gp Sub Loc Pgm

2019 101 50000 000 00 000 0000 000

2019 101 99999 999 99 999 9999 999

#### **GENERAL FUND (101)**

**EXPENDITURE REPORT** 

REPORT DATE: 02/29/2020

Page: 2 Date:

Time:

3/2/2020 10:33 am

Fnd	Accour	nt/Description	Revised Budget	Month-to-Date Expenditures	Year-to-Date Expenditures	Encumbrances	Available Funds	Avl Fnds %of Budg
101	54900	Other Public Safety	20,000.00	0.00	18,674.28	1,176.00	149.72	0.75%
101	55110	Local Health Center	923,167.00	57,794.24	453,785.31	8 139.80	461,241.89	49.96%
101	55120	Rabies And Animal Control	150,000.00	0.00	100,000.00	0.00	50,000.00	33.33%
101	55140	Nursing Home	5.000.00	0.00	5,000.00	0.00	0.00	0.00%
101	55170	Alcohol And Drug Programs	5,000.00	2,250.00	2,250.00	0.00	2,750.00	55.00%
101	55180	Children's Special Services	6.000.00	0.00	6,000.00	0.00	0,00	0.00%
1C1	55390	Appropriation To State	109,233.00	0.00	0.00	0.00	109,233.00	100.00%
101	55520	Aid To Dependent Children	3,250.00	3,250.00	3,250.00	0.00	0.00	0.00%
101	55530	Chila Support	0.00	0.00	0.00	0.00	0.00	0.00%
101	55590	Other Local Welfare Services	40,000.00	0.00	12,670.00	0.00	27,330.00	68.33%
101	55710	Sanitation Management	0.00	0.00	0.00	0.00	0.00	0.00%
101	55900	Other Public Health And Welfare	0.00	0.00	0.00	0.00	0,00	0.00%
1 <u>0</u> 1	56100	Adult Activities	11,600.00	0.00	5,800.00	0.00	5,800.00	50.00%
187	56300	Senior Citizens Assistance	6,500.00	0.00	6,500.00	0.00	0.00	0.00%
1 <u>च</u> 1	56500	Libraries	293,500.00	73,375.00	220,125.00	0.00	73,375.00	25.00%
CMatech 219(2020	56700	Parks And Fair Boards	291,909.00	20,488.03	180,567.13	4,782.39	106,559,48	36.50%
1821	56900	Other Social, Cultural And Recreational	509,587.00	849.82	379,836.73	0.00	129,750.27	25.46%
101	57000	Agriculture & Natural Resource	0.00	0.00	0.00	0.00	0.00	0.00%
101	57100	Agricultural Extension Service	165,206,00	304.88	79,417.16	555.47	85.233.37	51.59%
101	57300	Forest Service	1,000.00	0.00	1,000.00	0.00	0.00	0.00%
101	57500	Soil Conservation	50,787.00	5.782.37	32,802.51	0.00	17,984.49	35.41%
101	57800	Storm Water Management	30,960.00	1,985.50	9,972.96	4,820.00	16,167.04	52.22%
101	58110	Tourism	54,700.00	0.00	11,717.00	0.00	42,983.00	78.58%
101	58120	Industrial Development	741,000.00	0.00	50,500.00	0.00	690,500.00	93.18%
101	58210	Public Transportation	0.00	0.00	0,00	0.00	0.00	0.00%
101	58300	Veterans' Services	30.319.00	2,303,31	17.847.10	147.50	12,324.40	40.65%
101	58600	Employee Benefits	686,491.00	6,953.60	647,088.48	0.00	39,402.52	5.74%
101	58900	Miscellaneous	295,404.00	701.65	159,587.53	2,500,00	133 316.47	45.13%
101	73300	Community Services	6,000.00	0.00	5,000.00	0.00	1,000.00	16.67%
101	91110	General Administration Projects	220.731.00	0.00	68,261.67	58,270.03	94,199.30	42.68%
	91120	Administration Of Justice Projects	0.00	0.00	0.00	0.00	0.00	0.00%
101	91130	Public Safety Projects	269,356.00	189,863.76	249,684.76	1,350.00	18,321.24	6.80%
101	91140	Public Health And Welfare Projects	25,224.00	0.00	0.00	25.218.86	5.14	0.02%
	91150	Social, Cultural And Recreation Projects	75,650.00	6,250.00	65,350.00	0.00	10,300.00	13.62%
101	91190	Other General Government Proje	14,087.00	0.00	10,952,06	0.00	3.134.94	22.25%



From:

2019 101 50000 000 00 000 0000 000

## HAMBLEN COUNTY JUNTS & BUDGETS

**GENERAL FUND (101)** 

**EXPENDITURE REPORT** 

REPORT DATE: 02/29/2020

Page: 3

3/2/2020 Date:

Time: 10:33 am

FIGHT. 2015 101 3000 000 000 000	REPORT DA	IL. UZIZIIZUZU				
Thru: 2019 101 99999 999 99 999 9999 999	Revised	Month-to-Date Expenditures	Year-to-Date Expenditures	Encumbrances	Available Funds	Avl Fnds %of Budg
Fnd Account/Description	Budget	40.742.93	40,742.93	0.00	-40,742.93	0.00%
101 99100 Transfers Out -	\$ 21.989.274.99	\$ 1,657,968.06	\$ 12,878,692.14	\$ 572,629.26	\$ 8,537,953.59	38.83%



2019 116 50000 000 00 000 0000 000

Sel:

From:

### HAMBLEN COUNTY OUNTS & BUDGETS

#### SOLID WASTE/SANITATION (116)

EXPENDITURE REPORT

REPORT DATE: 02/29/2020

Page: 1

3/2/2020 Date:

Time: 10:34 am

77011. 2010 100 000 000 0000 0000	REPORT DATE: 022012020							
Thru: 2019 116 99999 999 99 999 9999 999	Revised	Month-to-Date Expenditures	Year-to-Date Expenditures	Encumbrances	Available Funds	Avl Fnds %of Budg		
Fnd Account/Description	Budget	316.867.44	1,563,968.88	86,469.67	992,078.45	37.54%		
116 55710 Sanitation Management	\$ 2,642,517.00	\$ 316,867.44	\$ 1,563,968.88	\$ 86,469.67	\$ 992,078.45	37.54%		

#### HAMBLEN COUNTY JUNTS & BUDGETS

#### HIGHWAY FUND (131)

**EXPENDITURE REPORT** 

REPORT DATE: 02/29/2020

Page: 1

Date: 3/2/2020

Time: 10:35 am

Fnd Ac	count/Description	Revised Budget	Month-to-Date Expenditures	Year-to-Date Expenditures	Encumbrances	Available Funds	Avl Fnds %of Budg
131 610	000 Administration	437,983.00	23,637.84	293,475.14	9,634.20	134,873.66	30.79%
131 620	000 Highway And Bridge Maintenance	1,490,861.00	100,268.93	776,444.75	54,673.68	659,742.57	44.25%
131 63	100 Operation And Maintenance Of Equipment	391,126.00	36,914.39	221,388.77	34,504.76	135,232.47	34.58%
131 660	DOD Employee Benefits	28,725.00	0.00	14,840.00	0.00	13,885.00	48.34%
131 680	000 Capital Outlay	1,074,000.00	175,804.00	909,127.82	71,001.38	93,870.80	8.74%
		\$ 3,422,695.00	\$ 336,625.16	\$ 2,215,276.48	\$ 169,814.02	\$ 1,037,604.50	30.32%

Sel:

Thru:

Year End Acont Obj Gp Sub Loc Pgm

2019 131 99999 999 99 999 9999 999

From: 2019 131 50000 000 00 000 0000 000

and the same														<u> </u>
Bruaty	2020					,		<u> </u>		O	Talai	Тах Мар	George :	Parcel
<b>ĢIMSŘ</b>	Date	Applicant	Туре	Address	Construction	Pemit	<b>\$W</b>	Plumbing	MeGn.	Gun	Total	200 process 11 (A. 2011)		
-0045P	2/3/20	Larry Hunst	plumber (Fiorio Bidg)	1943 Wands Terrece				\$105.00			<b>\$105.00</b>	0171/018		
0-0049	2/3/20	John Talley	deck cover (3)	2804 Lake Front Dr	\$11,500.00	\$212.50					\$212.50	0111	] D .	008 00
0-0050	2/7/20	J Havekins (Hicks)	House 1380 sq ft	466 Berbura Dr	\$130,009.00	\$790,00	\$100.00				\$890,00	54B	E	024,00
-0051M	2/7/20	J Hawkins (Hicks)	mechanical	486 Barbera Or	manya an an ang ang ang ang ang ang ang ang				\$20.00		\$20.00	Q54B	<u>. E</u>	024.00
0-0052P	2/4/20	Redmond-ETN P	plymber (A Burke)	5680 Academy Dr	and the second second		and the second	\$80,00			390.00	DIOP		
20-0053	2/5/20	Zoe Delton	storage bidg 10x18	9867 Westpate Cr	\$4,000,00	\$40,00			; ( <del></del>		\$40,00	054F	D	045.00
20-0054	2/6/20	Gary Edwards	garage det 25x22	ses Dunn St	\$25,000,00	\$139.70	mm				\$139.70	040F	В	015,00
20-0055	2/10/20	Bnan Angele	House 3540 aq ft	6329 Coves Edge Traff	\$650,000.00	\$2,116,45	\$100,00			,	\$2,216,45	006M		060,00
0-0056M	2/10/20	Brien Angele	mechanical	8329 Coves Edge Trail					\$30,00	\$32,50	\$62,50	005M	<u></u>	060.00
20-0057	2/7/20	Patrick Livesey	garage wishop & IV area	4506 Spanger Hale Rd	\$75,000.00	81,045,00	\$100,00			•	\$1,145.00	057		p1034.0
0-0058₽	2/7/20	Patrick Livesay	plumbing	4506 Spencer Hele Rd				\$45.00			\$45,00	057		pt034.0
20-0059	2/10/20	Ronald Metcell	porch cover	2225 Kingswood Dr	\$500.00	\$30,00					\$30.00	043H		008,00
	2/11/20		sign/deck	7164 E Andrew Johnson hyw	\$2,400.00	\$44,00					844.00	019		955.00
20-0080		Michael Lacey	***************************************	983 Windheven Cl	\$26,300,00	\$84.50	,			•	\$84,50	026N	Q	078.CC
20-0061	2/12/20	Creative Contract	carport attach 13x26		\$88,000.00	\$350.00	#				\$350.00	018		005.10
20-0062	2/11/20	Wesley Coburn	DWMH	2165 Musick Rd	\$900.00	\$25,00	**************************************			.5	\$25.00	012	<b>Jan</b>	038,0
20-0063	2/12/20	Down Swatzell	carport det	1537 Three Springs Rd	2500.00			\$105,00	AL -1		\$105,00	046		pt023.
20-0064P	2/13/20	Doyle Whitmill	plumbing (Whitelew)	7649 Lebenon Church Rd	****	40.00	w 15 5 10 10 10 10 10 10 10 10 10 10 10 10 10	. 4190,00		oge and an over the residence	\$0.00	038		035.0
20-0065	2/13/20	Miles Lawhorn Jr	egriculture bern 36x72	5363 Union Grove Rd	\$20,000.00	\$0.00		. Z- 20.40/00-000		:	\$100,00	042		082.0
20-0066	2/14/20	Gen Dynamics	tower upgrades	508 E Croxdele Rd	\$49,500.00	\$100,00	+			÷	\$100,00	0491	A	004,0
20-0067	2/17/20	Michael Carr	SWH	2764 Sulphur Springs Rd	\$41,000.00	\$100,00					7	028	7.3	041,0
20-0068	2/18/20	Төпу Вей	petio into room/carport	2142 Courtney Rd	\$3,600,00	\$97.00	2			.i	\$97.00	017	4	054.0
20-0069P	2/19/20	Robt Long	plumbing (Long)	4051 Brights Pike		-		<b>\$</b> 30,00	60 1. 111		\$30,00	According to the second		073.0
20-0070	2/19/20	Sandra Jamigan	carport 20x30	3113 Springvale Rd	\$5,000,00	\$25.00			; manner		<b>\$25,00</b>	043		
20-0071P	2/21/20	Scott Bebinski	piumbine (News) homes)	2771 Arrow Drive		design of grown company and		\$100,00	a commence and the commence of		\$100.00	009C	· •	005.0
20-0072	2/21/20	Brien Long	storage bidg attached	5932 Fall Creek Dock Rd	\$1,000.00	\$60.00				***************************************	\$60,00	011	*	047.0
20-0073	2/24/20	Karen Smith	cerport	1988 Grove Dale Dr	\$1,700.00	\$25.00	ger.harana 100 , 00 mar 141		1	capari, commen	\$25.00	032	***	122.0
20-0074	2/24/20	R Hai McMahan	bern/w carport(ag exempt)	1500 Little Min Rd	\$25,000.00	\$0.00		· · · · · · · · · · · · · · · · · · ·		<del>.</del>	\$0.00	027	. i	029.0
20-9075	2/27/20	David Hunsucker	addition & remodel	1960 Wilderness Dr		\$471.00			·	<u>.</u>	\$471,00	048K	Δ	018.0
20-0076M	2/27/20		mechanical	1960 Wilderness Dr					\$20.00		\$20.00	046K	<u>.</u>	016.0
20-0077P	2/27/20		pkembleg	1960 Wildemess Dr				\$50.00			\$50,00	04BK	A.	018,0
20-0078	2/28/20		paython 30x50	4480 Old Kentcky rd	\$26,260,00	\$375.00	and a column property to the column property			<u> </u>	\$375.00	<u>D18</u>		090,
- 49-4010				and the second s						1	\$0.00			
	Total			Total	و معرف ال	10.120.15	1380.0	هسر ا	570.50		7674			
Paritie			Pědžová i											
heigemerk A	2 (19 i )			and the second s	···· <del>·</del>		!						e justini	
					Total No.	Amount		Total	1			877-07		an 971
			w		TOLET NO.			· · · · · · · · · · · · · · · · · · ·	<b>†</b>			ACT NO	• •	
				Copies and Miscellaneous		\$7.00		\$0.00	Gmad					
				Re-Zoning Request	to be being a second for his	\$76.00		\$0,00			ET AGT.M	.		y 11
			7	Variance Request		\$50.00		\$50.00	1		el and a			
			1	Plat Approval		\$150.00	1.1	\$450.00	BD32200000000000000000000000000000000000		a disember di	ii.		. *** *** ***
		3 lots or	more	Land Disturbance/Developmen	\$ <u></u>	\$100,00		\$0.00	MIN	2012 CA SECTION SECTIO			٠	
				Use on Review		\$50.00	<del> </del>	\$186.00		erina eki	and Kausara	M		
	•			Refunds	<u> </u>			\$0.00	-[##	großigien.	ran i			
	•		I	Total Collected			100	\$600.00	Total	P. Maridian	244,020.2	K**:		

## LAW OFFICES CAPPS, CANTWELL, CAPPS & BYRD

P.O. Box 1897 1004 WEST FIRST NORTH STREET MORRISTOWN, TENNESSEE 37816-1897

PAUL R. CAPPS (1922-2003)

CHRISTOPHER P. CAPPS DAVID S. BYRD

ELIANA LEAL, ASSOCIATE

TELEPHONE: (423) 586-3083 FACSIMILE: (423) 586-0513 WEBSITE: cappsbyrdlaw.com E-MAIL: info@cccblaw.com

February 28, 2020

Mr. Bill Brittain, County Mayor Hamblen County Courthouse 511 West Second North Street Morristown, TN 37814

RE: INVOICES FOR LEGAL SERVICES RENDERED ON BEHALF OF HAMBLEN COUNTY, TENNESSEE - FEBRUARY, 2020

Dear Bill:

Please find enclosed four (4) invoices representing legal services rendered on behalf of Hamblen County, Tennessee during the month of February, 2020.

As usual, one invoice covers our General/Miscellaneous File and three (3) invoices cover separate county departments.

Please review these invoices, and if you have any questions, please do not hesitate to contact me.

With best regards, I remain,

Christopher T. Cappstale

Very truly yours,

Christopher P. Capps

CPC/alg

Enclosures

HTTPS://CCCBLAW-SHAFEROINT/COMMITTEN LAWFILLS STARED DOCK MENTS HAMBLEN COUNTY LEFTERS 2020/BRITTAIN.BILLEINVOICTF-02-29/DOCK

## Law Office of Capps, Cantwell, Capps, & Byrd

P.O. Box 1897 Morristown, TN 37816-1897

#### **INVOICE**

Invoice # 568 Date: 03/05/2020 Due On: 04/04/2020

Hamblen County Government Hamblen County Courthouse 511 West Second North Street Morristown, TN 37814

#### 00027-Hamblen County Government

#### **General Account**

Type	Date	Description	uantity	Rate	Total
Service	02/03/2020	Phone conferences with Dwaine Evans and Bill Brittain; e-mails from and to Jeff Thompson, Bill Brittain, Dwaine Evans and Jessica Myers re: pending litigation	0.70	\$150.00	\$105.00
Service	02/04/2020	E-mail from Sharon Kim; phone conferences with Bill Brittain and Dwaine Evans; phone call to T. Orlandi	0.55	\$150.00	\$82.50
Service	02/05/2020	E-mails from and to Teresa West re: public record request; e-mails from and to Wayne Mize re: records request; e-mails to and from Bill Brittain re: JC project; worked on letter to S. Kim; phone conference with Bill Brittain	1,25	\$150.00	\$187.50
Service	02/06/2020	E-mails from Teresa West re: public record request; e-mails from Wayne Mize re: records request; e-mail from Trish Bowman re: 2/10 meeting; e-mails to and from Bill Brittain re: JC project	0.30	\$150.00	\$45.00
Service	02/07/2020	Phone conference with Paul LeBel - language for purchase contract and e-mail; e-mail from Jeff Thompson re: pending litigation; letter to Sharon Kim and e-mail; e-mail from Jeannine Alexander re: open records	0.70	\$150.00	\$105.00
Service	02/10/2020	Phone conference with and e-mails from Teresa West re: open records request; e-mail to Lee Pope re: open records; committee meeting	1.90	\$150.00	\$285.00
Service	02/11/2020	E-mails from and to Lee Pope re: records request; call to Teresa West	0.15	\$150.00	\$22.50

Service	02/27/2020	- W. Anthur Knight: poll to P. Mooro	0.30	\$150.00	\$45.00
Service	02/26/2020	E-mails from and to Arthur Knight, Jeff Thompson and Bill Brittain re: pending litigation, e-mails to and from Debbie Hammond re: disability protection letter; e-mails to and from Bill Brittain re: Hale house; phone conferences with Teresa West and Arthur Knight	0.60	\$150.00	\$90.00
Expense	02/25/2020	Mileage: Mileage in dealing with getting papers signed	20.00	\$0.58	\$11.60
Service	02/25/2020	Phone conferences with Arthur Knight and Teresa West; e-mails from and to Arthur Knight, Bill Brittain and Debra Robinson re: pending litigation; e-mails from and to Daniel Ellis re: disability monitoring, forward to Bill Brittain; dealing with getting papers suited for suit	4.10	\$150.00	\$615.00
Service	02/24/2020	Trip to Clerks; phone conference with Arthur Knight; phone conferences with D. Collins, Arthur Knight, Teresa West and Seth Wayne; research electronic monitoring; e-mails from Arthur Knight, Tara Mikkilineni, Paul Mangrum and Jeff Thompson re: pending litigation	3.50	\$150.00	<b>\$</b> 525.00
Service	02/21/2020	E-mails from and to Arthur Knight and Teresa West re: pending litigation; meeting with Arthur Knight; conference with Teresa West; phone conferences with Seth Wayne and Arthur Knight	1.69	\$150.00	\$253.50
Service	02/20/2020	E-mails to and from Arthur Knight and Seth Wayne re: pending litigation; e-mail from Trish Bowman re: rules for commission meetings; phone conferences with Seth Wayne, Teresa West, Bill Brittain and Arthur Knight; file and serve Petition on Linda Noe	1.85	\$150.00	\$277.50
Service	02/19/2020	E-mails from and to Arthur Knight and Bill Brittain re: pending litigation; conference with Bill Brittain; research; call to CTAS	1.00	\$150.00	\$150.00
Service	02/18/2020	E-mails to and from Debra Robinson, Bill Brittain and Seth Wayne re: pending litigation; phone conference with Bob Moore re: litigation; conference with Teresa West	1.30	\$150.00	\$195,00
Service	02/17/2020	E-mail from and to Teresa West, Debra Robinson and Seth Wayne re: pending litigation; e-mail from Trish Bowman re: 2/20 commission meeting; conference with Teresa West and D. Collins; phone conference with Teresa West	0.95	\$150.00	\$142.50
Service		Phone conference with T. Hale; e-mails from and to Jessica Myers, Bill Brittain and Wendy Williams re: pending litigation	0.65	<b>\$</b> 150.00	\$97.50

#### **Detailed Statement of Account**

#### **Current Invoice**

Invoice Number	Due On	Amount Due	Payments Received	Balance Due
568	04/04/2020	\$3,250.10	\$0.00	\$3,250.10
		en e	Outstanding Balance	\$3,250.10
			Amount in Trust	\$0.00
			Total Amount Outstanding	\$3,250.10

Please make all amounts payable to: Law Office of Capps, Cantwell, Capps, & Byrd Please pay within 30 days.

## Law Office of Capps, Cantwell, Capps, & Byrd

P.O. Box 1897 Morristown, TN 37816-1897

#### **INVOICE**

Invoice # 565 Date: 03/05/2020 Due On: 04/04/2020

Hamblen County Government Hamblen County Courthouse 511 West Second North Street Morristown, TN 37814

#### 00068-Hamblen County Planning Department

#### **Planning**

Туре	Date	Description of the second of t	Quantity	Rate	Total
Service	02/18/2020	E-mails from and to Tommy McKinney	0.10	\$150.00	\$15.00
Service	02/24/2020	E-mail from Tommy McKinney	0.05	\$150,00	\$7.50
Service	02/25/2020	E-mails from and to Tommy McKinney	0.15	\$150.00	\$22.50
		THE RESERVE THE PROPERTY OF TH		otal	\$45.00

#### **Detailed Statement of Account**

#### **Current Invoice**

Invoice Number	Due On	Amount Due	Payments Received	Balance Due
565	04/04/2020	\$45.00	\$0.00	\$45.00
			Outstanding Balance	\$45.00
			Amount in Trust	\$0.00
			Total Amount Outstanding	\$45.00

Please make all amounts payable to: Law Office of Capps, Cantwell, Capps, & Byrd

Please pay within 30 days.

## Law Office of Capps, Cantwell, Capps, & Byrd

P.O. Box 1897 Morristown, TN 37816-1897

#### INVOICE

Invoice # 566 Date: 03/05/2020 Due On: 04/04/2020

Hamblen County Road Department 511 West Second North Street Morristown, TN 37814

#### 00055-Hamblen County Road Department

#### **Road Department**

Туре	Date	Description	Quantity	Rate	Total
Service	02/20/2020	Phone conference with Barry Poole re: Atmos	0.25	\$150.00	\$37.50
Service	02/28/2020		0.20	\$150.00	\$30.00
,			т	otal	\$67.50

#### **Detailed Statement of Account**

#### **Current Invoice**

Invoice Number	Due On	Amount Due	Payments Received	Balance Due
566	04/04/2020	\$67.50	\$0.00	\$67.50
			Outstanding Balance	\$67.50
			Amount in Trust	\$0.00
			Total Amount Outstanding	\$67,50

Please make all amounts payable to: Law Office of Capps, Cantwell, Capps, & Byrd

Please pay within 30 days.

#### Law Office of Capps, Cantwell, Capps, & Byrd

P.O. Box 1897 Morristown, TN 37816-1897

#### INVOICE

Invoice # 567 Date: 03/05/2020 Due On: 04/04/2020

Hamblen County Sheriff's Department 511 West Second North Street Morristown, TN 37814

#### 00043-Hamblen County Sheriff's Department

#### **Sheriff's Department**

Туре	Date	Description	Quantity	Rate	Total
Service	02/28/2020	Conference with J. Perales; research; call to Massa re: levy on mobile home	0.45	\$150.00	\$67.50
			To	otal	\$67.50

#### **Detailed Statement of Account**

#### **Current Invoice**

Invoice Number	Due On	Amount Due	Payments Received	Balance Due
567	04/04/2020	\$67.50	\$0.00	\$67.50
			Outstanding Balance	\$67.50
			Amount in Trust	\$0.00
			Total Amount Outstanding	\$67.50

Please make all amounts payable to: Law Office of Capps, Cantwell, Capps, & Byrd

Please pay within 30 days.

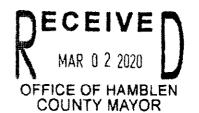
#### MONTHLY REPORT Hamblen County Coroner

P.O. Box 1479

Morristown, Tennessee 37816-1479 Phones (423) Home 581-6229 Fax 289-1262 Cell 312-6322

March 2, 2020

Hamblen County Commission C/O Mr. Bill Brittian, County Mayor Hamblen County Court House Morristown, Tennessee 37814



#### Dear Commissioners:

The following Coroner calls were investigated by me during the month February 01- along with being on call 24/7/365, recording/maintaining statistics, prepare reports, training, assisting, directing and reviewing each call, and the work of all Deputy Coroners and, serving as liaison between Medical Examiner and Pathologist; collecting, preparing and shipping toxicology specimens and reviewing/approving all cremation requests.

NAME, AGE, HOME ADDRESS \*1 CALL# CASE# DATE

- 1. 20056 02-01-20 Mrs. Novelle Haager, 90, 2150 Mollins Road
- 2. 20060 02-02-20 Mrs. Doris Mullins, 84, 300 Victor Lane
- Arnetta McDaniel, 99, 911 Overlook Drive 3. 20062 02-04-20 Mrs.
- 4. 20064 02-05-20 Mr, Allen Carr 47, White Pine, TN
- Martha Turner, 91, 4418 Copeland Circle 5. 20065 02-06-20 Mrs.
- 6. 20066 02-07-20 Mr.
- Dennis Long, 75,405 Valley View Drive Faye Short, 91, 832 Sulpher Springs Road 7. 20067 02-07-20 Mrs.
- Edgar Greer, 88, 2317 Ozark Drive 8. 20069 02-08-20 Mr.
- 9. 20072 02-09-20 Mr. Donald Bockert, 84, 2554 Lanter Drive
- Orangie Kelley, 95, 5201 Old Ky Rd '2. 20073 02-10-20 Mrs,
- **m**3. 20075 02-12-20 Ms. Kathy Booher, 64, 474 Lockmeir cC Anna
- Mark Rader 63, 770 South Liberty Hill Road 14. 20076 02-12-20 Mr.
- 15. 20077 02-13-20 Mr. Herbert High, 45, 226 Bluegrass Drive
- Ruth Siegel, 91, 428 Derby Shire Court 17. 20080 02-16-20 Mrs.
- Clarence Foister, 77, Jefferson Coty 19. 20081 02-16-20 Mr.
- 20. 20082 02-17-20 Mr.
- Cabel Jones, Jr. 92, 525 Oak Street Lola Dalton, 103, 2744 Calvin Road 20088 02-20-20 Mrs. 21
- 22. 20089 02-21-20 Mrs. Fannie King, 8, 7326 Sugarwood Road
- 23. 20090 02-21-20 Mr. Harold Holt, 86, 2315 Kingswood Drive

If I may ever provide any additional information or assistance, please feel free to contact me at any time on my cell phone 423-301-6322.

Eddie R. Davis

Hamblen County Coroner

CC: Hamblen County Medical Examiner

- \* Indicates Autopsy Performed
- \*1 All home addresses are Hamblen County unless otherwise stated. C, 93r
- & Toxicology Samples Collected by Coroner's Office and sent to: AXIS Forensic Toxicology (Formerly AIT Laboratories), Indianapolis,

#### MONTHLY REPORT

#### Hamblen County Deputy Coroner Post Office Box 577

Russellville, Tennessee 37860-0577

Phone: 423-585-7117

March 2, 2020

Hamblen County Commission C/O Mr. Bill Brittain, County Mayor Hamblen County Court House Morristown, Tennessee 37814

#### Dear Commissioners:

The following Coroner calls were answered by me during the month of January.

CALL#	CASE#	DATE NA	ME, AGE, HOME ADDRESS *1
1.	20057	02-01-20 Mr	. Donald White, 84, 2217 Le conte Drive
2.	20058	02-01-20 Mi	ss. Joan Leclair 89, 2525 1420 Three Springs Road
3.	20068	02-07-20 Mr	s. Jodi Longberry, 56, 1026 McFarland Street
4.	20071	02-09-20 Mr	. Charles Anderson, 54, 715 Lincoln Avenue
<b>5</b> .	20079	02-16-20 Mr	. Robert Southerland, 65, 3544 Holt's Church Road
6.	20086	02-19-20 Mi	ss. Debra Collins, 63, 2219 Spout Springs Road 2-31-20
7.	20091	02-22-20 Mz	. Robinette Webb, 72, 1026 McFarland Street
8.	20092	02-28-20 Mr	. Charles Purkey, 60, 5971 Old White Pine Road
9.	20093	02-28-20 Mr	. James Purkey, 73, 6341 Hunter Road
10.	20095	02-28-20 Mr	. Dewey Horner, 75, Jefferson City, TN

I certify that I attended to the cases listed above. I request the allocated fees of \$40.00 per cal

Sincerely,

10 Calls X \$40. = \$400.00

SIGNATURE ON FILE J.R. Thompson, Jr. Deputy Coroner

erd/jrt

- CC: Hamblen County Medical Examiner
  - \* Indicates Autopsy Preformed
  - \*1 All home addresses are Hamblen County unless otherwise stated.
  - Toxicology Samples Gathered and Sent to AXIS Forensic Toxicology (Formerly AIT Laboratories), Indianapolis, IN -

#### MONTHLY REPORT

#### Hamblen County Deputy Coroner 1925 Deer Ridge Drive Morristown, Tennessee 37813

Phone: 423-586-2524

March 2, 2020

Hamblen County Commission

C/O Mr. Bill Brittain, County Mayor

Hamblen County Court House Morristown, Tennessee 37814

Dear Commissioners:

The following Coroner calls were answered by me during the month of January.

CALL# CASE#F DATE NAME, AGE, HOME ADDRESS \*1

- 1. 20061 02-02-20 Mr. John Britt, 49, 3220 Three Springs Road
- 2. \*20070 02-08-20 Mr. Nathaniel Blank, 23, 308 West Louise Avenue
- 3. 20083 02-17-20 Mrs. Mary Campbell, 71, 1083 Lakeshore Road
- 4. 20084 02-17-20 Miss. Kathy Collins, 61, 816 Choctaw Street

I certify that I attended to the cases listed above. I request the allocated fees of \$40.00 per call:

4 Calls X \$40. = \$160.00

Sincerely,

#### SIGNATURE ON FILE

Todd Giles Deputy Coroner

erd/tg

CC: Hamblen County Medical Examiner

- \* Indicates Autopsy Preformed
- \*1 All home addresses are Hamblen County unless otherwise stated.
- # Toxicology Samples Sent to AXIS Forensic Toxicology (Formerly AIT Laboratories), Indianapolis, IN

#### MONTHLY REPORT Hamblen County Deputy Coroner 7763 Melanie Circle

Talbott, Tennessee 37877 Phone: 423-586-6310

March 2, 2020

Hamblen County Commission C/O Mr. Bill Brittain, County Mayor Hamblen County Court House Morristown, Tennessee 37814

Dear Commissioners:

The following Coroner calls were answered by me during the month of February.

NAME, AGE, HOME ADDRESS \*1 CALL# CASE# DATE

- Robert Fogell, 75, 1835 Jay Bird Road 1. 20074 02-10-20 Mr.
- Bonnie Gilliam, 87, Kyles Ford, TN 2. 20078 02-14-20 Mrs.
- Betty Leonard, 81, 280 Brady Drive 3. 20096 02-29-20 Mrs.

I certify that I attended to the cases listed above. I request the allocated fees of \$40.00 per call:

3 Calls X \$40. = \$120.00

Sincerely,

SIGNATURE ON FILE 'immy Peoples meputy Coroner

erd/jp

CC: Hamblen County Medical Examiner

- Indicates Autopsy Preformed
- \*1 All home addresses are Hamblen County unless otherwise stated.
- Toxicology Samples Sent to AXIS Forensic Toxicology (Formerly AIT Laboratories), Indianapolis, IN

#### MONTHLY REPORT

## Hamblen County Deputy Coroner 437 Britton Drive

Talbott, Tennessee 37877 Phone: 423-312-7510

March 2, 2020

Hamblen County Commission C/O Mr. Bill Brittain, County Mayor Hamblen County Court House Morristown, Tennessee 37814

#### Dear Commissioners:

The following Coroner calls were answered by me during the month of January.

CALL# CASE# DATE NAME, AGE, HOME ADDRESS *1						
1. 20085 02-18-20	Mr. George Baldwin, 73, 3546 Brights Pike					
2. 20087 02-20-20	Mr. Gary Kirby, 71, 2057 Reese Street					
3. 20094 02-20-20	Mr. Jeffrey Slater, 58, 1748 Butterfly Court					

I certify that I attended to the cases listed above. I request the allocated fees of \$40.00 per call:

3 Calls X \$40. = \$120.00

Sincerely,

#### IGNATURE ON FILE

Jeffery Holt Deputy Coroner

erd/jh

- CC: Hamblen County Medical Examiner
  - \* Indicates Autopsy Preformed
- \*1 All home addresses are Hamblen County unless otherwise stated.
- & Toxicology Samples Sent to AXIS Forensic Toxicology (Formerly AIT Laboratories), Indianapolis, IN

#### MONTHLY AUTOPSIES PENDING REPORT Hamblen County Coroner

P.O. Box 1479

Morristown, Tennessee 37816-1479

Phone (423): Office/Home; 581-6229 Fax; 289-1262 Cell; 312-6322

Email: coroner@musfiber.com

March 2, 2020

In an effort to keep all files current, the following Hamblen County Coroner/Medical Examiner's cases have not been closed pending receipt of the final autopsy or toxicology report.

**AUTOPSY** 

# CASE# DATE ORDERED NAME, AGE

Nathaniel Blank, 23 1. \*20070 02-08-20 Mr.

TOXICOLOGY

# CASE# DATE ORDERED NAME, AGE

1.

If I may provide any additional information or assistance please feel free to contact me at any time.

Sincerely,

Eddie R. Davis

Hamblen County Coroner

Hamblen County Mayor & County Commission

Hamblen County Medical Examiner

Hamblen County Sheriff's Department

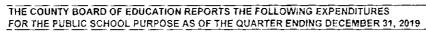
Morristown Police Department

East Tennessee Regional Forensic Center

# HAMBLEN COUNTY DEPARTMENT OF EDUCATION QUARTERLY EXPENDITURE REPORT Dr. Jeff Perry, Director

SECOND QUARTER 2019-2020





GENERAL PURPOSE	BUDGET	SPENT	REMAINING	PERCENT REMAINING
REGULAR INSTRUCTION	\$45,402,471.50	\$ 19,605,868.36	\$25,796,603.14	56.82%
SPECIAL EDUCATION	7,143,306.00	2,954,101.25	4,189,204.75	58.65%
VOCATIONAL EDUCATION	3,657,048.00	1,554,440.74	2,102,607.26	57.49%
STUDENT BODY	219,302.00	128,788.49	90,513.51	41.27%
ATTENDANCE	4,000.00	2,372.41	1,627.59	40.69%
HEALTH SERVICES	830,698.00	362,235.47	468,462.53	56.39%
OTHER STUDENT SUPPORT	1,724,133.00	710,108.25	1,014,024.75	58.81%
INSTRUCTIONAL ADMINISTRATION	2,711,315.00	1,046,466.46	1,664,848.54	61.40%
SPECIAL EDUCATION ADMINISTRATION	1.095,183.00	411,847.78	683,335.22	62.39%
VOCATIONAL EDUCATION ADMINISTRATION	252,908.00	119,915.99	132,992.01	52.59%
TECHNOLOGY	1,719,903.67	952,163.64	767,740.03	44.64%
BOARD OF EDUCATION	1,298,034.00	800,890.95	497,143.05	38.30%
OFFICE OF THE DIRECTOR	707,370.00	318,956.16	388,413.84	54.91%
OFFICE OF THE PRINCIPAL	5,153,481.00	2,219,707.78	2,933,773.22	56.93%
FISCAL SERVICES	574,488.00	274,755.07	299,732.93	52.17%
OPERATION OF PLANT	6,555,469.00	2,931,769.93	3,623,699.07	55.28%
MAINTENANCE OF PLANT	1,627,966.00	873,888.31	754,077.69	46.32%
TRANSPORTATION	3,869,067.00	1,895,409.45	1,973,657.55	51.01%
EXTENDED SCHOOL PROGRAM/FAM. RESOURCE	411,354.30	173,553.33	237,800.97	57.81%
EARLY CHILDHOOD EDUCATION	1,119,620.00	446,899.26	672,720.74	60.08%
REGULAR CAPITAL OUTLAY	4,521,171.37	858,582.91	3,662,588.46	81.01%
EDUCATION DEBT SERVICE	500,000.00	500,000.00	-	0.00%
TRANSFERS	28,244.00	<del></del>	28,244.00	100.00%
TOTALS	\$91,126,532.84	\$ 39,142,721,99	\$51,983,810 85	57.05%

THE COUNTY BOARD OF EDUCATION REPORTS THE FOLLOWING EXPENDITURES
FOR THE PUBLIC SCHOOL PURPOSE AS OF THE QUARTER ENDING DECEMBER 31, 2019

FEDERAL PROGRAMS - CONSOLIDATED ADMIN.	BUDGET	SPENT	REMAINING	PERCENT REMAINING
REGULAR INSTRUCTION	\$ 189,034.00	\$ 97,876.36	\$ 91,157.64	48.22%
TOTALS	\$ 189,034.00	\$ 97,876.36	\$ 91,157.64_	48.22%
		2.39	ing secondary	
	<u> </u>	574 (55 <u>6</u> ) / 65 / 700 <u>115</u> 115 (115 115 115 115 115 115 115 115 11	A de Caración de C	PERCENT
FEDERAL PROCESSING TITLE!	BUDGET	SPENT	REMAINING	REMAINING
FEDERAL PROGRAMS - TITLE I REGULAR INSTRUCTION	\$ 2,108,531.42	\$ 1,012,494.92	\$ 1,096,036.50	51.98%
OTHER STUDENT SUPPORT	41,851.31	16,949.69	24,901.62	59,50%
<b>5</b> 171 <b>-</b> 27 2 3	714,109.00	135,047.23	579,061.77	81.09%
REGULAR INSTRUCTION TRANSPORTATION	10,000.00	1,317.57	8,682.43	86.82%
	50,471.00	<del></del> _	50,471.00	0.00%
TRANSFERS TOTALS	\$ 2,924,962.73	\$ 1,165,809.41	\$ 1,759,153.32	60.149
		ODENT.	DEMAINING	PERCENT
	BUDGET	SPENT	REMAINING	
FEDERAL PROGRAMS - TITLE IIA	BUDGET \$ 76,638.00	\$PENT \$ 30,329.61	REMAINING \$ 46,308.39	REMAINING
FEDERAL PROGRAMS - TITLE IIA REGULAR INSTRUCTION		<u> </u>		REMAINING
FEDERAL PROGRAMS - TITLE IIA REGULAR INSTRUCTION REGULAR INSTRUCTION	\$ 76,638.00	\$ 30,329.61	\$ 46,308.39	REMAINING 60.42' 70.83'
FEDERAL PROGRAMS - TITLE IIA REGULAR INSTRUCTION	\$ 76,638.00 529,572.17	\$ 30,329.61	\$ 46,308.39 375,118.54	60.42 <sup>4</sup> 70.83 <sup>4</sup>
FEDERAL PROGRAMS - TITLE IIA  REGULAR INSTRUCTION  REGULAR INSTRUCTION  TRANSFERS	\$ 76,638.00 529,572.17 10,646.00	\$ 30,329.61 15 <b>4,</b> 453.63	\$ 46,308.39 375,118.54 10,646.00	60.429 70.839 100.009
FEDERAL PROGRAMS - TITLE IIA  REGULAR INSTRUCTION  REGULAR INSTRUCTION  TRANSFERS	\$ 76,638.00 529,572.17 10,646.00	\$ 30,329.61 15 <b>4,</b> 453.63	\$ 46,308.39 375,118.54 10,646.00	60.429 70.839 100.009
FEDERAL PROGRAMS - TITLE IIA  REGULAR INSTRUCTION  REGULAR INSTRUCTION  TRANSFERS	\$ 76,638.00 529,572.17 10,646.00	\$ 30,329.61 15 <b>4,</b> 453.63	\$ 46,308.39 375,118.54 10,646.00	60.429 70.839 100.009 70.049
FEDERAL PROGRAMS - TITLE IIA  REGULAR INSTRUCTION  REGULAR INSTRUCTION  TRANSFERS  TOTALS	\$ 76,638.00 529,572.17 10,646.00 \$ 616,856.17	\$ 30,329.61 154,453.63 \$ 184,783.24 SPENT	\$ 46,308.39 375,118.54 10,646.00 \$ 432,072.93 REMAINING	60.429 70.839 100.009 70.049 PERCENT
FEDERAL PROGRAMS - TITLE IIA  REGULAR INSTRUCTION  REGULAR INSTRUCTION  TRANSFERS  TOTALS	\$ 76,638.00 529,572.17 10,646.00 \$ 616,856.17 BUDGET	\$ 30,329.61 154,453.63 \$ 184,783.24 SPENT \$ 50,809.04	\$ 46,308.39 375,118.54 10,646.00 \$ 432,072.93 REMAINING	70.839 100.009 70.044 PERCENT REMAINING
FEDERAL PROGRAMS - TITLE IIA  REGULAR INSTRUCTION  REGULAR INSTRUCTION  TRANSFERS  TOTALS  FEDERAL PROGRAMS - TITLE III	\$ 76,638.00 529,572.17 10,646.00 \$ 616,856.17	\$ 30,329.61 154,453.63 \$ 184,783.24 SPENT	\$ 46,308.39 375,118.54 10,646.00 \$ 432,072.93 REMAINING	60.425 70.835 100.005 70.045 PERCENT REMAINING 58.75 60.64
FEDERAL PROGRAMS - TITLE IIA  REGULAR INSTRUCTION  REGULAR INSTRUCTION  TRANSFERS  TOTALS  FEDERAL PROGRAMS - TITLE III  REGULAR INSTRUCTION	\$ 76,638.00 529,572.17 10,646.00 \$ 616,856.17 BUDGET  \$ 123,166.61 27,201.95	\$ 30,329.61 154,453.63 \$ 184,783.24 SPENT \$ 50,809.04	\$ 46,308.39 375,118.54 10,646.00 \$ 432,072.93 REMAINING \$ 72,357.57 16,495.74	PERCENT REMAINING 58.75 60.64
FEDERAL PROGRAMS - TITLE IIA  REGULAR INSTRUCTION REGULAR INSTRUCTION TRANSFERS TOTALS  FEDERAL PROGRAMS - TITLE III  REGULAR INSTRUCTION OTHER STUDENT SUPPORT	\$ 76,638.00 529,572.17 10,646.00 \$ 616,856.17 BUDGET	\$ 30,329.61 154,453.63 \$ 184,783.24 SPENT \$ 50,809.04	\$ 46,308.39 375,118.54 10,646.00 \$ 432,072.93 REMAINING	60.429 70.839 100.009 70.049 PERCENT

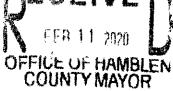
## THE COUNTY BOARD OF EDUCATION REPORTS THE FOLLOWING EXPENDITURES FOR THE PUBLIC SCHOOL PURPOSE AS OF THE QUARTER ENDING DECEMBER 31, 2019

							PERCENT
FEDERAL PROGRAMS - TITLE IV		BUDGET		SPENT	R	EMAINING	REMAINING
REGULAR INSTRUCTION	s	45,420.36	s	32, <b>52</b> 8, <b>52</b>		12,891,84	28.38%
HEALTH SERVICES	·	101,028.17	•	26,618.95		74,409.22	73.65%
OTHER STUDENT SUPPORT		2,500.00		1,936.18		563.82	22.55%
REGULAR INSTRUCTION		1,500.00		-		1,500.00	100,00%
TRANSFERS		2,239.61		_		2,239.61	100.00%
TOTALS	\$	152,688.14	<u>s</u>	61,083.65	\$	91,604.49	59.99%
					W-754 :		
- 전한 경영 (J.A. ) 역 - 단하 (최 ) 본 (본 ) 문에 보여 (육) (육) (독) (독) (국 ) (본	A LIFE		filt swe	가용자 (중요) 49가 경 -	N 4447	. Avery in Lightly (1994)	PERCENT
FEDERAL PROGRAMS - TITLE X HOMELESS ED.		BUDGET		SPENT	D.	EMAINING	REMAINING
PEDERAL PROGRAMS - TITLE X HOMELESS ED.		Ворег		- St Citt		LIMMIN	KEMANING
REGULAR INSTRUCTION	\$	69,382,57	\$	23,125.47		46,257.10	66.67%
TRANSPORTATION		712.39		712.39			0.00%
TOTALS	\$	70,094.96	\$_	23,837,86	\$	46,257,10	65.99%
				and the same	1-5-1575 Mr 1676		
		OLE REALES	建. 多学				PERCENT
FEDERAL PROGRAMS - CARL PERKINS		BUDGET		SPENT	R	EMAINING	REMAINING
Table to the second sec							
VOCATIONAL EDUCATION	\$	146,341.72	\$	68,641.84	\$	77,699.88	53.09%
OTHER STUDENT SUPPORT		34,719.93		18,986.25		15,733.68	45.32%
VOCATIONAL EDUCATION		12,000.00		3,662.03		8,337.97	69.48%
TRANSFERS	_	1,050.62				1,050,62	100.00%
TOTALS	<u>\$</u>	194,112.27	\$	91,290.12	\$	102,822,15	=52.97%
					· · · · · · · · · · · · · · · · · · ·		
n de la Alexander de la Companya de La companya de la Companya de						i eri de ri.	PERCENT
FEDERAL PROGRAMS - CARL PERKINS RESERVE		BUDGET		SPENT	R	EMAINING	REMAINING
VOCATIONAL EDUCATION		12,000.00		_		12,000.00	100.00%
TOTALS	\$	12,000.00	 \$	<del> </del>		12,000.00	100.00%
	_	·	====		=	<del></del>	<del></del>

## THE COUNTY BOARD OF EDUCATION REPORTS THE FOLLOWING EXPENDITURES FOR THE PUBLIC SCHOOL PURPOSE AS OF THE QUARTER ENDING DECEMBER 31, 2019

FEDERAL PROGRAMS - IDEA	BUDGET	SPENT	REMAINING	PERCENT REMAINING
SPECIAL EDUCATION	\$ 2,483,969.10	\$ 973,199.66	\$ 1,510,769.44	60.82%
SPECIAL EDUCATION	\$ 8,100.00	_\$ <u>-</u>	\$ 8,100.00	100.00%
TOTALS	\$ 2,492,069.10	\$ 973,199.66	\$ 1,518,869.44	60.95%
				PERCENT
FEDERAL PROGRAMS - IDEA SUPPLEMENTAL	BUDGET	SPENT	REMAINING	REMAINING
SPECIAL EDUCATION	\$ 13,719.97	\$	\$ 13,719.97	0.00%
IOTALS	<u>\$ 13,719.97</u>	<u> </u>	\$ 13,719.97	0.00%
1. West with our community with with their with the		en eren eren eren er	ora ( - 1860 de 1861) de la companyación de la comp	anaci caaantaan asa
				PERCENT
FEDERAL PROGRAMS - SPED PRESCHOOL	BUDGET	SPENT	REMAINING	REMAINING
SPECIAL EDUCATION	\$ 66,651.28	\$ 32,855.77	\$ 33,795.51	50.70%
SPECIAL EDUCATION	\$ 403.82	\$	\$ 403.82	100.00%
TOTALS	\$ 67,055.10	\$ 32,855.77	\$ 34,199.33	51.00%
마리 (1985년) 전 10일 교육 발표한 경험 (출동) 변경 경험 (설문) 1일 1일 1995년 - 12일 교육 (출동) (출동) (출동) (경우) (경우)	. 설계 1층, 12층 전혀 보지다. - 1 - 1 - 1 - 1 - 1 - 1 - 1 - 1 - 1 - 1			
TOTAL FEDERAL DUOCHAMO	÷ 0 005 004 00	6 2 602 254 20	C 4 400 000 07	00 000
TOTAL FEDERAL PROGRAMS	\$ 6,885,634.39	\$ 2,692,251.32	\$ 4, <u>193,</u> 383.07	60.90%

# ANNUAL OPERATIONS REPORT





2019

## Hamblen County Emergency Communications District

The mission of the Hamblen County Emergency Communications District (E-911) is to aid and assist in the rapid and accurate collection, exchange, and dissemination of information relating to emergencies and other vital public safety functions.

## ANNUAL OPERATIONS REPORT

#### HAMBLEN COUNTY EMERGENCY COMMUNICATIONS DISTRICT

10 February 2020

t am very pleased to present the Sixth Annual Operations Report of the Hamblen County Emergency Communications District.

Following you will find information regarding the over 73,000 calls for service and over 141,000 telephone calls handled by Hamblen County ECD last year. This year's Report has been expanded to include additional charts which better relate the historical data/trends of our client agencies.

Also included is data relating to our performance under NFPA 1221, the Standard for the Installation, Maintenance, and Use of Emergency Services Communications Systems. NFPA 1221 was revised in 2016; with changes occurring in Section 7.4.2 as it relates to the times allotted for the processing and dispatching of specific call types, and this year's Report continues to reflect our level of compliance with this national standard.

Hamblen County ECD has performed at a superior level in our efforts to lower the response times of our client agencies; as is shown by our average times for call processing and dispatching for all the entities we serve:

2019 Average Times for Call Process	ing & Dispatching
Morristown Police Department	:52
Hamblen Co. Sheriff's Department	:58
Morristown-Hamblen EMS	:39
Morristown Fire Department	:41
Volunteer Fire Departments	:47

As referenced by our NCIC Activity Report, Hamblen County ECD serves as the TBI's Terminal Agency and we processed over 57,700 entries and queries in 2019.

In order to continue to serve our jurisdiction and our client agencies with the excellent service they are accustomed to, we understand that a robust training program is essential. In 2019, Hamblen County ECD employees completed a combined 1,035 hours of training.

This Report will continue to evolve as we face new challenges and ever-changing innovations. Meeting our goals with efficiency and professionalism will always be our aim.

I hope that you will find this information useful.

S. Bric Carpenter, ENP
Executive Director

## TABLE OF CONTENTS

2019 Fact Sheet	Page 4
2019 Calls for Service	Page 5
Calls for Service by Year	Page 6
Calls for Service by Month	
Morristown Police Department	Page 7
Hamblen County Sheriff's Department	Page 8
Morristown-Hamblen Emergency Medical Service	Page 9
Morristown Fire Department	Page 10
<ul> <li>Hamblen County Volunteer Fire Departments (4)</li> </ul>	Page 11
Calls for Service by Agency 2000-2019	Page 12
Agency Specific Trending 2007-2019	Page 13
Highest Volume of Calls for Service by Day of Week	Pa <b>ge</b> 18
Highest Volume of Calls for Service by Hour of Day	Page 19
CAD Entries by Telecommunicator	Page 20
NFPA 1221 / 7.4.1 – Answering < 15 seconds	Page 21
NFPA 1221 / 7.4.2 – CAD Data: Received to Action < 60 seconds	Page 22
2019 CAD Entry Times by Discipline	Page 23
2019 EMS Call For Service by Priority	Page 27
2019 Medical Calls Coded as 'Unknown Problem'	Pa <b>ge 2</b> 8
2019 Telephone Call Count	Page 29
2019 Use of Interpretation Services	Page 30
Abandoned Calls by Year 2014-2019	Page 31
TPRA & Public Safety Recording Requests	
NCIC Activity Reports	Page 33

## Hamblen County Emergency Communications District



#### Fact Sheet - 2019

#### **Basic Facts**

- Hamblen County 161 sq. miles, population of 63,400
- Consolidated Center, answering all 9-1-1 & non-emergency calls for Hamblen County and City of Morristown
- Dispatch calls for service for ten (10) departments:
  - Morristown Police Department
  - Hamblen County Sheriff's Department
  - Morristown Fire Department
  - Hamblen County Volunteer Fire Departments (4)
  - Morristown-Hamblen EMS
  - o Morristown Emergency Rescue Squad
  - o Emergency Management Agency
- Redundant backup center, fully equipped
- NCIC Terminal Agency for Hamblen County

#### **Call Statistics**

- Processed 141,480 telephone calls; approx. 11,790 per month
- Dispatched 73,192 calls for service
- Average answer time for 9-1-1 calls: 97% < 10 seconds</li>

79% < 5 seconds

- Average time for call processing and dispatching was 47 seconds
- All telecommunicators cross trained as both call takers and dispatchers; handling any type of call – Police, Fire, or EMS

#### Systems / Applications

- Global Software / Cisco CAD v.2015.4.49
- Airbus Sentinel Patriot VolP Telephone Controller v.3.3.0 Build177
- Avtec Scout IP Radio System v.4.7.15.5
- DSS Corp. / Equature Voice Logger/Recorder v.1.73.1.0

## 2019 Calls For Service 73,192



#### PERCENTAGE

MPD - 51.30%

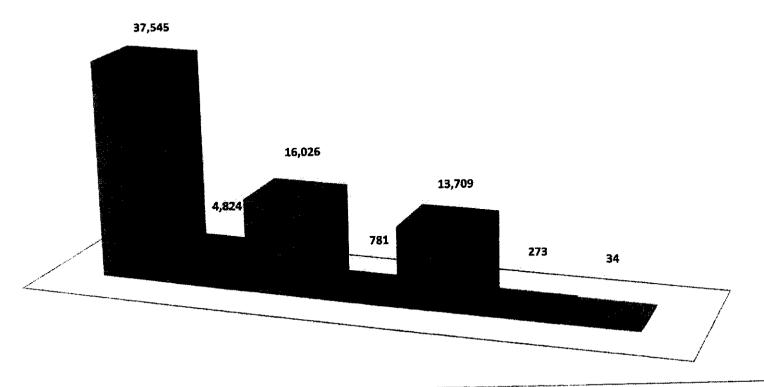
MFD - 6.59%

HCSD - 21.90%

VFDs - 1.07%


EMS - 18.73% EMA - 0.37%

WSCC - 0.05%

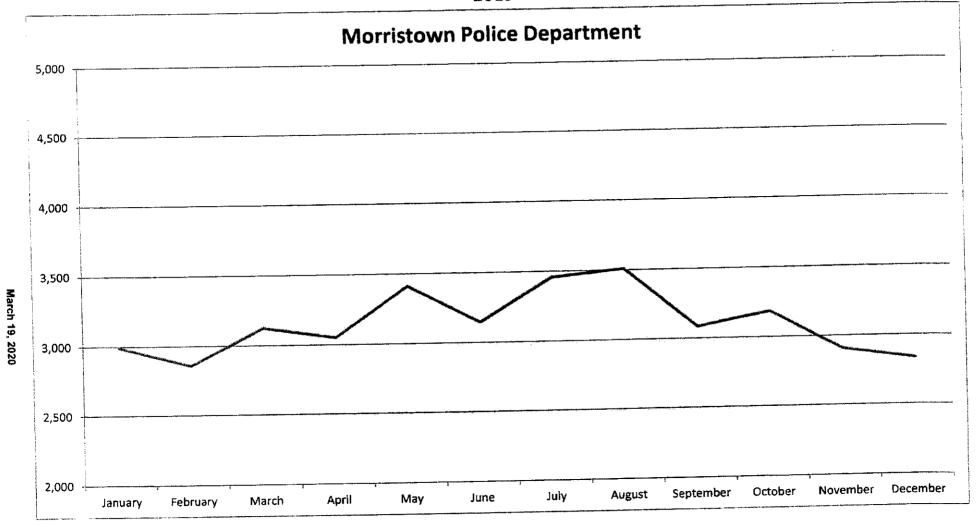


NOTICE: Law Enforcement Calls for Service include officer initiated activities (i.e. – traffic stops, investigations of suspicious individuals, etc.).





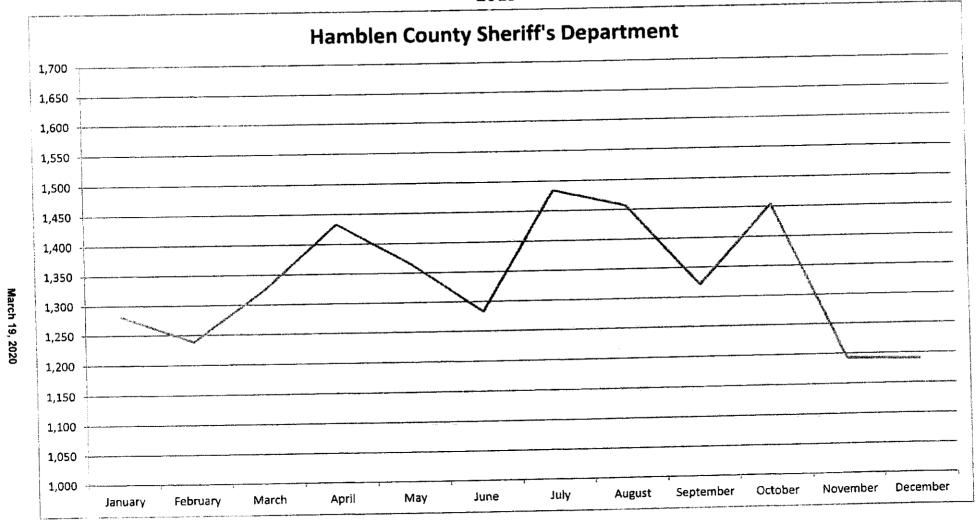




January	2,991
February	2,856
March	3,122
April	3,050
May	3,409
June	3,144

July	3,457
August	3,509
September	3,084
October	3,184
November	2,906
December	2,833
	<del></del>

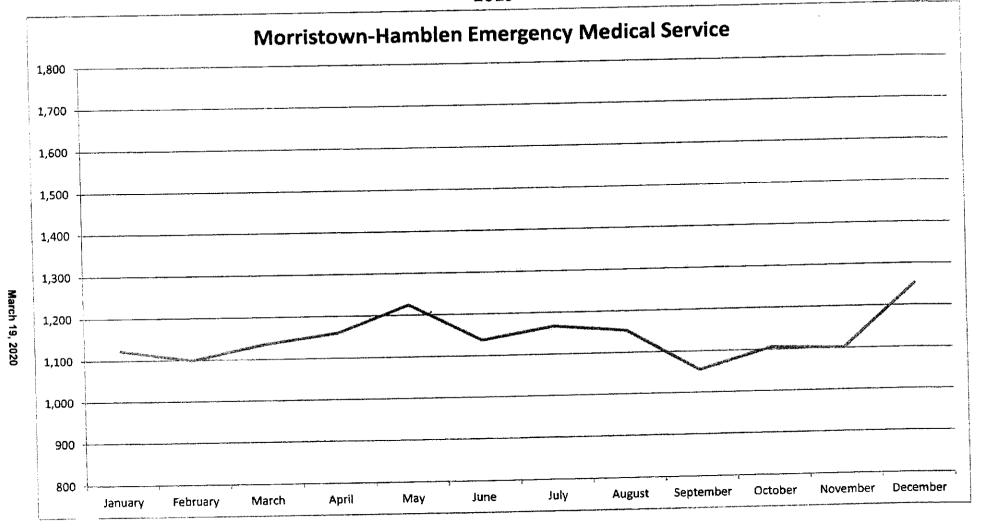




January	1,281
February	1,238
March	1,325
April	1,433
May	1,366
June	1,283

July	1,485
August	1,457
September	1,321
October	1,454
November	1,193
December	1,190
the second secon	

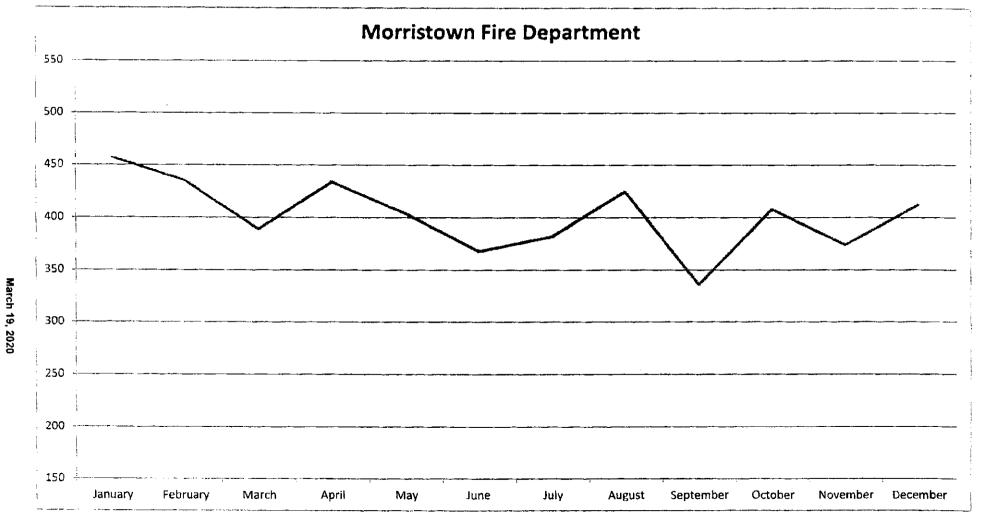




January	1,122			
February	1,099			
March 1,135				
April	1,159			
May	1,224			
June	1,137			

July	1,167		
August	1,153		
September 1,055			
October 1,106			
November	1,101		
December	1,251		

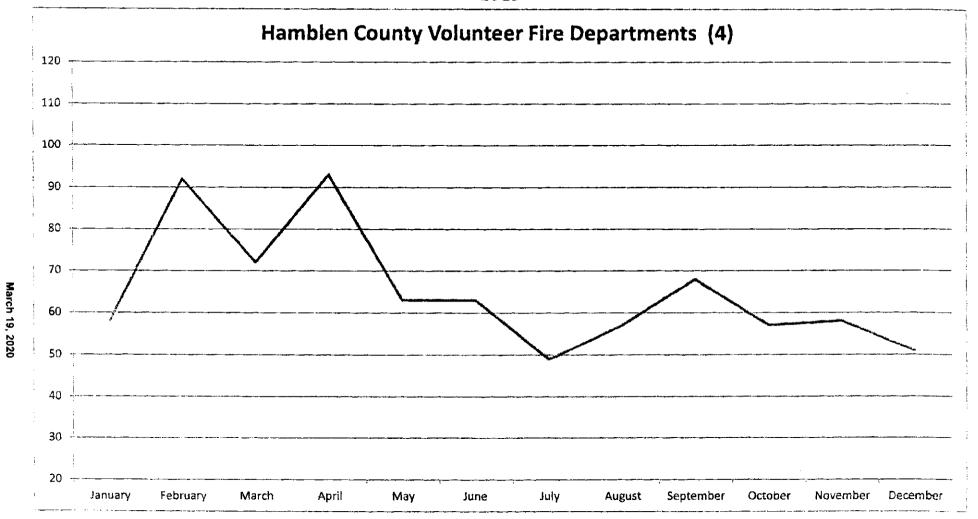




January	457
February	435
March	389
April	434
May	404
June	368

July	382
August	425
September	336
October	408
November	374
December	412

# Calls For Service by Month

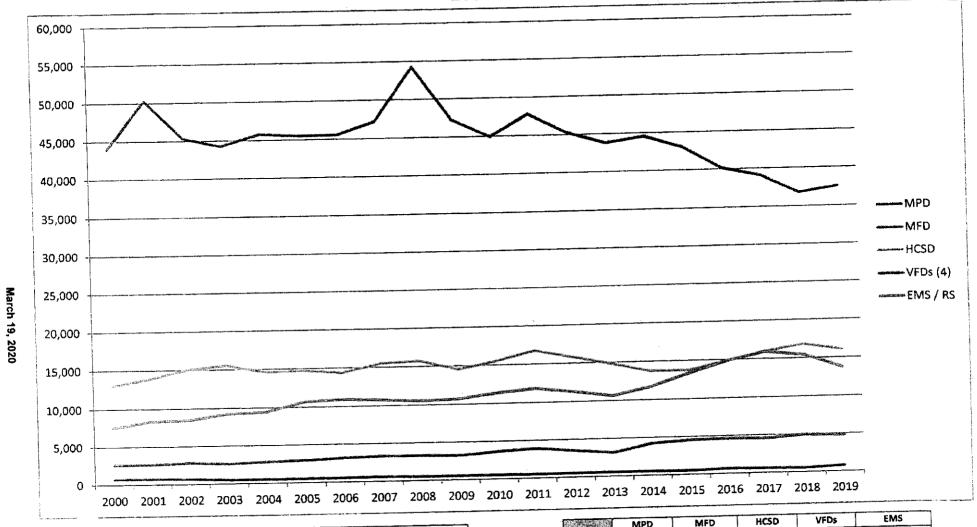


January	58
February	92
March	72
April	93
May	63
June	63

July	49
August	57
September	68
October	57
November	58
December	51

# Calls For Service by Agency

2000-2019

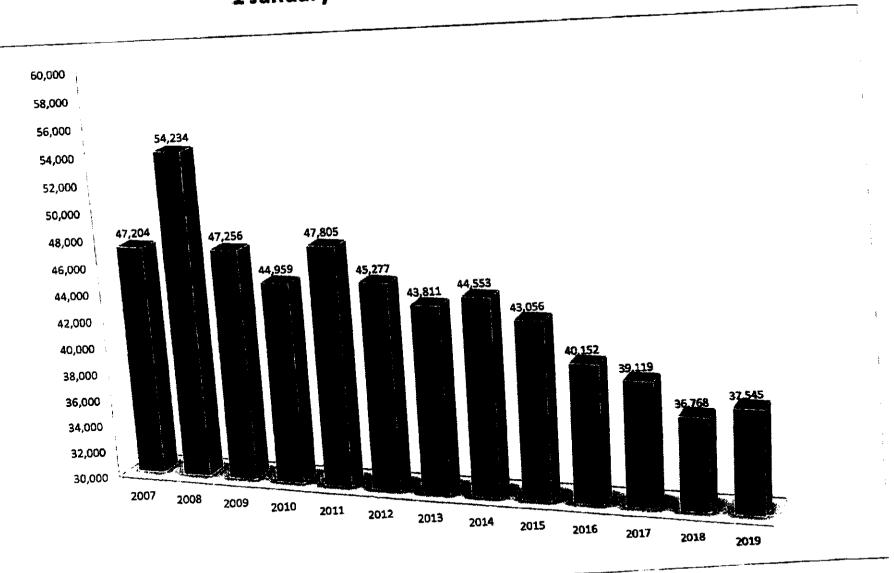


100	MPD	MFD	HCSD	VFDs	EM5
2000	43,915	2,618	13,037	714	7,537
2001	50,270	2,648	13,904	738	8,352
2002	45,345	2,857	15,057	657	8,461
2003	44.263	2,636	15,556	516	9,192
2004	45,781	2.862	14,604	505	9,391
2005	45.523	2,985	14,724	542	10,675
2006	45,565	3,211	14,377	562	10,900
2007	47,204	3,376	15,498	621	10,757
2008	54,234	3,338	15,737	546	10,548
2009	47,256	3,247	14,557	529	10,700

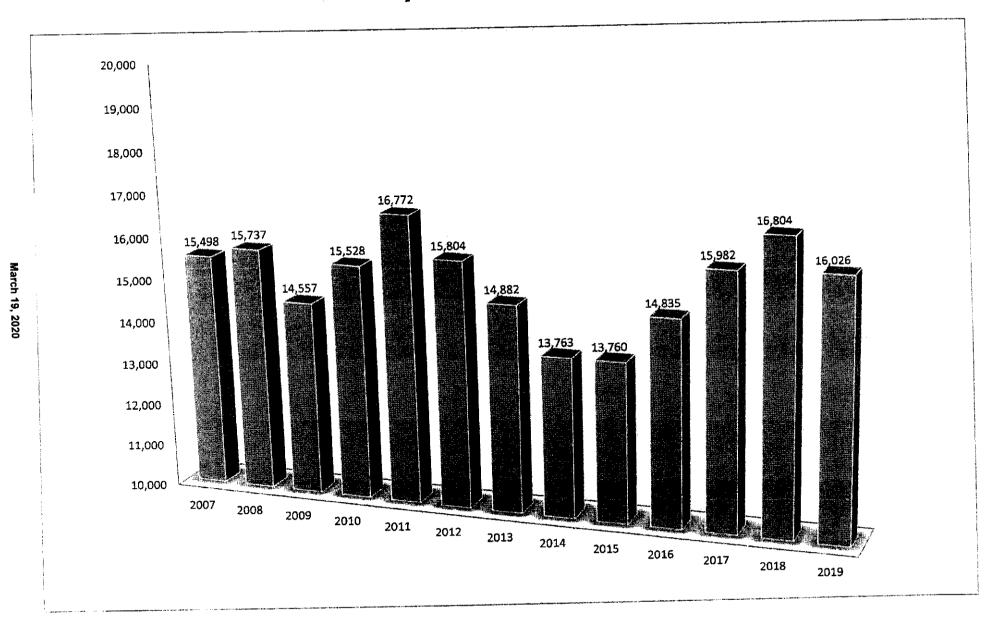
	MPD	MFD	HCSD	VFDs	EMS
	44,959	3,676	15,528	563	11,384
2010	44,935	3,951	16,772	534	11,842
2011	45,277	3,543	15,804	554	11,301
2012	43,811	3,170	14,822	553	10,640
2013	44,553	4,259	13,763	549	11,708
2014	43,056	4,595	13,760	537	13,329
2016	40,152	4,574	14,835	692	14,843
2017	39,119	4,569	15,982	611	15,909
2018	36,768	4,959	16,804	561	15,410
2019	37,545	4.824	16,026	781	13,709

March 19, 2020

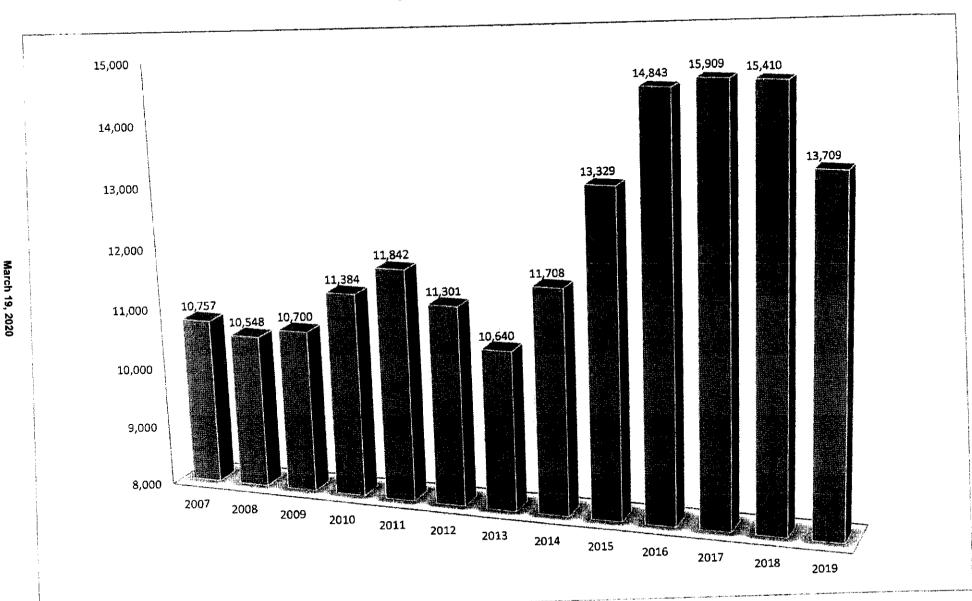
# Morristown Police Department Calls For Service 1 January 2007 – 31 December 2019

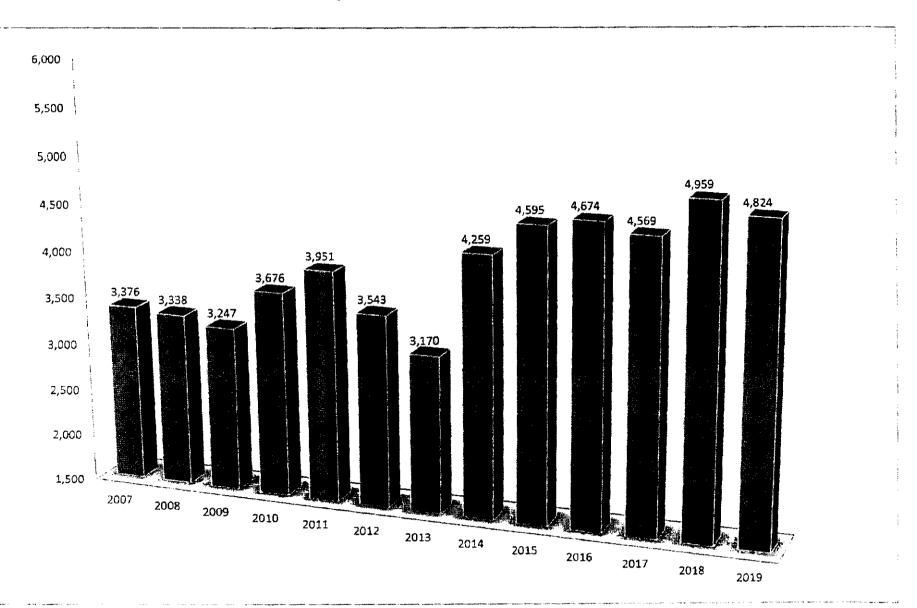


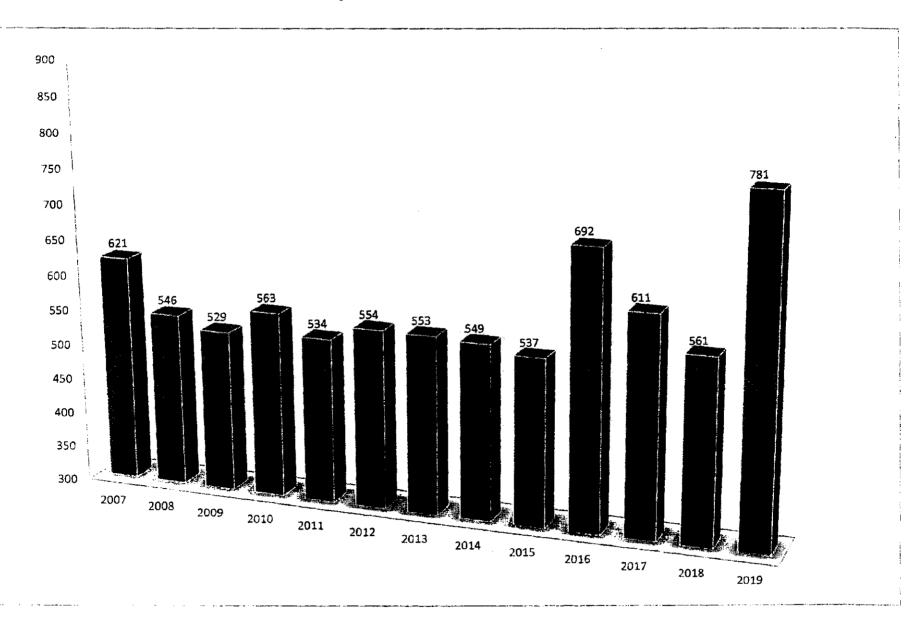
# Hamblen Co. Sheriff's Department Calls For Service 1 January 2007 – 31 December 2019



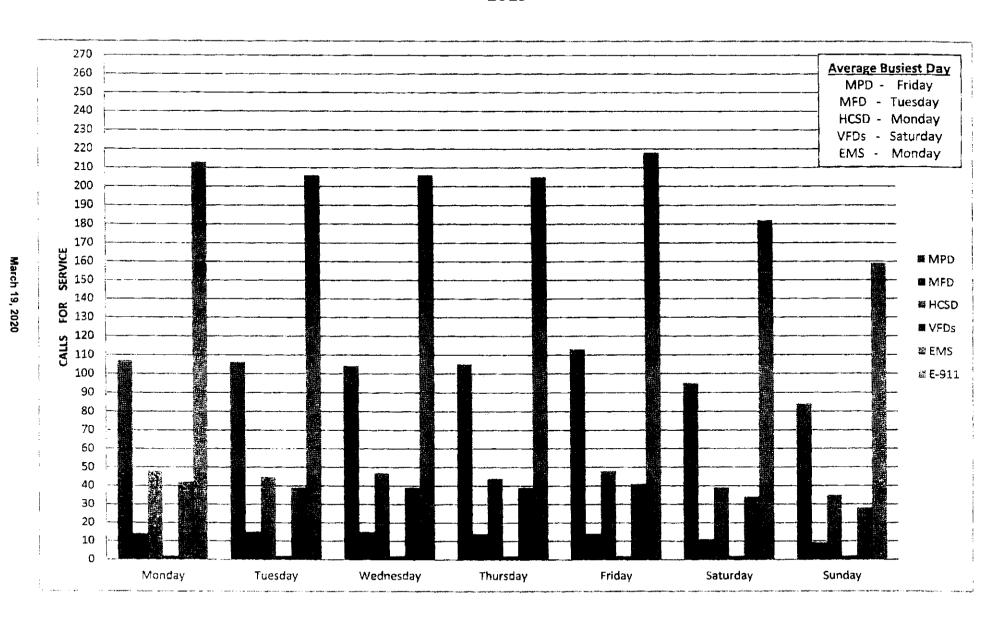
## Morristown-Hamblen EMS Calls For Service 1 January 2007 – 31 December 2019



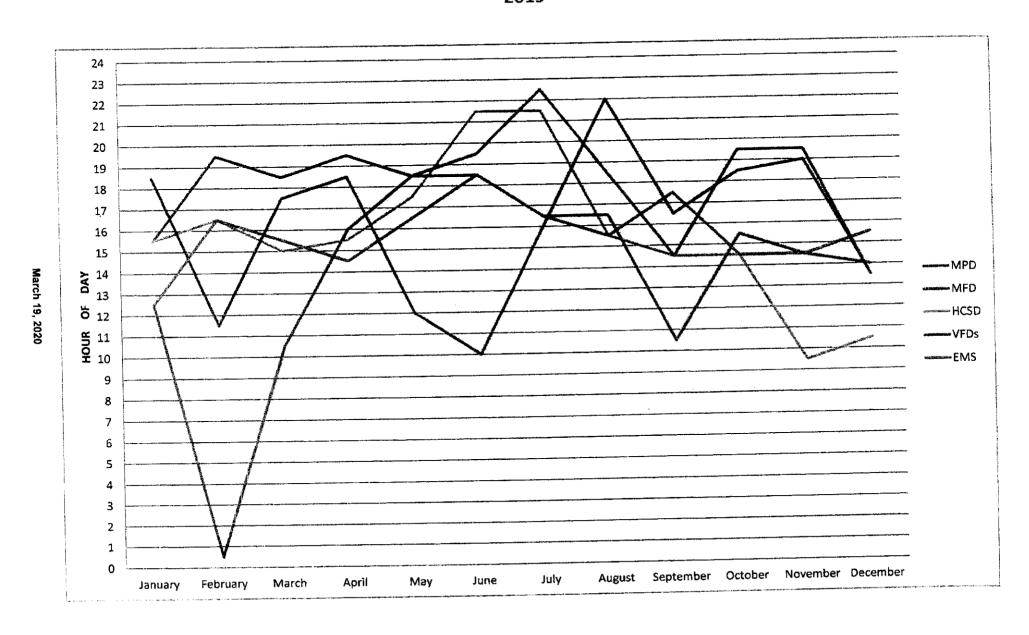




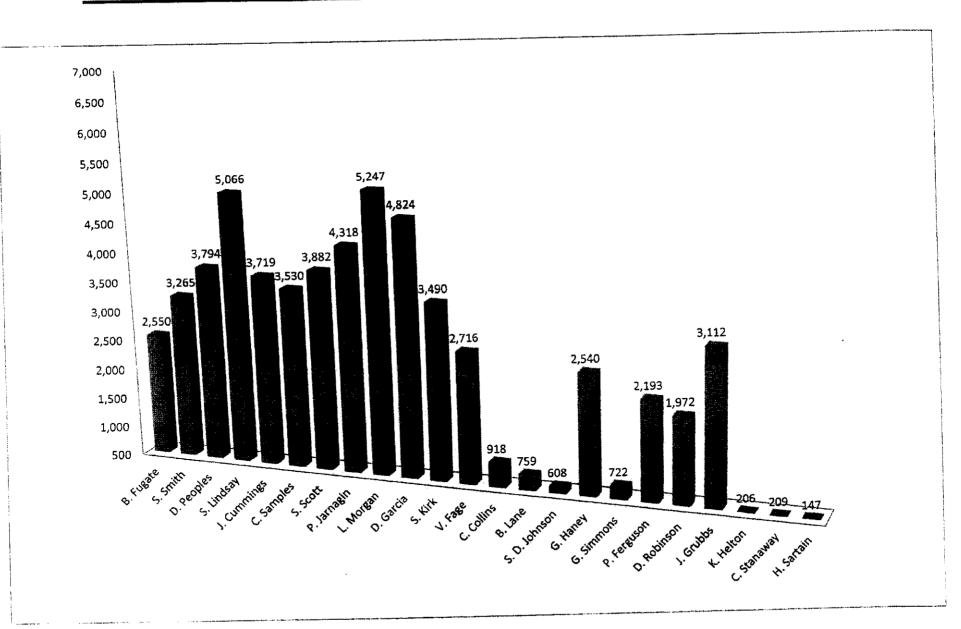
### **Highest Volume of CFS by Day of Week**



# Highest Volume of CFS by Hour of Day 2019



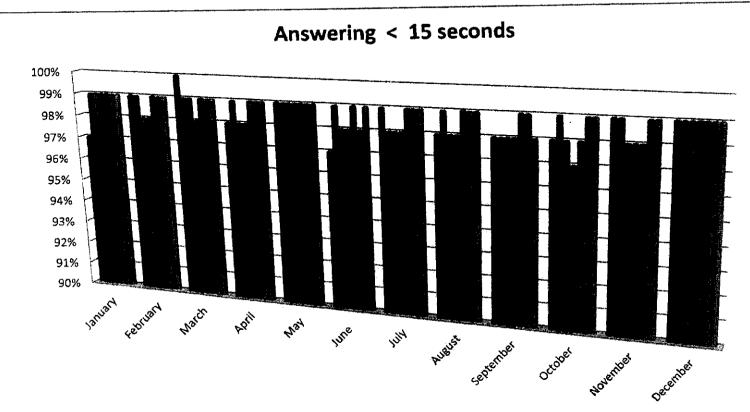
# 2019 CAD Entries by Telecommunicator



March 19, 2020

NFPA 1221

7.4.1 - "Ninety-five percent of alarms received on emergency lines shall be answered within 15 seconds, and 99 percent of alarms shall be answered within 40 seconds."

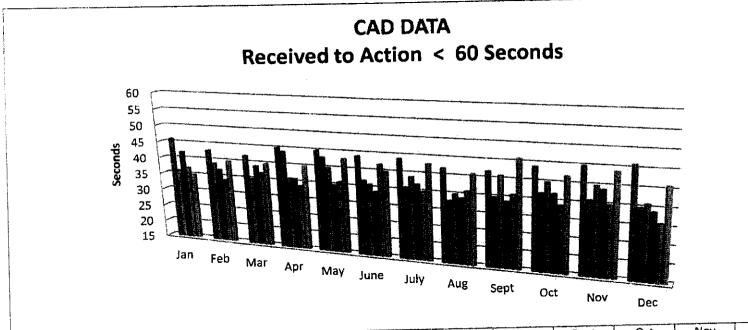


****						lung	July	August	September	October	November	December
1	January	February	March	April	May	June	· · · · · · · · · · · · · · · · · · ·		<del></del>	98	99	99
<b>2013</b> ⊒	97	99	100	98	99	97	99	98	98	<u> </u>	<del></del>	
			99	99	99	99	98	99	98	99	99	99
2014	99	99	33					00	98	98	98	99
¥ 2015	99	98	99	98	99	98	98	98	96		<u> </u>	<del></del>
<b>≅</b> 2016	99	98	98	98	99	98	98	98	98	97	98	99
2010						00	99	99	99	98	98	99
2017	99	99	99	99	99	99	33				00	99
<b>⊯</b> 2018	99	99	99	99	99	98	99	99	99	99	99	99
## 2U10		33				<del> </del>	- 00	99	98	99	99	99
₩ 2019	99	99	99	99	99	99	99		36		<u></u>	J

#### **NFPA 1221**

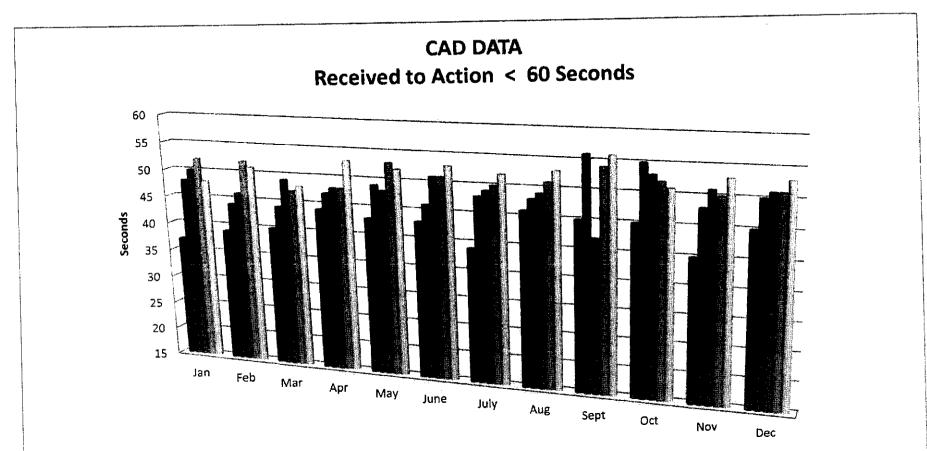
- 7.4.2 "With the exception of the call types identified in 7.4.2.2, 90 percent of emergency alarm processing shall be completed within 64 seconds, and 95 percent of alarm processing shall be completed within 106 seconds."
  - 7.4.2.2 "Emergency alarm processing for the following call types shall be completed within 90 seconds 90 percent of the time and within 120 seconds 99 percent of the time."

[ See Standard (7.4.2.2 (1) through (8) for specific call types. ]



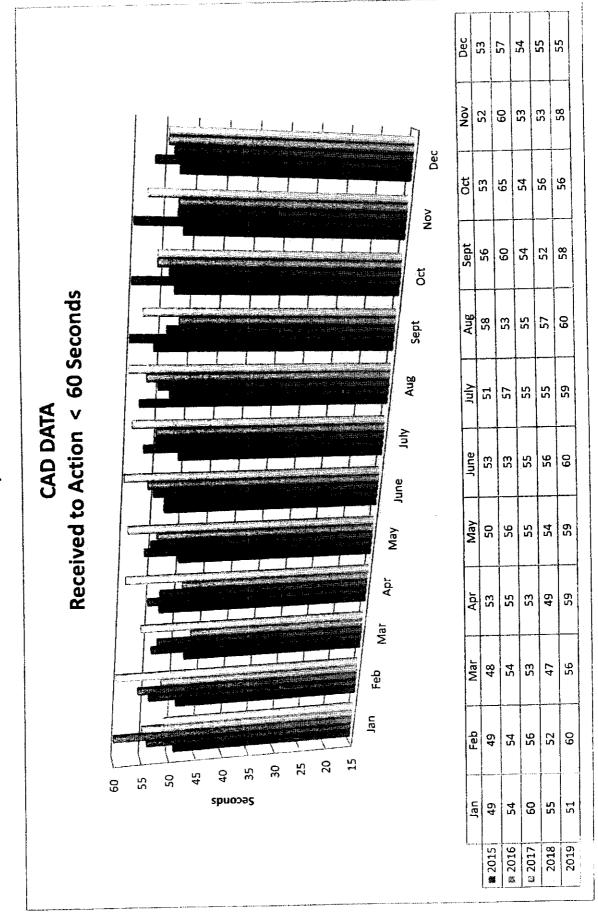
ـــم			1	A	N.A.	June	July	Aug	Sept	Oct	Nov	Dec
	Jan	Feb	Mar	Apr	Мау		<del> </del>	<del> </del>	42	44	45	46
<b>2014</b>				45	45	44	44	42	42			
	16	43	42	44	43	37	36	33	35	37	36	35
<b>2015</b>	46	43	42	ļ <del></del>	<del> </del>		<del> </del>	35	41	40	40	36
<b>2016</b>	36	39	35	36	40	36	39	35	41			<b> </b>
		37	39	36	35	34	37	34	34	37	39	34
■ 2017	42	3/	33			<u></u>		36	36	34	35	31
₩ 2018	37	34	37	34	36	42	35	36	30	34		
		·}	40	40	43	40	43	41	46	42	44	41
<b>≇</b> 2019	35	40	40	40 _	7-3			1	<u>.i</u>			

Morristown Police Department



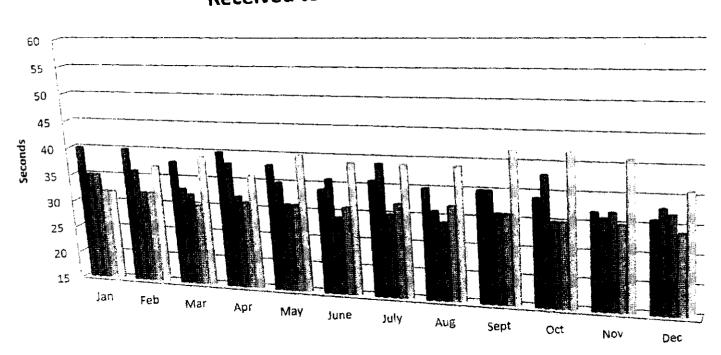
			An-	MANY	lune	July	Aug	Sept	Oct	Nov	Dec
Jan	Feb	iviar		·				45	45	40	45
37	39	40	44	43	43	39	40			40	50
A.C.	44	44	47	49	46	48	48	56	55	48	50
48	44	-4-4	7/	<u> </u>		<del></del>	40	42	53	51	51
50	46	49	48	48	51	49	49	42			F-1
	F3	47	10	53	51	50	51	54	52	50	51
52	52	47	40	1				EC	51	53	53
48	51	48	53	52	53	52	53	30	1 31	!	<u> </u>
	Jan 37 48 50	37     39       48     44       50     46       52     52	Jan         Feb         Mar           37         39         40           48         44         44           50         46         49           52         52         47	Jan         Feb         Mar         Apr           37         39         40         44           48         44         44         47           50         46         49         48           52         52         47         48	Jan         Feb         Mar         Apr         May           37         39         40         44         43           48         44         44         47         49           50         46         49         48         48           52         52         47         48         53	Jan         Feb         Mar         Apr         May         June           37         39         40         44         43         43           48         44         44         47         49         46           50         46         49         48         48         51           52         52         47         48         53         51	37     39     40     44     43     43     39       48     44     44     47     49     46     48       50     46     49     48     48     51     49       52     52     47     48     53     51     50	37     39     40     44     43     43     39     46       48     44     44     47     49     46     48     48       50     46     49     48     48     51     49     49       52     52     47     48     53     51     50     51       52     52     53     53     53     53     53	Jan         Feb         Mar         Apr         Way         Julie         Julie <td>Jan         Feb         Mar         Apr         Way         Julie         Julie<td>Jan         Feb         Mar         Apr         May         June         June</td></td>	Jan         Feb         Mar         Apr         Way         Julie         Julie <td>Jan         Feb         Mar         Apr         May         June         June</td>	Jan         Feb         Mar         Apr         May         June         June

Hamblen County Sheriff's Department



Morristown-Hamblen Emergency Medical Service

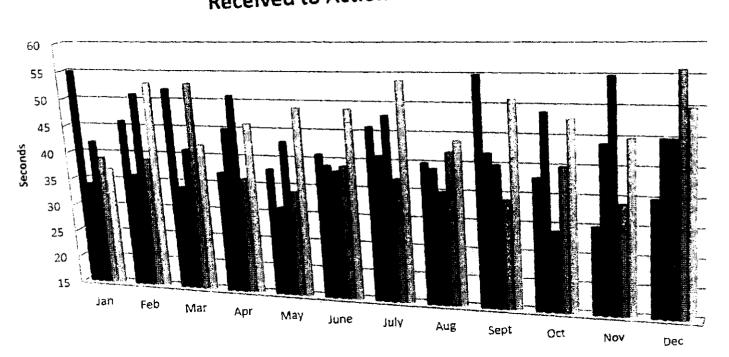
#### CAD DATA Received to Action < 60 Seconds



	0 1	Feb 40 36 32 32 32 37	Mar 38 33 32 30 39	Apr 40 38 32 31 36	May 38 35 31 31 40	June 34 36 29 31 39	36 39 30 32 39	Aug 35 31 29 32 39	Sept 35 35 31 31 42	Oct 34 38 30 30 42	Nov 32 31 32 30 41	Dec 31 33 32 29 36	
--	-----	-----------------------	--------------------	-----------------------------------	--------------------	------------------------------------	----------------------------	-----------------------------------	---------------------	--------------------	-----------------------------------	--------------------	--

Hamblen County Volunteer Fire Departments (4)

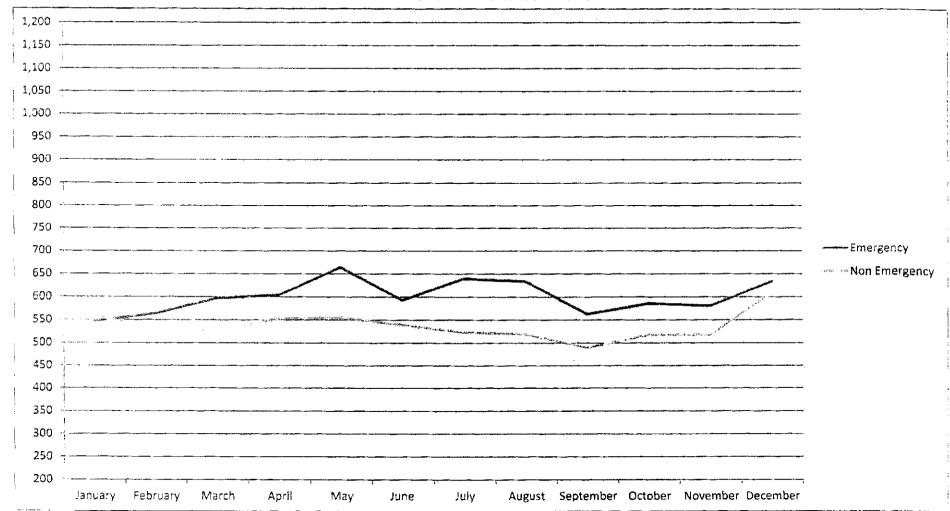
#### CAD DATA Received to Action < 60 Seconds



									Sept	Oct	Nov	Dec
Ì				Apr	May	June	July	Aug	55 55	38	30	35
	Jan	Feb	Mar 52	37	38	41	46	40	42	49	44	45
■ 2015	55	46	34	45	31	39	41	39	40	29	55	45
■ 2016	34	36		51	43	38	48	35	34	40	34	56
■ 2017	42	51	41	36	34	39	37	42	51	48	45	50
2018	39	39	53 	46	49	49	54	44				
2019	37	53	42							-		

## 2019 CFS Breakdown by Priority

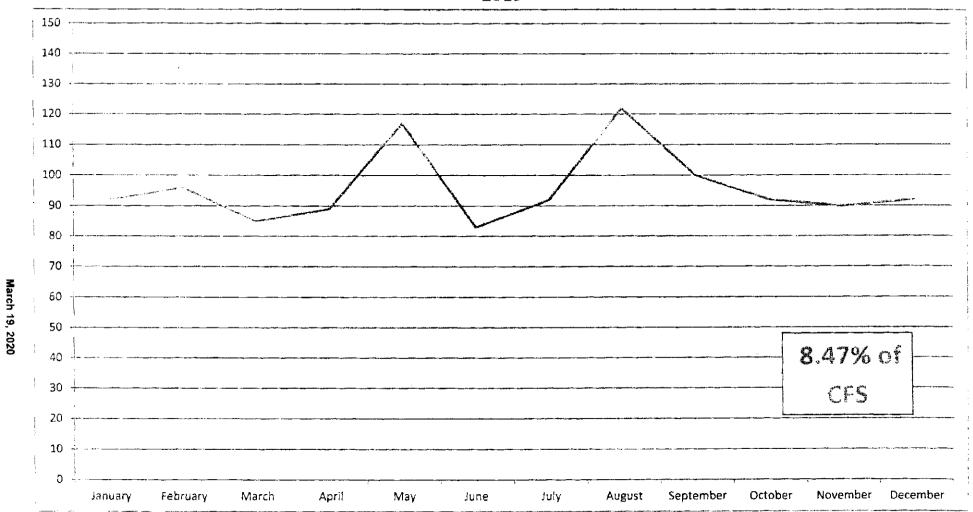
Morristown-Hamblen EMS



			Priority 3	Priority 4
January	407	140	492	68
February	425	139	436	88
March	429	168	452	75
April	441	163	490	63
May	487	177	512	43
June	401	192	454	85

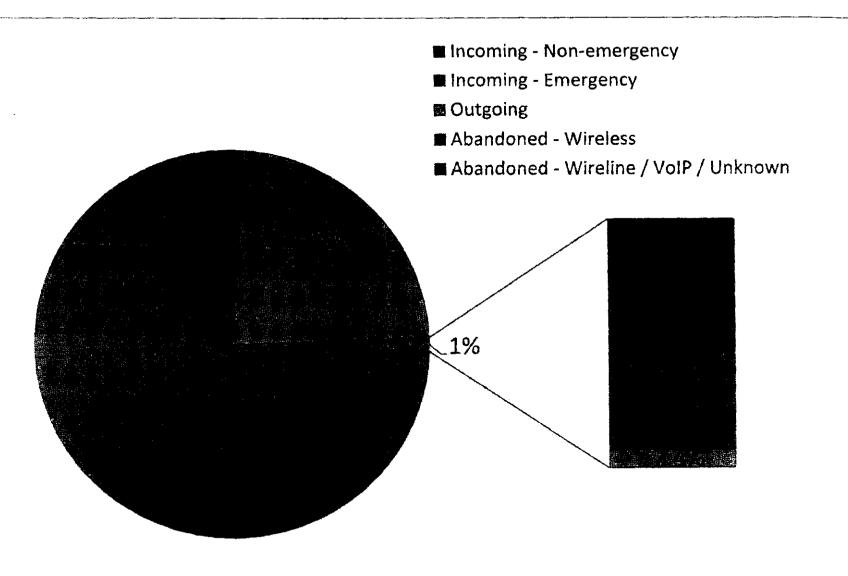
			Priority 3	Priority 4
ylut	436	204	450	74
August	462	172	440	79
September	394	169	420	70
October	431	155	439	79
November	409	172	457	61
December	459	175	531	79

## Medical Calls Coded as 'Unknown Problem'

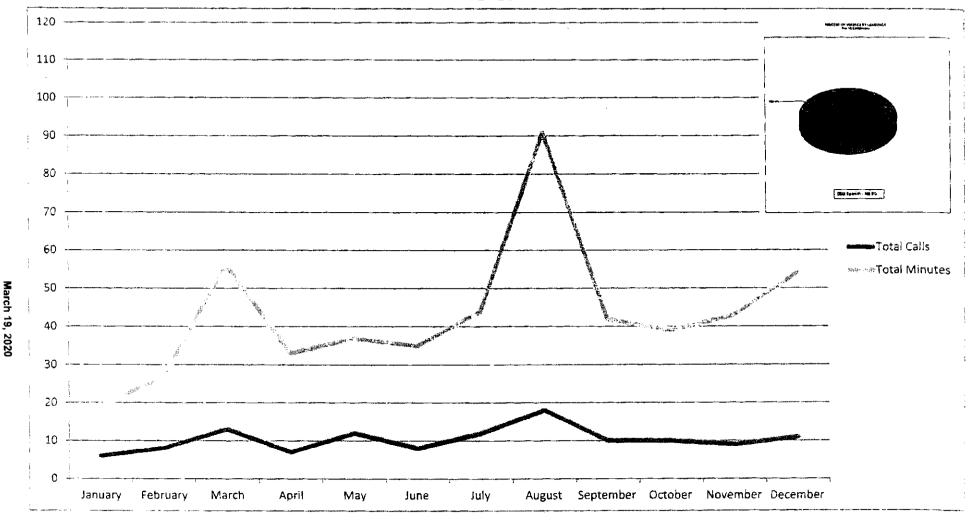


	CFS	R-98	%
January	1,122	92	8.2
February	1,099	96	8.75
March	1,135	85	7.5
April	1,159	89	7.69
May	1,224	117	10.4
June	1,137	83	7 <i>.</i> 3

	CFS	R-98	%
July	1,167	92	7.9
August	1,153	122	10.6
September	1,055	100	9.45
October	1,106	92	8.3
November	1,101	90	8.2
December	1,251	92	7.35



## Use of Interpletation Services

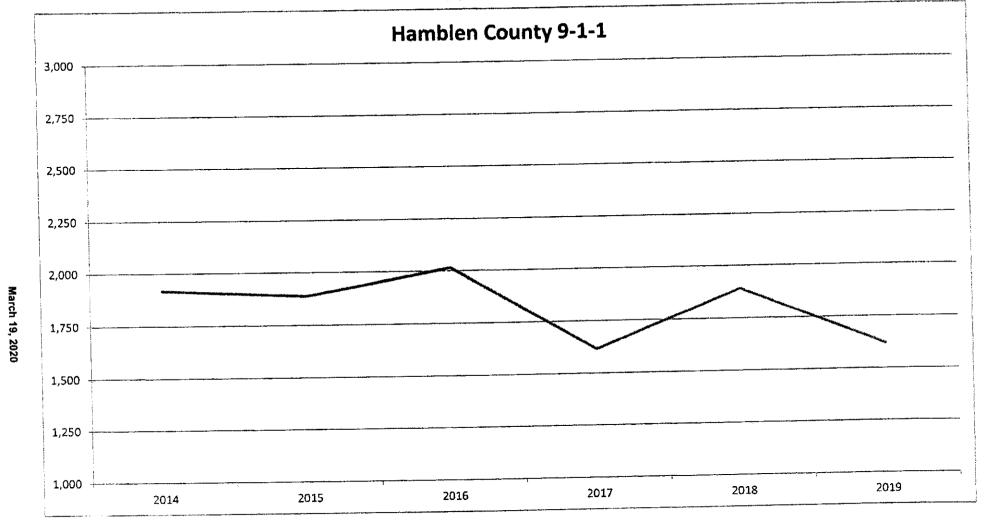


45. 13. 14. 14. 14.	Calls	The Court of the C
January	6	19
February	8	27
March	13	5 <b>6</b>
April	7	33
May	12	37
June	8	35

	Calls	
July	12	44
August	18	91
September	10	42
October	10	39
November	9	43
December	11	54

# Abandone Calls by Year

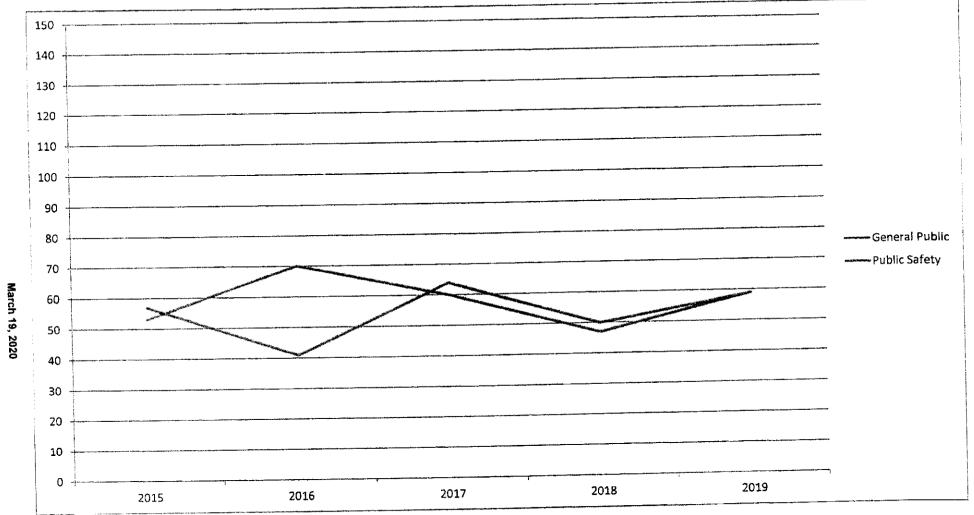
2014 - 2019



2014	1,919
2015	1,888
2016	2,015
2017	1,617
2018	1,891
2019	1,621

# TPRA and Public Safety Recording Requests

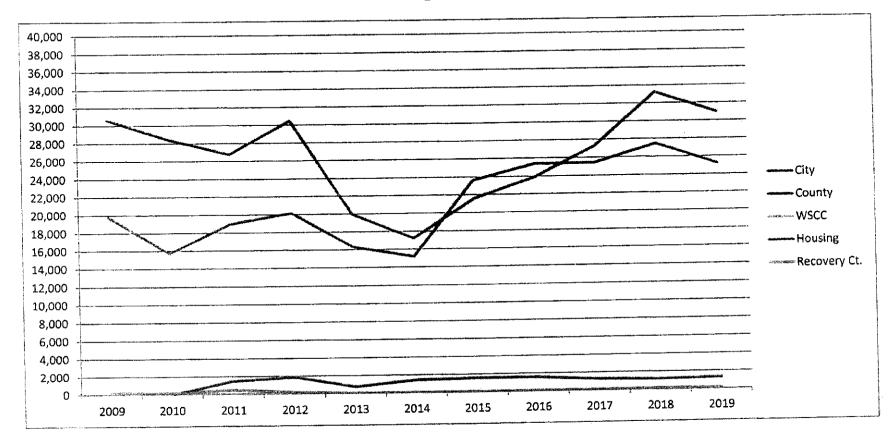
Hamblen County ECD



filed a self of	TOTAL	General Public	Public Safety
2015	110	53	57
2016	111	70	41
2017	124	60	64
2018	97	47	50
2019	118	59	59


# NCIC Act. ity Report

#### Annual Message Key Stats by ORI

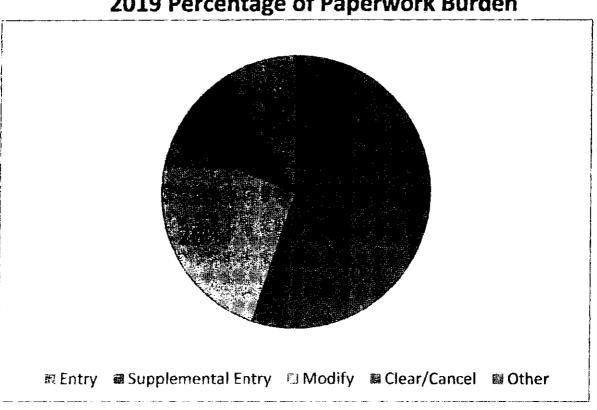


	CITY	COUNTY	WSCC	Juv. Ct.	Recovery Ct.	Housing	PCSP	911	T1 / T2 / T3 / T4	TOTALS
2009	19.735	30,619	10	28	166	0	2			50,560
					116	0	0		<del></del>	44,311
2010	15,683	28,470	8	34		1,473	0			47,718
2011	18,956	26,773	31	16	469	1,866	1			52,662
2012	20,129	30,477	10	21	158	<del> </del>	2	11	35,498	72,527
2013	16,305	19,945	5	8	1	752			25,403	46,698
2014	15,182	17,232	30	44		1,448	4	14		51,814
2015	23,650	21,566	31	29		1,569	17	16	4,936	55,509
2016	25,376	23,905	40	77		1,568	35	20	4,488	
2017	25,438	27,312	85	90		1,271	52	421	584	55,253
2018	27,466	33,256	53	67	89	1,170	83	638	11	62,823
2019	25,199	30,989	51	40	58	1,293	99	0	0	57,729

#### **Morristown Police Department** 2019 Percentage of Paperwork Burden



#### Hamblen County Sheriff's Department 2019 Percentage of Paperwork Burden



# **BOARD OF DIRECTORS**

#### CHAIRMAN

#### **VICE CHAIRMAN**

#### **SECRETARY**

Mr. Robert D. Laney
UT Medical Center

Dir. Danny Houseright Morristown-Hamblen EMS Director Chris E. Bell Emergency Management

Chief Bill Honeycutt Morristown Fire Dept. Chief Mark Hickman
West Hamblen Co. Vol. Fire Dept.

Lt. Eddie Ingram Hamblen County Sheriff's Dept. Deputy Chief Chris Wisecarver Morristown Police Department

Hon. Tommy Pedigo Morristown City Council Hon. Thomas Doty
Hamblen County Commission

Hon. Bill Brittain, Ex-Officio Hamblen County Mayor

### STAFF

#### **EXECUTIVE DIRECTOR**

S. Eric Carpenter, ENP

#### **DEPUTY DIRECTOR**

#### **DIR OF TECHNICAL SVCS**

#### **ADMINISTRATIVE ASST**

Stacey L. Johnson, CMCP

Jacob M. Peoples

Deborah A. Maltba

#### **SUPERVISORS**

Brian C. Fugate

David M. Peoples

Cynthia A. Samples

#### **TELECOMMUNICATORS**

Shawnna Y. Smith W. Peyton Jarnagin Stephanie M. Kirk Brianna A. Lane Shawn W. Lindsay Langley A. Morgan Veronica C. Fage Stephanie D. Johnson Joseph A. Cummings Deborah T. Garcia Courteney M. Collins Gregory T. Haney

Fund

#101



Accounting and Budgeting

Budget Amendment approved by County Mayor for review by the County Commission. (TCA 5-9-407)

DEPT:

Account Number	Description		Increase	Decrease
	INCREASE APPROPRIATIONS:			
59100 240	Printing, Stationery and Forms	nn '' ni' Mins ilan nyws nww i nin	\$ 100.00	
52100.349	Frincing, Stationery and Forms		\$ 100.00	
we can be seen and the seen and	DECREASE APPROPRIATIONS:			
**				,
52100.355	Travel			\$ 100.00
man was a second of the second				-
MANAGER MANAGER STATE OF THE COLUMN VICES CO.		11.11 10.0 A 700'0017 17VAVV # 889997 11111.13		
			:	
Requesting Department	J.	,		
Signature: M.	ne Bugant - Sh	irot_		
itle:	cayed Kricter			
Date: 2/10	0/0030			
approval by County May	or 1	,		
ignature:	1 Buttain		For Finance De Reviewed by: _	partment Onl
litle: <u>Coce</u>	nly Mayor		Budger Amend ADH - FIYY	ment MC
Date: 2/11/6	ZoT/)		· go. 4 4444444444444 4 1 4 1 4 1	=



Budget Amendment approved by County Mayor for review by the County Commission. (TCA 5-9-407)

Fund	101	DEPT:	Jail		
Account Number		Descrip		Increase	Decrease
	INCREASE	APPROPRIATI	ONS:		
54210.355	Travel			\$ 1,000.00	<del></del>
		ADDOODLAG	(OVG		
	DECREASE	APPROPRIAT	ions:		
54210.599	Other Char	ges			\$ 1,000.00
				managardo na yencha - estada a la superioria copiera a distribuira del composito de	
To reclassify appropriat budgeted amount.		narges to Travel	W COVER LEAVE TOTALE	d capenses in excess of	
Requesting Departme	\ <b>.</b>				
Signature:	Oth jules	minent			
Title: EYLC	U metu	inscritori			
Date: 3	<u>-2-308</u>	70			
Approval by County M	layor	,			
Signature:	Zell Bur	Hain		For Finance De Reviewed by:	partment Only
Title:	unty M	Supr		Budget Amenda	
Date:	3-03-702	<u>d'</u>			



Budget Amendment approved by County Mayor for review by the County Commission. (TCA 5-9-407)

Fund	<u> 101</u> <u> </u>	DEPT:	Jail		
Account Number	INCREASE APPRO	Description OPRIATIONS		Increase	Decrease
54210.435	Office Supplies			\$ 1,500.00	
	DECREASE APPR	OPRIATION	S:		
54210.716	Law Enforcement	Equipment			\$ 1,500.00
Brief Descriptions of issue To reclassify appropriatio budgeted amount.		ent Equipment	to Office Supplies	to cover expenses in ex	ccess of
-					
Requesting Departmen		$\bigcirc$			
Signature:	mult think	neral	<u> </u>		
Title:	was inter	troots			
Date: 3	3-3020				
Approval by County M	ayor /	/			
Signature:	all Buth	ain		For Finance De Reviewed by:	partment Only
Title:	inty Mayo	~		Budget Amenda	nent
Date:	5-5-702h				



Budget Amendment approved by County Mayor for review by the County Commission. (TCA 5-9-407)

Fund	181	DEPT:	Highway / Public	Works	
Account Number		Descriptio	n	Increase	Decrease
61000.201 61000.506	Social Secu Liability In		NS:	\$ 900.00 2,000.00	v
61000.204 61000.511	State Retir	E APPROPRIATIO rement d Equipment Insura			\$ 900.00 \$ 2,000.00
Prief Descriptions of issue		irtmențal expenses v	where needed.		
Requesting Departme	my G.	Prol			
	02-20	nty Road	Supt.	_	
Approval by County Mignature:		Luxan	`	Fur Figure Du Reviewed by:	uartment On

3:04 PM 02/09/20 Accrual Basis

#### Morristown-Hamblen Humane Society, Inc. Expenses by Vendor Summary December 2019

	Dec 18	Dec 18
Access Technology Group, INC	0.00	27.00
Acme Printing	0.00	295,00
Amazon	244.25	791,21
Andrews & Hoskins Construction	19,867.00 0.00	0.00 361.00
Animal Hospital  AT&T Mobility	229.04	237.64
Atmos Energy	370.28	410.81
BankDirect Capital Finance, LLC	0.00	407.75
BlueCross BlueShield of Tennessee	779.47	0.00
Claws and Paws 4 A Cause	0.00	800.00
Cook's Peat Control  David West	70,00 50.00	70.00 0.00
DEA DEA	0.00	731.00
Dr. Amenda D. Ovkstra Wessel	0.00	250,00
Elaine Huskey	0,00	175.00
Express Health Clinic	114.00	0.00
Express Lane	51.60	103.10
Fast Pace Medical Clinic	0.00	42.00
Fuelman GFL Environmental	0.00 0.00	1,212.21 190.06
GO Daddy	9.99	0.00
Hambien Co/Morristown Solid Waste	59.66	0.00
Home Depot	62.86	0.00
Intervet	0.00	1,508.49
Intuit	522.42	24.15
Karen Kinley	314.36	0.00
Kathryne Black Kimber Wright	100.00 50.00	0.00 0.00
Kimberly Fleming	0.00	60.00
Lakeway Anknai Hospitai	123.63	467.15
Laundry Systems of Tennessee	0.00	412.54
Life insurance Company of Alabama	75.42	75.42
Lindsay Troutman	0.00	140.00
Lindsey Faills	55.00 <b>0.00</b>	0.00 0.00
Maggie Fox Med-Vet International	341.42	0.00
Michael Barker	0.00	120.00
Midwest Veterinary Supply, Inc.	0.00	1,554.92
Misty Kirk	99.00	468.62
Morristown Animal Hospital, PC	89.00	119.00
Morristown Utilities	0.00 1,143.00	1,213.00 0.00
Morristown Utility System Moyers Veterinary Hospital	0.00	95.00
Mr. David Countess	50.00	0.00
MUS Fibernet	96.98	117.95
New Frame Creative	0.00	575. <b>0</b> 0
Petty Cash	969.91	595.33
Porter's Tire Stores, inc.	0.00	10.00
Revival Animal Health Sam's Club	487.24 45.00	309.97 45.00
Selective insurance	569.00	486.00
Shella, Jackson	0.00	109.74
Sheila Jackson	109.74	0.00
Shelter Medicine - UT	1,026.00	0.00
Shirley Cheon	90.00	0.00
Southern Care Veterinary Hospital SteadPoint	2,059.10 2,126.00	0.00 331.00
Stericycle, Inc.	2,120.00 87.13	83.14
Stewart & Wheeler, P.C.	0.00	1,800.00
The Mail Station	0.00	157.05
Town & Country Lock & Key	40.00	0.00
Tractor Supply Credit Plan	147.94	263.88
Tyler Mead	50.00	0.00

3:04 PM 02/09/20 Accrual Basis

#### Morristown-Hamblen Humane Society, Inc. Expenses by Vendor Summary December 2019

	Dec 19	Dec 18
Wal-Mart Community	460.04	758.06
Zoetis	1,023.60	1,338.50
TOTAL	34,269.08	19,342.69

3:03 PM 02/09/20 Accrual Basis

#### Morristown-Hamblen Humane Society, Inc. Expenses by Vendor Summary July through December 2019

	Jul - Dec 19	Jul - Dec 18
Asron Trent	50.00	0.00
ABC Check Printing	0.00	74.03
Access Technology Group, INC	45.00	27.00
Amazon	0.00 1,712.27	805.00 1,658,73
Amy Wright	90.00	0.00
Andrews & Hoskins Construction	119,867.00	0.00
Animal Hospital	2,194.00	5,208.19
Annette Carpenter	115.00	0.00
Anthony Woods	0.00	480.00
Appalachian Animal Hospital Ashise Rutherford	168.00 50.00	0.00 0.00
AT&T	0.00	754.19
AT&T Mobility	1,374.54	989.96
Atmos Energy	723.04	1,226,84
BankDirect Capital Finance, LLC	0.00	2,446.50
Beth Dodson	0.00 0.00	50.00 50.00
Bethany Hurley Bill Volz	50. <b>0</b> 0	0.00
BlueCross BlueShield of Tennessee	1,004,01	631.56
Bobby Ledford	0,00	109.50
Brandon Murphy	105,00	0.00
Brittony Mielke	0.00	50.00
Candra Graham Cassie Williams	90.00 50.00	0.00 0.00
Cheyenne Hunter	50,00	0.00
Citizen Tribune	75,15	0.00
City of Morristown	0,00	180.63
City of Morristown-Tax Office	3, <b>545.3</b> 2	0.00
Claws and Paws 4 A Cause ClearChecks	00.00 0.00	1,300.00 29,99
Cook's Pest Control	28D.00	29.99 420.00
Dagmaria Arroyo	50.00	0.00
Dayld West	50.00	0.00
DEA	0.00	731.00
Deana Clazza	0.00	50.00
Delux Business Sustems Business Products Department of Health	42.34 110.00	0. <b>0</b> 0 0.0 <b>0</b>
Div.of Charitable Solicitations & Gaming	0.00	350.00
Donna McEwen	50.00	0.00
Dr. Amanda D. Dykstra Wessel	0.00	250.00
Dr. B's Healthy Pets, LLC	62.00	0.00
Elaine Huskey	0,00 50, <b>0</b> 0	175.00 0.00
Emilee Nelson Express Health Clinic	190,00	380.00
Express Lane	260.40	326.09
Fast Pace Medical Clinic	0.00	42.00
Federated Auto Parts	0.00	366.60
First Impressions Printing	0.00	109.75
Fisher Auto Parts Fleetcore Fuel	73.39 0.00	87.56 1,880.46
Frankenmuth Insurance	0.00	<b>-2,070.00</b>
Fuelman	3,986.76	3,501.66
Get Fully Funded	0.00	24,998.00
GFL Environmental	950.30	1,245.97
Glenda Benedict GO Daddy	0.00 80.11	50.00 19.17
Haley Stone	50.00	0.00
Hamblen Co/Morristown Solid Waste	155,43	121.56
Hamblen County Clerk	0.00	-727.40
Hamblen County Trustee	0.00	0.00
Hannah Barnes Home Depot	50.00 1,395.30	0.00 981.72
hometrust bank	0.00	65.67
IDEXX Distribution, Inc.	1,572.18	0.00
Intervet	4,963.77	4,515.48

#### Morristown-Hamblen Humane Society, Inc. Expenses by Vendor Summary July through December 2019

	Jul - Dec 19	Jul - Dec 18
Intuit	590.47	649.74
Jacob Parks	0.00	50.00
Janice Combs	50.00	0,00
Jason Horton Karen and Don Frazier	100.00 0.00	<b>0.0</b> 0 50.00
Karen Kinley	314,36	0.00
Kathryne Black	100.00	0.00
Kathy Kimbrough	50,00	0.00
Kelli Gerber	0.00	50.00
Kelsey Killion	50. <b>00</b> 50.00	0.00 0.00
Kimber Wright Kimberly Fleming	0.00	60.00
Kristy Shepard	0.00	50.00
Lakeway Animai Hospital	3,344.45	617.15
Laundry Systems of Tennessee	0.00	615.31
Life Insurance Company of Alabama	755,51	626,88
Linda Dotson Linda Tsinzo	0,00 0.00	50.00 50.00
Lindsay Troutman	0.00	140.00
Lindsey Fallis	55,00	0.00
LogOn Computer Service	0.00	50.00
Madisen Denton	50.00	0.00
Maggie Fox	0.00 50.00	0.00 0.00
Marie Sunderland Matthew Thompson	50.00	0.00
Med-Vet International	1,397,17	722,02
Melinda Ooten	0,00	50.00
MHHS Petty Cash	0.00	320.00
Michael Barker	0.00	120.00
Michael D. Price AIA Michael McGinnis	0.00 50.00	10,216,00 0.00
Midwest Veterinary Supply, Inc.	3,448,68	3,211.14
Misty Hunt	115,00	0.00
Misty Kirk	2,965.63	466.62
Morristown Animal Hospital, PC	197.00	856.00
Morristown Milling Co. Morristown Signs	0.00 0.00	28.90 55.00
Morristown Utilities	8,685.28	5,994,87
Morristown Utility System	1,143.00	148.00
Moyers Veterinary Hospital	405.00	385.00
Mr. David Countess	50.00	0.00
Mr. Paul Howard Murrell Burglar Alarms	9.00 220.00	400.00 416,36
MUS Fibernet	291.75	465.00
Natasha Glass	100.00	0.00
Nathan Kames	50.00	0.00
New Frame Creative	0.00	575.00
Nicole Lewis Orlando Crespo	90.00 50.00	0.00 0.00
PDS Consulting	109.75	0.00
Pete Delmage	50.00	0.00
Petty Cash	6,988.36	4,782.90
Porter's Tire Stores, Inc.	0.00	743.40
QuickBooks Payroll Service Rachel Sandrovich	0,00 5 <b>0.0</b> 0	0.00 0.00
Raven Clary	50.00	0.00
Revival Animal Health	1,656.50	1,726.80
Ridgefield Animal Hospital	946.00	1,683.00
Robert Busica	50.00 4 <b>5.0</b> 0	0.00
Robert Burke Rogersville Animal Hospital	45,00 12,00	0.00 0.00
Rural King	100.00	0.00
Ruttedge Animal Clinic	10.00	0.00
Sam's Club	45.00	45.00
Sarah Faust	0.00	50.00
Screen Designs	381.00	718.00

#### Morristown-Hamblen Humane Society, Inc. Expenses by Vendor Summary July through December 2019

	Jul - Dec 19	Jul - Dec 18
Selective Insurance	3,444.00	2,941,38
Sheita, Jackson	0.00	109.74
Shelia Jackson	109.74	0.00
Shelter Medicine - UT	1,686,00	0.00
Shirley Cheon	90.00	0.00
Slimware Holdings	0.00	59,95
Sonja Wynn	0.00	50.00
Southern Care Veterinary Hospital	5,077.60	2,349.20
southern Global Refrigeration	0.00	1,022.00
Specialties, inc	342.77	251.27
SteadPoint	3,254.00	2,317.00
Stericycle, Inc.	522,78	498.84
Stewart & Wheeler, P.C.	1,975.00	1,800.00
Sue King-Marachaik	0.00	55.00
Suzanne Kelly	0.00	1,122.84
Tammy Fleenor	50,00	0.00
Tammy Jones	50.00	0.00
Teddy Markham	2,000.00	0.00
Tennessee Secretary of State	0.00	20.95
The Cincinnati insurance Company	0.00	1,298,00
The Mail Station	0.00	402.21
The Tilted Tulip Flower Shop	142.6B	0.00
Tine Gardner	50.00	0.00
Town & Country Lock & Key	85.00	0.00
Tracey Ramsey	110.00	0.00
Tractor Supply Credit Plan	6.450.75	7,799,20
Tracy Fine	0.00	105.00
Tracy Mutter	0.00	50,00
Tyler Mead	50.00	0.00
Uline	0.00	187.73
United Health Care	308.18	1,992.07
United States Treasury	1,800,00	0.00
Vortech Pharmaceuticals LTD	700.93	0.00
Wade Luke Plumbing	875.00	0.00
Wal-Mart Community	2.013.81	3,645,13
Wanda Nobie	0.00	50.00
Wayne R. Stambaugh, ATTY.	0.00	600.00
White Pine Veterinary Practice	131,00	190.00
Zoetis	6,465.04	5,363.94
DTAL	219,526.50	125,661.95

## Morristown-Hamblen Humane Society, Inc. Profit & Loss

December 2019

	Dec 19	Dec 18
Ordinary Income/Expense		
Income		
4000 · Adoption		
4001 · Fees	2,052.00	4,703.00
4002 · Refunds	-90.00	-235.00
4004 · Adoption - Pet Sense	0.00	195.00
Total 4000 · Adoption	1,962.00	4,663.00
4003 - Medical Fee	10.00	240.00
4005 - After Hours Pick-up Charge	0.00	100.00
4008 - Microchip Fee	730.00	610.00
4009 - Dog-Cat Sponsorship	0.00	240.00
4015 - Animal Pickups - Vet	0.00	140.00
4020 - Boarding Fees	0.00	220.00
4030 - Citations	0.00	326.00
4040 - Donations		
4041 - Donations - AJ Fund	0.00	863,00
4042 - Building Fund	-19,867,00	1,150.00
4045 - Memorial	150.00	25.00
4048 · Rescue	0.00	85.00
4050 · Donations - Food	0.00	100.00
4051 · Donations - Undesignated	3,954.00	4,662.00
4040 · Donations - Other	905,00	925.00
Total 4040 · Donations	-14,858.00	7,810.00
4060 · Euthanasia Fees	245.00	80.00
4061 · Animal Disposal Fee	20.00	25.00
4100 · Fundraising		
4117 · Donation Boxes	0.00	22.99
Total 4100 - Fundralsing	0.00	22,99
4135 - T-shirts Income	32.00	90,00
4200 · Funds - City of Morristown	11,490.00	11,490.00
4210 · Funds - Hamblen County	12,500.00	12,500.00
4250 · Membership Fees	70.00	105.00
4270 - Rables Vaccination Deposit	26.00	72.00
4280 - Rectairn Fee	200.00	275.00
4290 · Surrender Fee	240.00	535.00
4300 · Spay / Neuter		
4301 · Spay / Neuter Deposit	1,300,00	550.00
4302 - Spay / Neuter Refund	-305,00	-110,00
Total 4390 · Spay / Neuter	995,00	440.00
Total Income	13,662,00	39,983.99
Gross Profit	13,662.00	39,983,99
Expense		
6000 · Payroll Expense		
6010 - ACO	3,358.17	5,306.88
6020 - Admin	2,846.16	2,692,32
6030 - Office	3,785.83	5,391.15
6040 · Kennel	1,453.71	1,884.19
6100 · Payroll Tax Expense	883.74	1,236,27
6000 · Payroll Expense - Other	-72.95	0.00
Total 6000 - Payroll Expense	12,254,66	16,510,81
6400 · New Location	<b>ል</b> ስ ስጠ	0.00
6511 - Repairs & Maintenance New Bidg	40.00	0.00
Total 6400 · New Location	40.00	0.00

## Morristown-Hamblen Humane Society, Inc. Profit & Loss

December 2019

	Dec 19	Dec 18
5500 · MonthlyExpenses for New Shelter		
6502 · Utilities Electric N	795.08	167.00
6503 - Security Light	19.41	0.00
6504 - Garbage Fee	15.00	0.00
6505 - Metered Water	57.06	0.00
6506 · Sewage Fee	258.45	0.00
Total 6500 - MonthlyExpenses for New Shelter	1,143.00	167.00
7000 - Advertising	0.00	157.05
020 · Animai Care		
7021 · Animai Care Supplies	88.74	593.68
7024 · Kitty Litter	358.32	0.00
Total 7020 - Animal Care	447.06	593.68
7030 · Bank Charges	114.43	139.39
'050 · Communications		
7052 · Ceil Phone	229.04	237.64
7053 - Internet Service	24.98	24.98
7054 · Telephone	72.00	77.37
7058 - Television	0.00	5.00
Total 7050 - Communications	326.02	344.99
7070 - Dues & Subscriptions	507.05	45.00
7080 · Equipment / Tools	107.68	0.00
110 - Insurance		
7114 · Group Medical	638.33	-129.90
7115 - Liability Insurance	569.00	893,75
7117 - Workmen's Comp	2,126.00	331.00
Total 7110 - Insurance	3,333.33	1,094.85
7120 · Landfill Fees	59.66	0.00
130 - Legal Fees	0,00	1,800.00
140 - License & Fees	0.00	731.00
150 - Meals		
7152 · Inmates	395.25	556.97
Total 7150 · Meals	395.25	556.97
7159 - Medicine / Medical		
7160 · Medicine / Medical Supplies	1,939.39	1,775.47
7159 - Medicine / Medical - Other	0.00	83.14
otal 7159 - Medicine / Medical	1,939.39	1,858.61
169 · Microchip		4 500 40
7170 · Microchip Supplies	0.00	1,508.49
7171 - Reimbursement	0.00	30.00
otel 7169 - Microchip	0.00	1,538.49
220 · Postage	60.19	235.00
230 · Repairs & Maintenance 7231 · Equipment	13.47	439.54
Fotal 7230 - Repairs & Maintenance	13.47	439.54
240 - Supplies		
	07.00	4 000 00
7242 · Cleaning	27.90	1,909.36

## Morristown-Hamblen Humane Society, Inc. Profit & Loss

December 2019

7252 - Taxee & Fees   15,24   7260 - Transportation   7261 - Fuel   0.00   1,205.80     7263 - Repair & Maintenance   51.60   113.10     7260 - Transportation - Other   0.00   35.00     Total 7260 - Transportation   51.60   1.31     7270 - Uniforms   0.00   1,048.00     7281 - Electric   0.00   1,048.00     7283 - Other Electric   0.00   190.06     7284 - Garbage Fee   0.00   190.06     Total 7280 - Utilities   370.28   1.64     7300 - Veterinary Fees   7310 - Regular Vet Fees   2,374.73   222.15     7315 - Veterinary Fees Rables Certific   193.00   62.00     7316 - Spay & Neuter   901.00   1,535.00     7317 - TNR Spay & Neuter   0.00   0.00     7300 - Veterinary Fees - Other   0.00   33.00     Total 7300 - Veterinary Fees - Other   0.00   33.00     Total 7300 - Veterinary Fees - Other   0.00   33.00     Total Expense   25,754.24   35.16     Net Ordinary Income   0.00   1.00     Other Expense   0.00   2.00     Other Expense   5555 - Contract Labor   0.00   2.50     Total Other Expense   0.00		Dec 19	Dec 18
7244 · Kennel Supplies Other         62.86         214.26           Total 7240 · Supplies         132.86         284.28           Total 7240 · Supplies         1,107.20         2,98           7262 · Taxes & Fees         15.24         1           7260 · Transportation         0.00         1,205.80           7283 · Repair & Maintenance         51.60         113.10           7280 · Transportation · Other         0.00         35.00           Total 7260 · Transportation         51.60         1,33           7270 · Uniforms         0.00         46           7280 · Otilities         0.00         1,046.00           7281 · Electric         0.00         1,046.00           7283 · Gas         370.28         410.81           7284 · Garbage Fee         0.00         190.06           Total 7280 · Utilities         370.28         1,64           7300 · Veterinary Fees         2,374.73         222.15           7310 · Regular Vet Fees         2,374.73         222.15           7310 · Regular Vet Fees         2,374.73         222.15           7310 · Veterinary Fees Rables Certific         193.00         50.00           7310 · TNR Spay & Neuter         0.00         0.00           7300 · Veter	7244 - Kennel Supplies		
Total 7244 · Kennel Supplies         132.86         284.28           Total 7240 · Supplies         1,107.20         2,98           7262 · Taxes & Fees         15.24         17260 · Transportation           7260 · Transportation         0.00         1,205.80           7263 · Repair & Maintenance         51.60         113.10           7260 · Transportation · Other         0.00         35.00           Total 7260 · Transportation         51.60         1,33           7270 · Uniforms         0.00         46           7280 · Utilities         30.00         1,046.00           7283 · Gas         370.28         410.81           7284 · Electric         0.00         190.06           Total 7280 · Utilities         370.28         164           7300 · Veterinary Fees         2.374.73         222.15           7310 · Regular Vet Feea         2.374.73         222.15           7315 · Veterinary Fees Rables Certific         193.00         52.00           7317 · TNR Spay & Neuter         901.00         1,535.00           7300 · Veterinary Fees - Other         0.00         33.00           Total 7300 · Veterinary Fees - Other         0.00         33.00           Total Expense         25,754.24         35.16			
Total 7240 - Supplies	7244 · Kennel Supplies - Other	62.86	214.26
7252 - Taxee & Fees         15.24           7260 - Transportation         0.00         1,205.80           7263 - Repair & Maintenance         51.60         113.10           7260 - Transportation - Other         0.00         35.00           Total 7260 - Transportation         51.60         1,33           7270 - Uniforms         0.00         46           7280 - Utilities         0.00         1,048.00           7281 - Electric         0.00         1,048.00           7283 - Oas         370.28         410.81           7284 - Garbage Fee         0.00         190.06           Total 7280 - Utilities         370.28         1,64           7300 - Veterinary Fees         2,374.73         222.15           7315 - Veterinary Fees Rables Certific         193.00         62.00           7316 - Spay & Neuter         901.00         1,535.00           7317 - TNR Spay & Neuter         0.00         0.00           7300 - Veterinary Fees - Other         0.00         33.00           Total 7300 - Veterinary Fees         3,468.73         1,84           7600 - Fundrateing Expense         25,754.24         35.16           Net Ordinary Income         -12,092.24         4,81           Other Income	Total 7244 · Kennei Supplies	132.86	284.26
7260 - Transportation         0.00         1,205.80           7263 - Repair & Maintenance         51.60         113.10           7260 - Transportation - Other         0.00         35.00           Total 7260 - Transportation         51.60         1,35           7270 - Uniforms         0.00         46           7280 - Utilities         0.00         1,048.00           7281 - Electric         0.00         1,048.00           7283 - Gas         370.28         410.81           7284 - Garbage Fee         0.00         190.06           Total 7280 - Utilities         370.28         1.64           7300 - Veterinary Fees         2,374.73         222.15           7315 - Veterinary Fees Rables Certific         193.00         62.00           7316 - Spay & Neuter         901.00         1,535.00           7317 - TNR Spay & Neuter         0.00         0.00           7300 - Veterinary Fees - Other         0.00         33.00           Total 7300 - Veterinary Fees - Other         0.00         53           Total Expense         25,754.24         35.16           Net Ordinary Income         -12.092.24         4,81           Other Income/Expense         0.00         1           Other Income <td>Total 7240 · Supplies</td> <td>1,107.20</td> <td>2,998.90</td>	Total 7240 · Supplies	1,107.20	2,998.90
7261 · Fuel         0.00         1,205.80           7263 · Repair & Maintenance         51.60         113.10           7260 · Transportation - Other         0.00         35.00           Total 7260 · Transportation         51.60         1,33           7270 · Uniforms         0.00         46           7280 · Utilities         0.00         1,048.00           7281 · Electric         0.00         190.06           7283 · Gas         370.28         410.81           7284 · Garbage Fee         0.00         190.06           Total 7280 · Utilities         370.28         1,64           7300 · Veterinary Fees         2,374.73         222.15           7310 · Regular Vet Fees         2,374.73         222.15           7315 · Veterinary Fees Rables Certific         193.00         52.00           7316 · Spay & Neuter         0.00         0.00           7300 · Veterinary Fees - Other         0.00         33.00           Total 7300 · Veterinary Fees - Other         0.00         33.00           Total 7300 · Veterinary Fees - Other         0.00         53           Total Expense         0.00         53           Other Income         -12.092.24         4.81           Other Income	7252 · Taxes & Fees	15.24	10.60
7263 · Repair & Maintenance         51.60         113.10           7260 · Transportation · Other         0.00         35.00           Total 7260 · Transportation         51.60         1.33           7270 · Uniforms         0.00         46           7280 · Utilities         0.00         1,048.00           7281 · Electric         0.00         1,048.00           7283 · Gas         370.28         410.81           7284 · Garbage Fee         0.00         190.06           Total 7280 · Utilities         370.28         1.64           7300 · Veterinary Fees         2,374.73         222.15           7315 · Veterinary Fees         2,374.73         222.15           7315 · Veterinary Fees Rables Certific         193.00         52.00           7317 · TNR Spay & Neuter         0.00         0.00           7300 · Veterinary Fees - Other         0.00         33.00           Total 7300 · Veterinary Fees - Other         0.00         63           Total Expense         25,754.24         35,16           Net Ordinary Income         -12.092.24         4,81           Other Income         0.00         1           Total Other income         0.00         1           Other Expense         0	= · · · · · · · · · · · · · · · · · · ·		
Total 7260 - Transportation - Other   0.00   35.00	7261 · Fuel	0.00	1,205.80
Total 7260 · Transportation         51.60         1,33           7270 · Uniforms         0.00         46           7280 · Utilities         0.00         1,048.00           7281 · Electric         0.00         1,048.00           7282 · Gas         370.28         410.81           7284 · Garbage Fee         0.00         190.06           Total 7280 · Utilities         370.28         1,64           7300 · Veterinary Fees         2,374.73         222.15           7310 · Regular Vet Fees         2,374.73         222.15           7315 · Veterinary Fees Rables Certific         193.00         52.00           7316 · Spay & Neuter         0.00         0.00           7317 · TNR Spay & Neuter         0.00         0.00           7300 · Veterinary Fees - Other         0.00         33.00           Total 7300 · Veterinary Fees         0.00         65           Total Expense         0.00         65           Total Expense         25,754.24         35,16           Net Ordinary Income         -12,092.24         4,81           Other Income         0.00         1           Total Other Income         0.00         1           Other Expense         0.00         25 <td>7263 · Repair &amp; Maintenance</td> <td>51.60</td> <td>113.10</td>	7263 · Repair & Maintenance	51.60	113.10
7270 · Unifforms         0.00         46           7280 · Utilities         0.00         1,048.00           7281 · Garbage Fee         0.00         190.06           7284 · Garbage Fee         0.00         190.06           Total 7280 · Utilities         370.28         410.81           7300 · Veterinary Fees         370.28         1,64           7300 · Veterinary Fees         2,374.73         222.15           7315 · Veterinary Fees Rables Certific         193.00         52.00           7316 · Spay & Neuter         901.00         1,535.00           7317 · TNR Spay & Neuter         0.00         0.00           7300 · Veterinary Fees - Other         0.00         33.00           Total 7300 · Veterinary Fees - Other         0.00         33.00           Total Expense         0.00         63           Total Expense         25,754.24         35,16           Net Ordinary Income         -12.092.24         4,81           Other Income         0.00         1           Total Other Income         0.00         1           Other Expense         0.00         25           Total Other Expense         0.00         25           Total Other Expense         0.00         25	7260 - Transportation - Other	0.00	35.00
7280 · Utilities         0.00         1,048.00           7283 · Gas         370.28         410.81           7284 · Garbage Fee         0.00         190.06           Total 7280 · Utilities         370.28         1,64           7300 · Veterinary Fees         2,374.73         222.15           7315 · Regular Vet Fees         2,374.73         222.15           7315 · Veterinary Fees Rables Certific         193.00         52.00           7316 · Spay & Neuter         901.00         1,535.00           7317 · TNR Spay & Neuter         0.00         0.00           7300 · Veterinary Fees - Other         0.00         33.00           Total 7300 · Veterinary Fees - Other         0.00         63           7600 · Fundratising Expense         0.00         63           Total Expense         25,754.24         35,16           Net Ordinary Income         -12,092.24         4,81           Other Income         0.00         1           0ther Income         0.00         1           Other Income         0.00         1           Other Expense         5555 · Contract Labor         0.00         25           Total Other Expense         0.00         25	Total 7260 · Transportation	51.60	1,353.90
7281 - Electric         0.00         1,048.00           7283 - Gas         370.28         410.81           7284 - Garbage Fee         0.00         1890.06           Total 7280 - Utilities         370.28         1,64           7300 - Veterinary Fees         370.28         1,64           7300 - Veterinary Fees         2,374.73         222.15           7315 - Veterinary Fees Rables Certific         193.00         52.00           7316 - Spay & Neuter         901.00         1,535.00           7317 - TNR Spay & Neuter         0.00         0.00           7300 - Veterinary Fees - Other         0.00         33.00           Total 7300 - Veterinary Fees - Other         0.00         63           Total Expense         0.00         63           Total Expense         0.00         63           Net Ordinary Income         -12.092.24         4,81           Other Income/Expense         0.00         1           Other Income         0.00         1           Total Other Income         0.00         1           Other Expense         5655 - Contract Labor         0.00         25           Total Other Expense         0.00         25	7270 · Uniforms	0.00	468.62
7283 - Gas       370.28       410.81         7284 - Garbage Fee       0.00       190.06         Total 7280 - Utilities       370.28       1,64         7300 - Veterinary Fees       2,374.73       222.15         7315 - Veterinary Fees Rables Certific       193.00       52.00         7316 - Spay & Neuter       901.00       1,535.00         7317 - TNR Spay & Neuter       0.00       0.00         7300 - Veterinary Fees - Other       0.00       33.00         Total 7300 - Veterinary Fees       3,468.73       1,84         7800 - Fundrataing Expense       0.00       63         Total Expense       25,754.24       35,16         Net Ordinary Income       -12.092.24       4,81         Other Income/Expense       0.00       1         Other Income       0.00       1         Total Other Income       0.00       1         Other Expense       5555 - Contract Labor       0.00       25         Total Other Expense       0.00       25			
7284 · Garbage Fee       0.00       190.06         Total 7280 · Utilities       370.28       1,64         7300 · Veterinary Fees       2,374.73       222.15         7315 · Veterinary Fees Rables Certific       193.00       52.00         7316 · Spay & Neuter       901.00       1,535.00         7317 · TNR Spsy & Neuter       0.00       0.00         7300 · Veterinary Fees - Other       0.00       33.00         Total 7300 · Veterinary Fees       3,468.73       1,84         7600 · Fundraleing Expense       0.00       63         Total Expense       25,754.24       35,16         Net Ordinary Income       -12,092.24       4,81         Other Income/Expense       0.00       1         Other Income       0.00       1         Total Other Income       0.00       1         Other Expense       5555 · Contract Labor       0.00       25         Total Other Expense       0.00       25			•
Total 7280 · Utilities       370.28       1,64         7300 · Veterinary Fees       2,374.73       222.15         7315 · Veterinary Fees Rables Certific       193.00       52.00         7316 · Spay & Neuter       901.00       1,535.00         7317 · TNR Spay & Neuter       0.00       0.00         7300 · Veterinary Fees - Other       0.00       33.00         Total 7300 · Veterinary Fees       3,468.73       1,84         7600 · Fundrateing Expense       0.00       63         Total Expense       25,754.24       35,16         Net Ordinary Income       -12,092.24       4,81         Other Income/Expense       0.00       1         Other Income       0.00       1         Total Other Income       0.00       1         Other Expense       5555 · Contract Labor       0.00       25         Total Other Expense       0.00       25			
7300 · Veterinary Fees       2,374.73       222.15         7310 · Regular Vet Fees       2,374.73       222.15         7315 · Veterinary Fees Rables Certific       193.00       52.00         7316 · Spay & Neuter       901.00       1,535.00         7317 · TNR Spay & Neuter       0.00       0.00         7300 · Veterinary Fees - Other       0.00       33.00         Total 7300 · Veterinary Fees       3,468.73       1,84         7600 · Fundralsing Expense       0.00       63         Total Expense       25,754.24       35,16         Net Ordinary Income       -12,092.24       4,81         Other Income/Expense       0.00       1         Other Income       0.00       1         Total Other Income       0.00       1         Other Expense       0.00       25         Total Other Expense       0.00       25         Total Other Expense       0.00       25	7284 · Garbage Fee	0.00	190.06
7310 · Regular Vet Fees       2,374.73       222.15         7315 · Veterinary Fees Rables Certific       193.00       52.00         7316 · Spay & Neuter       901.00       1,535.00         7317 · TNR Spay & Neuter       0.00       0.00         7300 · Veterinary Fees - Other       0.00       33.00         Total 7300 · Veterinary Fees       3,468.73       1,84         7800 · Fundrateing Expense       0.00       53         Total Expense       25,754.24       35,16         Net Ordinary Income       -12,092.24       4,81         Other Income/Expense       0.00       1         Other Income       0.00       1         Total Other Income       0.00       1         Other Expense       0.00       25         Total Other Expense       0.00       25         Total Other Expense       0.00       25	Total 7280 · Utilities	370,28	1,646,87
7315 - Veterinary Fees Rables Certific   193.00   52.00   7316 - Spay & Neuter   901.00   1,535.00     7317 - TNR Spay & Neuter   0.00   0.00   0.00   7300 - Veterinary Fees - Other   0.00   33.00     7560 - Fundraleing Expense   0.00   63     7600 - Fundraleing Expense   0.00   63     7560 - Fundraleing Expense   25,754.24   35,16     7600 - Fundraleing Expense   0.00   63     7560 - Fundraleing Expense   0.00   0.00   1   7560 - Fundraleing Expense   0.00   25   7560 - Fundraleing Exp	7300 · Veterinary Fees		
7316 - Spay & Neuter       901.00       1,535.00         7317 - TNR Spay & Neuter       0.00       0.00         7300 - Veterinary Fees - Other       0.00       33.00         Total 7300 - Veterinary Fees       3,468.73       1,84         7600 - Fundralsing Expense       0.00       63         Total Expense       25,754.24       35,16         Net Ordinary Income       -12,092.24       4,81         Other Income/Expense       0.00       1         Other Income       0.00       1         Total Other Income       0.00       1         Other Expense       5655 - Contract Labor       0.00       25         Total Other Expense       0.00       25			
7317 · TNR Spay & Neuter       0.00       0.00         7300 · Vaterinary Fees - Other       0.00       33.00         Total 7300 · Veterinary Fees       3,468.73       1,84         7600 · Fundraising Expense       0.00       53         Total Expense       25,754.24       35,16         Net Ordinary Income       -12,092.24       4,81         Other Income/Expense       0.00       1         Other Income       0.00       1         Total Other Income       0.00       1         Other Expense       5555 · Contract Labor       0.00       25         Total Other Expense       0.00       25	<del>_</del>		
7300 · Veterinary Fees - Other         0.00         33.00           Total 7300 · Veterinary Fees         3,468.73         1,84           7600 · Fundraleing Expense         0.00         63           Total Expense         25,754.24         35,16           Net Ordinary Income         -12,092.24         4,81           Other Income         0.00         1           Other Income         0.00         1           Total Other Income         0.00         1           Other Expense         5555 · Contract Labor         0.00         25           Total Other Expense         0.00         25	7316 · Spay & Neuter	901.00	1,535,00
Total 7300 - Veterinary Fees       3,468.73       1,84         7800 - Fundrateing Expense       0.00       83         Total Expense       25,754.24       35,16         Net Ordinary Income       -12,092.24       4,81         Other Income       0.00       1         Total Other Income       0.00       1         Other Expense       5555 - Contract Labor       0.00       25         Total Other Expense       0.00       25	7317 · TNR Spay & Neuter	0.00	0.00
7600 · Fundraleing Expense         0.00         53           Total Expense         25,754.24         35,16           Net Ordinary Income         -12,092.24         4,81           Other Income/Expense         0         0         1           Other Income         0.00         1           Total Other Income         0.00         1           Other Expense         0.00         25           Total Other Expense         0.00         25           Total Other Expense         0.00         25	7300 · Veterinary Fees - Other	0.00	33.00
Total Expense         25,754.24         35,16           Net Ordinary Income         -12,092.24         4,81           Other Income         0.00         1           Total Other Income         0.00         1           Other Expense         5555 · Contract Labor         0.00         25           Total Other Expense         0.00         25	Total 7300 · Veterinary Fees	3,468.73	1,842.15
Net Ordinary Income         -12,092.24         4,81           Other Income/Expense         0ther Income         0.00         1           Total Other Income         0.00         1           Other Expense         5555 ⋅ Contract Labor         0.00         25           Total Other Expense         0.00         25	7600 · Fundralsing Expense	0.00	635.00
Other Income/Expense         0.00         1           Other Income         0.00         1           Total Other Income         0.00         1           Other Expense         0.00         25           Total Other Expense         0.00         25	Total Expense	25,754.24	35,168.42
Other Income         0.00         1           8050 · Interest Income         0.00         1           Total Other Income         0.00         1           Other Expense         0.00         25           Total Other Expense         0.00         25	Net Ordinary Income	-12,092.24	4,815.57
8050 · Interest Income         0.00         1           Total Other Income         0.00         1           Other Expense         5555 · Contract Labor         0.00         25           Total Other Expense         0.00         25	Other Income/Expense		
Total Other Income         0.00         1           Other Expense         5555 · Contract Labor         0.00         25           Total Other Expense         0.00         25		0.50	45.44
Other Expense         0.00         25           5555 • Contract Labor         0.00         25           Total Other Expense         0.00         25	8050 · Interest Income	0.00	15.44
5555 · Contract Labor         0.00         25           Total Other Expense         0.00         25	Total Other Income	0.00	15,44
Total Other Expense 0.00 25		ስ ሰብ	250.00
Net Other Income 0.00 -23	Total Other Expense	<u> </u>	250.00
	Net Other Income	0.00	-234.58
Net Income -12,092.24 4,58	Net Income	-12,092.24	4,581.01

## Morristown-Hamblen Humane Society, Inc. Profit & Loss

	Jul - Dec 19	Jul - Dec 18
Ordinary Income/Expense		
Income		
4000 · Adoption		
4001 · Fees	19,607.00	13,708.00
4002 · Refunds	-580.00	-280.00
4004 · Adoption - Pet Sense	0.00	695.00
4007 - Adoption - Puppy	0,00	5,440.00
4000 - Adoption - Other	-10.00	4,045.00
Total 4000 · Adoption	19,017.00	23,608.00
4003 - Medical Fee	107.00	1,137.00
4005 - After Hours Pick-up Charge	100.00	350.00
4008 - Microchip Fee	3,950.00	3,245.00
4009 - Dog-Cat Sponsorship	85.00	340.00
4015 - Animal Pickups - Vet	600.00	960.00
4020 - Boarding Fees	135.00	1,891.00
4030 - Citations	2,435.20	2,425,90
4040 - Donations		
4041 · Donations - AJ Fund	60.00	1,506.94
4042 · Building Fund	-99,867,00	3,560.00
4045 · Mamorial	325,00	550,00
4046 - Network for Good	0.00	1,405.00
4048 · Rescue	0.00	755.00
4050 · Donations - Food	0.00	100.00
4051 - Donations - Undesignated	17,742.95	4,672.00
4040 · Donations - Other	3,615.81	8,796.04
Total 4040 · Donations	-78,123.24	21,344.98
4060 · Euthanasia Fees	1.005.00	320.00
4061 - Animal Disposal Fee	210.00	453.00
4100 - Fundraising		
4117 · Donation Boxes	1,158.02	1,086.08
Total 4100 · Fundralsing	1,158.02	1,086.08
4135 · T-shirts income	1,521.06	570.00
4136 · Pet Sense Red Box	0.00	275.97
4200 · Funds - City of Morristown	168,940.00	68,940.00
4210 - Funds - Hambien County	75,000.00	75,000.00
4250 · Membership Fees	605.00	1,120.00
4250 · Miscellaneous Income	0,00	80,00
4261 · Vet Treatment	0.00	870.00
4270 · Rabies Vaccination Deposit	364.00	527.00
4280 - Recialm Fee	2,416,50	1,841,00
4290 · Surrender Fee	2,230.00	1,670.00
4300 - Spay / Neuter		
	5,425.00	3,875.00
4302 - Spay / Neuter Refund	-1,900.00	-810.00
4300 - Spay / Neuter - Other	0,00	50.00
Total 4300 - Spay / Neuter	3,525.00	3,115.00
4400 · Frozen Cats	424.00	248.00
Total Income	205,704.54	211,417.93
Gross Profit	205,704.54	211,417.93
Expense		
Professional Fee	0.00	24,996.00
4290 · Surrender Fee 4300 · Spay / Neuter 4301 · Spay / Neuter Deposit 4302 · Spay / Neuter Refund 4300 · Spay / Neuter - Other  Total 4300 · Spay / Neuter  4400 · Frozen Cats  Total Income  Gross Profit  Expense	2,230.00 5,425.00 -1,900.00 0,00 3,525.00 424.00 205.704.54 205,704.54	1,670.0 3,875.00 -810.00 50.00 3,115.0 248.0 211,417.9

## Morristown-Hamblen Humane Society, Inc. Profit & Loss

_	Jul - Dec 19	Jul - Dec 18
6000 · Payroll Expense		
6010 ACO	25,310.94	32,838.03
6020 - Admin	17,788.50	18,980,85
6030 · Office	33,477.91	30,788,32
6040 · Kennei	9.697.15	25,045.04
6100 · Payroli Tax Expense	6,688.49	8.570.29
6000 · Payroll Expense - Other	-72.95	0,00
Total 6000 - Payroll Expense	92,890.04	116,222.53
8400 - New Location		
6511 · Repairs & Maintenance New Bidg	1,038.72	820.00
Total 6400 - New Location	1,038.72	820.00
500 · MonthlyExpenses for New Shelter		
6501 · Utilities Gas	204.57	0.00
6502 · Utilities Electric N	7.876.06	519.70
6503 · Security Light	116,71	78.3 <b>3</b>
6504 · Garbage Fee	90.00	423,23
	469.93	81.42
6505 · Metered Water		
6506 · Sewage Fee	674.20	67.50
6507 - Utility Service Charge	59.18	23.93
Fotal 6500 · MonthlyExpenses for New Shelter	9,490.65	1,194.11
000 · Advertising		
7002 - Newspaper	75.15	0.00
7000 - Advertising - Other	0.00	1,165.73
Total 7000 - Advertising	75.15	1,165.73
7010 - Alarm Monitoring	220.00	424.66
7020 - Animal Care		
7021 · Animal Care Supplies	4,754.22	1,303.06
7023 - Animal Care Cat Food	0,00	13,96
7024 · Kitty Litter	2,013.09	837.27
7020 · Animal Care - Other	692.15	0.00
otal 7020 - Animal Care	7,459.48	2,154.29
7030 - Bank Charges	860.67	620.13
7040 · Bookkeeping & Audit	1,975.00	0.00
050 · Communications		
7051 · ACO Radios	0.00	546.55
7052 · Cell Phone	1,374.54	989.96
7053 · Internet Service	149.88	140.50
7054 · Telephone	<b>434</b> ,11	396.66
7058 - Television	0,00	15.00
otal 7050 · Communications	1,958.53	2,088.67
070 - Dues & Subscriptions	507.05	538.88
'080 · Equipment / Tools	107.68	0.00
'090 · Food - Animal	0,00	6,766.63
110 · Insurance		3,, 3-,, 3
7112 - Auto	0.00	-2,070.00
7113 - D&O Liability	0.00	1,298.00
7114 - Group Medical	576.62	1,671.42
7115 · Liability Insurance	3.444.00	4,980.13
7117 · Workmen's Comp	3,254.00	2,317.00
7127 · Group Life	0.00	75,42
7110 · Insurance - Other	0.00	407.75

## Morristown-Hamblen Humane Society, Inc. Profit & Loss

	Jul - Dec 19	Jul - Dec 18
7120 · Landfill Fees		
7121 · TiDi Dumpster	0,00	348.34
7121A - Landfill Fees - Animal Burial 7120 - Landfill Fees - Other	0.00 155.43	49.02 72.54
Total 7120 - Landfill Fees	155.43	467.90
7122 - Group Dental/Vision	0.00	170.98
7130 - Legal Fees 7140 - License & Fees	0.00 110.00	2, <b>40</b> 0. <b>00</b> 751.95
7150 · Moais	110.00	751.65
7152 - Inmates	3,517.06	3,748.04
Total 7150 · Meals	3,517.06	3,748.04
7159 · Medicine / Medical		
7160 - Medicine / Medical Supplies	14,053,94	8,113.90
7159 - Medicine / Medical - Other	0.00	498.84
Total 7159 - Medicine / Medical	14,053.94	8,612.74
7169 · Microchip		
7170 · Microchip Supplies	4,933.80	4,515.48
7171 · Reimbursement 7169 · Microchip - Other	29.97 0.00	40.00 -360.01
•		<del></del>
Total 7169 · Microchip	4,963.77	4,195.47
7180 - Miscellaneous	20.00	0,00
7200 - Postage and Shipping	0.00	729.81 0.00
7210 · Penalties & Late Foes 7220 · Postage	1,800,00 813,54	392.40
7230 - Repairs & Maintenance	015.54	302.40
7231 · Equipment	1,337.59	2,030.88
7232 - Property	225.00	9 <b>27</b> .20
7230 · Repairs & Maintenance - Other	6.00	64.95
Total 7230 · Repairs & Maintenance	1,568.59	3,023.03
7240 - Supplies	<b>-</b> 40	405.00
7241 · ACO Supplies	7.49 3.090.72	135.88 4.750.64
7242 · Cleaning 7243 · Office	5,090.72	4,750.04
7240a - Shipping Expense	0.00	50.00
7243 - Office - Other	2,770.52	1,806.04
Total 7243 · Office	2,770.52	1,856.04
7244 - Kennet Supplies		
7244a · Pest Control	280.00	420.00
7244 - Kennel Supplies - Other	162.86	760.95
Total 7244 · Kennel Supplies	<b>442.8</b> 6	1,180.95
7245 - Condiments	0.00	359.75
7240 · Supplies - Other	2,000.00	392.81
Total 7240 - Supplies	8,311.59	8,676.05
7250 - Taxes		
7251 · Property Tax	3,545.32	180.63
Total 7250 - Taxes	3,545.32	180.63
7252 · Taxes & Fees	265.20	381.80
7255 - Training / Education	835,17	0.00

## Morristown-Hamblen Humane Society, Inc. Profit & Loss

	Jul - Dec 19	Jul - Dec 18
7260 · Transportation		
7261 · Fuel		
Fuel- ACO Truck	0.00	2,710.30
7261 - Fuel - Other	4,057.94	2,665.41
Total 7261 · Fuel	4,057.94	5,375.71
7263 · Repair & Maintenance	453.17	1,314,64
7260 - Transportation - Other	0.00	35.00
Total 7260 - Transportation	4,511.11	8,725.35
7270 · Uniforms	381.00	468.62
7280 · Utilities 7281 · Electric	0.00	£ 142 A2
	0.00	5,143.03
7282 · Utilities Security light		50.00
7283 · Gas	518.47	1,226.84
7284 · Garbage Fee	950.30	538.40
7280 · Utilities - Other	0.00	237.14
Total 7280 - Utilities	1,468.77	7,193.41
7300 · Veterinary Fees		
7310 - Regular Vet Fees	6,240,54	9,449.24
7315 · Veterinary Fees Rables Certific	560,31	175.00
7316 - Spay & Neuter	8,692.20	2,891.00
7317 - TNR Spay & Neuter	0.00	0.00
7318 · Cruelty Case	490,00	0.00
7320 · Special Medical	0.00	40.30
7300 - Veterinary Fees - Other	0,00	33.00
Total 7300 · Veterinary Fees	15,983.05	12,588.54
7304 - Claw & Paw 4 The Cause Mobile	839.00	950.00
7600 · Fundralsing Expense		
7635 · T-shirt Expenses	1,133.56	718.00
7600 · Fundralsing Expense - Other	1,166,42	635.00
Total 7600 · Fundralsing Expense	2,299,98	1,353,00
Total Expense	189,100.09	228,681.07
Net Ordinary Income	16,604.45	-17,263.14
Other Income/Expense		
Other Income		
8050 · Interest Income	0.00	103.96
Total Other Income	0.00	103.96
Other Expense		
5555 · Contract Labor	0.00	10,486.00
9010 · Rescue Van Expenses		10,100.00
9011 - Rescue Van - Fuei	0.00	0.00
9012 · Rescue Van - R/M	0.00	0.00
Total 9010 · Rescue Van Expenses	0.00	0.00
Total Other Expense	0.00	10,466.00
Net Other Income	0.00	-10,362.04
let Income	16,604.45	-27,625.18

# HAMBLEN COUNTY CORONER STATISTICAL AND INFORMATIONAL REPORTS

June, 1991 through December 2019

By: Eddie R. Davis, Hamblen County Coroner

#### **Hamblen County Coroner**

P.O. Box 1479

Morristown, Tennessee 37816-1479
Phones (423) Office/Home 581-6229 Fax 289-1262 Cell 312-6322

February 26, 2020

I have served as Coroner of Hamblen County since May of 1991. I am constantly puzzled, concerned and worried about the family, friends and neighbors we loose to Suicide and Drug Overdoses weekly. Yes, I believe drug abuse and suicide touches almost every family, count yourself very lucky if your family has not suffered through the pain! My extended family has been touched five times with two suicides and three over doses! All five were drug related.

This is an attempt to draw attention to, and hopefully some education and cause thought to the horrible loss of life and the damage and pain caused to their families and friends. This is an annual hurt-full endeavor for me to reopen memories and pains I felt for the victims and their survivors at the times of their death as I have reviewed over Ten-Thousand confidential records of the Hamblen County Coroner's Office and the Hamblen County Deaths my office has dealt with in the past twenty-nine years. Thank God my wife Betty helped me or I might need another three to six months to complete. I hope this effort will prevent at least one death and then it will all be worth while!

It is tough dealing with heartbreaks daily without it getting to you on various levels. I am often ask, "How do you do it?" and "Why don't you quit?" My reply is; It is a chance to help people at the worst time in their lives and if I can make it just a little easier for them, it is worth my time and pain. Somehow the Lord gave me the ability to hold someone's hand and deliver the devastating news that they have just lost a part of their life. And then, I guess, I compartmentalize the death and return to my family and am able to sleep. As long as I am able to do this confidently and the community wants me to serve, I will continue as Coroner.

On the following pages are statistics including which drugs cause the deaths! How many took their lives with a gun, hung themselves or died a slow suicide, by smoking themselves to death!

Pages 2 and 3 is the Hamblen County Coroner's Annual Report which records every Coroner Call that has occurred in Hamblen County since I began serving as Coroner.

Page 4 is a short report that lists TOTAL ANNUAL CALLS, TOTAL ANNUAL OVER DOSE DEATHS, and the NUMBER of CREMATION PERMITS issued by the Medical Examiner after the Coroner determines there is NOT a reason to deny the cremation request.

Pages 5 and 6 is the Report of Suicides and Over Dose Deaths in Hamblen County. This Report does not include Suicides and Over Doses of Hamblen County residents that their life's ended outside of Hamblen County.

Page 7 is titled: "What is a Tennessee Coroner?"

A growing statistic that is not included in this report are the unclaimed bodies of folks who do not have a relative on the earth. That number grew to eight (8) in 2019. When that happens, I contact the County Attorney who files a Petition in General Sessions Court which allow me to either bury or cremate their remains. In either case, I locate a minister to conduct a Christian grave side service for each individual at a grave site that I am able to find Churches or other cemeteries willing to allow the burial and then I find a means to open and close the grave under the supervision of a volunteer funeral director. The least I can do for these unfortunate soles is to provide them a Christian burial. If I can determine they are another religion other than Christian, I provide the appropriate service.

Please contact me at the numbers listed above with questions or comments.

Respectfully submitted,

Eddie R. Davis Hamblen County Coroner Page 1 of 7

## HAMBLEN COUNTY COONER'S ANNUAL STASTICS

|--|

	*1991	1992	1993	1994	1995	1996	1997	1998	1999	2000	2001	2002	2003	2004	2005	2006	2007	SUB-TOTAL
TOTAL CALLS				233	267	253	267	280	255	300	282	329	315	324	352	310	393	4730
TOTAL CALLS ATTENDED BY CORONE	123	223	224	149	186	170	189	171	180	196	204	245	233	237	232	184	219	3237
BY DEPUTY CORONER	106	177 48	159 65	84	81	83	78	109	75	104	78	84	89	87	120	132	174	1508
Autopsies Ordered	16	22	18	22	19	28	27	27	34	42	38	41	37	31	33	32	36	503
Toxicology Coroner Drawn	NA NA	NA	NA.	NA NA	NA	NA NA	NA NA	NA NA	NA	NA	NA	NA	NA	NA	NA	NA	8	8
**CAUSE OF DEATH	137	112	147	1974		70.11												
Heart Disease	56	101	110	116	117	103	97	104	96	118	108	112	107	110	127	109	132	1823
Cancer	24	34	44	36	48	67	69	71	64	85	73	82	87	83	79	74	80	1100
Brain Disease/Stroke	12	25	26	24	22	20	26	28	17	23	15	29	17	22	30	24	30	390
Respiratory Disease	7	14	3	12	14	12	19	15	22	17	21	29	18	19	22	16	30	290
Toxicity (Drug Abuse)	2	5	4	2	8	9	8	10	11	13	12	14	20	21	25	25	48	237
Accidential	9	13	10	17	21	15	13	10	14	21	10	17	18	11	16	15	14	244
Suicide	7	7	8	7	6	8	7	6	7	4	6	5	8	9	11	6	11	123
Sepsis	0	2	0	1	3	4	7	6	4	1	4	5	7	6	10	7	7	74
Renal Failure	1	1	1	5	2	2	3	7	1	4	5	7	5	7	7	8	13	79
Birth Defect	1	7	4	1	5	1	2	0	2	1	2	6	3	6	3		4	52
Liver Disease/Failure	0	2	3	2	5	4	3	2	1	2	4	2	3	2	1	5	7	48
Pulmonary Embolus	0	3	4	0	0	1	3	4	3	2	6	9	4	4	5		2	53
Gl Bleed	1	3	2	2	5	1	4	5	4	1	3	4	3	8	5		2	55
Homicide	2	2	0	2	3	1	4	6	3	1	4	4	9	3	2	2	2	50 12
Fire/Smoke Inhalation	0	0	0	0	4	1	0	1	2	1	1	0	0	1	0	<del></del>	0	
HIV/Aids	o	1	1	2	1	2	1	0	1	2	3	1	1	5	2	11_	2	26
Other	1	3	4	4	3	2	1	5	3	4	5	3	<del> </del>	. 7	<del></del>		9	74
Pending Autopsy/Tox	0	0	0	0	0	0	0	0	<u> </u>	0	0	0	0	0	0	0	0	0
AGES in Years:									ن			·			T:	,		T
0- 9	3	7	6	2	8	4	4	9	5	10	7	8		6	4		8	115
10-19	2	4	3	2	3	4	3	8	2	3	0	2	<u> </u>	3	<del></del>	-	5	60
20-29	6	8	7	11	7	7	7	6	8	6	10	8	13	10			8	135
30-39	7	10	11	13	16	17	13	14	13	10	10	12	17	16	16		18	226
40-49	9	12	13	15	22	17	19	18	16	21	18	29	20	23	24		30	324
50-59	20	30		19	27	35	26	45	40	44	34	51	34	36	41	39	58	603
60-69	26	39		44	51	41	71	45	45	63	63	61	60	55	64		88	934
70-79	22	59	<del></del>	52	73	<del></del>	57	62	58	76	67	75	74	88	74	72	79	1119
80-89	20	40	<del> </del>	61	41	38	52	61	52	45	53	60	58	67	81	60	77	909
90-99	8	14	7	14	19	<del> </del>	14	12	15	20	19	22	22	20	20	23	26	
100+	0	0	·	<del></del>	0		<del> </del>	0	<del> </del>	2		1		0	2	0	1	13
1007	U	U				<u> </u>	1			-115-2								

Coroner estimates that tobacco use contributed to 39% of the 2015 deaths.

Coroner estimates that tobacco use contributed to 44% of the 2016 deaths.

Coroner estimates that tobacco use contributed to 41% of the 2017 deaths.

Coroner estimates that tobacco use contributed to 42% of the 2018 deaths.

Coroner estimates that tobacco use contributed to 41% of the 2019 deaths.

Page 1 of 2

<sup>\*</sup>Appointed Coroner June, 1991 \*\*Cause of Deaths as recorded in this report does not specify contributing diseases or situations"

#### HAMBLEN COUNTY CORONER'S ANNUAL STATISTICS

YEAR	'91-'07	2,008	2,009	2,010	2,011	2,012	2,013	2,014	2,015	2,016	2,017	2,018]	2,019	TOTALS			
TOTAL CALLS	4,730	405	406	412	364	377	433	488	440	494	575	526	594	10,245	TOTAL CALLS		
ATTENDED BY CORONER	3,237	248	250	268	198	208	228	251	222	258	299	265	326	6,258	ATTENDED BY CORONER		
BY DEPUTY CORONER	1,508	156	148	144	164	168	205	237	218	236	276	261	266	3,987	BY DEPUTY CORONER		
Autopsies Ordered	503	35	35	36	40	43	45	33	42	43	36	32	46	969	Autopsies Ordered		
Toxicology Coroner Drawn	8	10	8	18	17	15	17	14	13	14	16	4	10	164		rawn	
"CAUSE OF DEATH				·			· _ · _ · ·								**CAUSE OF DEATH		
Heart Disease	1,823	131	132	128	112	122	117	132	110	158	144	154	181	3,444	Heart Disease		
Cancer	1,100	95	89	91	82	77	108	125	112	122	142	115	112	2,370	Cancer		
Brain Disease/Stroke	390	31	39	44	40	42	40	50	45	45	71	57	94	988	Brain Disease/Stroke		
Respiratory Disease	290	39	42	37	23	24	42	60	58	67	55	74	68	879	Respiratory Disease	سي	
Toxicity (Drug Abuse)	237	39	48	53	46	49	31	35	29	32	26	16	27	668	Toxicity (Drug Abuse)	• •	
Accidential	244	16	5	17	9	16	15	16	13	13	22	11	7	404	Accidential	۲۳)	
Suicide	123	6	7	7	8	7	17	14	15	16	11	10	15	256	Suicide	_ 56	
Sepsis	74	10	7	8	9	6	10	10	7	9	33	28	26	237	Sepsis	aga	
Renal Failure	79	4	4	5	7	6	11	18	21	12	30	20	18	235	Renal Failure	Ч	
Birth Defect	52	7	7	1	7	3	4	5	4	4	3	1	3	101	Birth Defect		
Liver Disease/Failure	48	5	4	4	3	2	8	9	9	4	7	12	12	127	Liver Disease/Failure		
Pulmonary Embolus	53	5	8	4	1	6	4	5	4	8	15	6	4	123	Pulmonary Embolus		
SI Bleed	55	3	2	4	5	5	11	6	4		9	7	5	116	Gl Bleed		
Homicide	50	2	2	2	1	2	3		3		3	1	4	73	Homicide		
ire/Smoke Inhalation	12			2	2	1	4						1	22	Fire/Smoke Inhalation		
HIV/Aids	26	1	4	1	2	1			3	2	1	1	2	44	HIV/Aids		
Other	74	12	6	4	7	8	8	3	3	2	3	13	15	158	Other		
Pending Autopsy/Tox															Pending Autopsy/Tox	··	
AGES in Years:												•			AGES in Years:		
0-9	115	11	12	7	8	7	6	5	9	6	5	1	5	197	0-9		
10-19	60	2	4	9	2	3	2	3	3	2	6	5	4	105	10-19		
20-29	135	5	3	12	10	8	9	4	7	13	13	5	4	228	20-29		
30-39	226	21	18	13	13	14	24	21	18	16	13	14	28	439	30-39		
40-49	324	31	21	22	38	38	35	33	32	20	27	27	29	677	40-49		
50-59	603	61	57	52	44	47	55	62	62	66	75	64	54	1,302	50-59		
60-69	934	92	95	81	68	63	91	95	83	81	121	86	88	1,978	60-69	·····	
70-79	1,119	95	96	93	85	70	98	110	93	135	128	134	164	2,420	70-79		
80-89	909	72	72	91	77	94	95	104	98	120	132	130	180	2,174	80-89		
90-99	286	22	28	32	18	31	25	41	32	33	48	58	38	692	90-99		
100+	13	2			1	2	1	4	3	2	3	2		33	100+	·	

\*\*CAUSE OF DEATH AS RECORDED IN THIS REPORT DOES NOT SPECIFY CONTRIBUTING DISEASES OR SITUATIONS

Respectfully submitted, Eddie R. Davis, Hamblen County Coroner

Page 2 of 2

#### WHAT IS A CORONER?

The Coroner is one of the oldest offices in our common-law system. Originally this office was developed in England and the office holders were men of great wealth and prestige. They were appointed by the king to protect the rights and property owed to the crown upon the death of any person.

#### WHAT IS A TENNESSEE CORONER?

A Coroner in Tennessee is typically a layperson with most of his training coming from on-the-job experience under the direct supervision of the Medical Examiner and pathologists. Coroners are most often located in the rural counties where tax dollars are not readily available, especially to be spent dealing with the dead. The Coroner completes the following tasks on each "call:"

1. Confirms that a human death has occurred;

- 2. Determines if the death appears to be by natural causes or if there is a possibility foul play caused the death;
  - 3. Determines the deceased's identity;

4. Determines and notifies the next of kin;

- 5. Arranges for specific testing and examination, including an autopsy, or discharges the body to a funeral home;
  - 6. Assists the family; and

7. Prepares case histories, reports and maintains records.

Volumes could be written on each task listed, but this gives a brief idea. Each call consumes from one to twenty-five or more hours.

Page one of the <u>Medico-Legal Handbook</u>, also known as "The Coroner's Handbook," published in 1971 by the Tennessee Department of Public Health, states, "The Coroner is one of the oldest offices in our common-law system. Originally this office was developed in England and the office holders were men of great wealth and prestige. They were appointed by the king to protect the rights and property owed to the crown upon the death of any person."

Today, under the Coroner system, the office holder is charged with the responsibility of having some practical knowledge of law, medicine, sociology, psychology, chemistry and

Whenever there is a suspicious death, the Medical Examiner determines the specific cause of death. Law Enforcement attempts to determine how and where the death occurred and, sometimes, who caused it.

The Coroner is there to assist and attempt to insure that all deaths are thoroughly investigated. He is a third and independent set of eyes, ears and, if necessary, a voice for the dead.

By nature, a Coroner must be curious, cautious, conscientious, compassionate, and, above all, unpretentious with himself in everything he sees and does. Unequivocally, the most unpleasant responsibility the Coroner has to carry out is delivering the news to the next of kin that a father, mother, husband, wife, brother, sister or, God forbid, a child's life has ended. This task is more horrendous than anything the Coroner ever sees.

The Coroner's role also is that of service to the community by helping the families of terminally ill and elderly patients who choose to die at home. The Coroner, with the cooperation of the Medical Examiner, goes to the home after receiving notification that the death has occurred, completes his duties and authorizes the body to be released directly to a funeral home which the family chooses, without the family bearing the expenses of ambulance rides and hospital emergency rooms. When anyone dies outside a hospital, in less than twenty-four hours of admission to a hospital or where foul play is known or suspected, the Coroner must take charge of the scene and the body or bodies.

The Coroner must have open communication lines with the Medical Examiner, Law Enforcement, Attorney General, pathologist(s), hospital personnel, witnesses, the deceased's family, friends and enemies, funeral home personnel and anyone else who might be able to provide information concerning a death. Throw in being prepared to respond to Coroner calls twenty-four hours a day, seven days a week and the fact that the Coroner's job, in most rural counties, is a part-time position, and there you have brief description of a Tennessee Coroner.

This is a hasty explanation, but I hope you get the idea and the understanding that if the Coroner is to be effective, he must possess the capability to think on his feet, question everything he sees and hears, have compassion for his fellow man, be able to communicate with people, and derive conclusions from all he discovers.

#### Eddie K. Davis, Hamblen County Coroner

P.O. Box 1479
Morristown, Tennessee 37816-1479
Phones (423) Office/Home 581-6229 Fax 289-1262 Cell 312-6322

Listed below are the total number of deaths in Hamblen County caused by drug abuse/overdoses and total Calls to the Coroner & Medical Examiner's Office since I became Coroner in May, 1991. These numbers do not account for Hamblen County Residents who die of an abuse/overdose in another area outside our jurisdiction, we are aware of several occurrences in other counties and states.

Also listed are the number of Cremation Permits investigated/issued by the Medical Examiner's & Coroner's Office.

<b>YEAR</b>	OVER DOSE'S	TOTAL CALLS	<u>YEAR</u>	<b>OVER DOSE'S</b>	TOTAL CALLS
1991	2	123	2006	25	316
1992	5	223	2007	48	393
1993	4	226	2008	39	404
1994	2	233	2009	48	398
1995	8	267	2010	53	412
1996	9	253	2011	46	362
1997	8	267	2012	49	376
1998	10	280	2013	25	440
1999	11	255	2014	34	487
2000	13	300	2015	29	440
2001	12	282	2016	32	492
2002	14	329	2017	29	575
2003	20	322	2018	19	526
2004	21	324	2019	27	594
2005	<b>2</b> 5	352	TOTA	AL 668	10,245

YEAR	CREMATION PERMITS ISSUED*	YEAR	CREMATION PERMITS ISSUED
2012	158	2013	188
2014	215	2015	228
2016	249	2017	252
2018	246	2019	309

<sup>\*</sup> Statistics provided by the Hamblen County Health Dept - Only years available.

Respectfully Submitted,

Eddie R. Davis

Hamblen County Coroner

### HAMBLEN COUNTY SUICIDES & DRUG ABUSE/OVERDOSE DEATHS 1992-2019

YEAR	1992 *	1993	1994	1995	1996	1997	1998	1999	2000	2001	2002	2003	2004	2005	2006
SUICIDES	7	8	7	6	8	7	6	7	4	6	5	8	9	11	6
GSW	4	6	4	4	7	3	2	5	3	3	4	6	5	6	2
Hanging	2	1	3	2	1	4	2	2	1	2	1	2	3	4	3
Other	1	1	0	0	0	0	2	0	0	1	0	0	1	1	1
TOTAL SUICIDES	7	8	7	6	8	7	6	7	4	6	5	8	9	11	6
MALES	5	3	3	3	5	4	3	4	2	4	3	5	4	6	3
FEMALES	2	5	4	3	3	3	3	3	2	2	2	3	5	5	3
Youngest/Oldest	18/79	27/58	26/69	17/77	18/77	35/68	22/68	28/72	27/83	25/69	17/88	17/61	19/67	15/75	17/61
O.D.'s	5	4	2	8	9	8	10	11	13	12	14	20	21	23	25
CHOSEN DRUG(S)	- <u>*</u>		_					<u> </u>	- 10	- '					
POLY DRUG	1	1	1	1	4	1	2	1	6	1	4	5	3	6	8
Methafetimine			· ·					<b>-</b>			2	5	6	7	8
Alcohol	1	1		5	3	2	4	4	1	4	2	5	4	3	2
Codiene			1			2		1	3	3	1	1	1		2
Cocaine				·····			1	2		2	1	2	3	2	2
Fentanyl									<del></del>					2	<u> </u>
Alprazolam										1		2	1		
Methadone								1			1				2
Methacarbarol	3	2		1	2	1	1						2		
Herion								1	2		1		1		1
Morphine							·- · - · - · · · · · · · · · · · · · ·	1							
Diazapam				1		2	2			1	1			1	
HUFFING Aresol									1					1	
Diphenhydramine											1			1	
TOTAL	5	4	2	8	9	8	10	11	13	12	14	20	21	23	25
MALES	2	2		5	4	3	4	7	8	7	8	12	10	11	10
FEMALES	3	2	2	3	5	5	6	4	5	5	6	8	11	12	15

				_							_				
Youngest/Oldest	22/32	26/58	26/28	30/77	18/72	35/73	29/68	28/72	24/65	25/69	22/88	17/67	19/67	15/75	15/65

<sup>\*</sup> First Full Year Serving as Coroner

# HAMBLEN COUNTY SUICIDES & DRUG ABUSE/OVERDOSE DEATHS 1992-2019

	'92-'06	2007	2008	2009	2010	2011	2012	2013	2014	2015	2016	2017	2018	2019	TOTAL	
SUICIDES	105	11	6	5	7	8	7	17	14	15	16	9	10	15	256	SUICIDES
GSW	64	7	4	3	4	6	4	11	9	9	12	7	6	6	152	GSW
	33	3	2	1	2	2	2	5	3	5	3	2	3	3	69	Hanging
Hanging	8	3	0	1	1	0	1	1	2	1	1	0	1	1	19	Other
Other				5	7	- 8	<del>-                                    </del>	17	14	15	16	9	10	10	256	TOTAL SUICIDES
TOTAL SUICIDES	105	11	6	-3-		5	2	6	7	9	9	10	6	6	131	MALES
MALES	57	7	4	4		3	5	4	10	6	6	6	4	4	125	FEMALES
FEMALES	48	4	2	'	2	17/74	19/76	17/68	34/66	26/81	21/76	24/72	15/76	69/27	15/88	Youngest/Oldest
Youngest/Oldest		18/84	18/80	19/84	18/63	1///4	13//6	17700	34/00	20701	1				<u> </u>	1
	T						40	24	35	29	32	26	20	27	668	O.D.'s
O.D.'s	185	48	39	48	53	46	49	31	35	23	32	20				CHOSEN DRUG(S
CHOSEN DRUG(S)									4.4	11	12	8	6	6	169	POLY DRUG
POLY DRUG	45	13	9	4	13	10	9	9	14		8	4	1	5	118	Methafetimine
Viethafetimine	28	14	13	14	10	7	7	3	2	2	5	6	5	1	108	Alcohol
Alcohol	41	5	6	5	7	6	5	6	4	6	5	- 6 -	<u> </u>	6	52	Codiene
Codiene	15		2	3	3	5	7	5	4	2	ļ	1	2	2	43	Cocaine
Cocaine	17	3	2	3	4	4	2	1	2		<del> </del>		2	2	37	Fentanyl
Fentany!	2	5	4	2	4	3	5	1	1	2	2	2	1	1	31	Alprazolam
Alprazolam	4			7	4	1	4	1	2	3	1 1	2	2	2	27	Methadone
Methadone	4			3	2	2	11	2	2	1	4	2	-		21	Methacarbarol
Methacarbarol	12				1	3	2		1	2	<u> </u>			1	19	Herion
Herion	6	2	1	2	1	1	1	1	1		<u> </u>	1	<u> </u>		18	Morphine
Morphine	1	4		3	2	2	3	1	11	<u> </u>	<u> </u>		-	-	16	Diazapam
Diazapam	8		1	2	2		2	1	<u> </u>						6	HUFFING Aresol
HUFFING Aresol	2		1			2			1_1_				<u> </u>		5	Diphenhydramine
Diphenhydramine	2	2					1				<u> </u>		<del> </del>	07	668	TOTAL OD'S
TOTAL	185	48	39	48	53	46	49	31	35	29	32	26	20	27		MALES
MALES	93	23	18	22	25	26	20	17	18	14	20	16	10	13	335	
FEMALES	92	25	21	26	28	20	29	14	17	15	12	10	10	14	333	FEMALES
			1	<u> </u>		<del> </del>								- <del></del>	<del>-</del> 7	
Youngest/Oldest	٦	17/84	18/76	19/68	13/84	17/68	19/76	16/73	29/77	26/75	23/84	21/76	34/72	13/80	<u>ן</u>	Youngest/Oldest

Respectfully submitted,

Page 2 of 2

Eddie R. Davis, Hamblen County Coroner

#### **Regular Calendar Items**

Motion by Jim Stepp, seconded by mike Minnich to add two budget amendment to

Finance 7.d.10 and 7.d.11

#### Voting For:

Jeff Akard Joe Huntsman Chris Cutshaw Eileen Arnwine Randy DeBoard Mike Minnich Thomas Doty Wayne NeSmith Tim Goins Howard Shipley
Bobby Haun Jim Stepp

Tim Horner

Absent:

Taylor Ward

Motion Passed unanimously

#### Regular Calendar Items

Motion by Jim Stepp, seconded by Mike Minnich to the regular calendar items with additions

3/19/2020 5:09:27 PM RollCall Systems, Inc.

2.b. Approval of Regular Calendar Items



**VOTE RESULTS: Passed By Majority Vote** 



YES: 13 NO: 0 ABSTAIN: 0 ABSENT: 1



Joe Huntsman, Sr	YES	Randy DeBord	YES
Taylor Ward	ABSENT	Chris Cutshaw	YES
Thomas Doty	YES	Jeff Akard	YES
Wayne NeSmith	YES	Jim Stepp	YES
Mike Minnich	YES	Bobby Haun	YES
Tim Goins	YES	Tim Horner	YES
Howard Shipley	YES	Eileen Arnwine	YES

der#	Vote	item
1		Recognition/Presentations/Proclamations (Commission Chairman Howard Shipley)
		a. Employee Years of Service
2		Calendar and Rules Committee Report (Chairman James Stepp)
	Vote	a. Approval of Consent Calendar Items
	Vote	b. Approval of Regular Calendar Items
3		Nominations/Appointments (Commission Chairman Howard Shipley)
	Vote	
	Vote	b. E-911 Board (Off the Board)
	Vote	c. Board of Equalization (Off the Board)
4		Public Comment Regarding Business of the Agenda Only (Commission Chairman Howard Shipley)
5		Approval of Consent Calendar (Commission Chairman Howard Shipley)
	Vote	
5		Education Committee (Chairman Bobby Haun)
	Vote	a. West High School Project
	Vote	b. Resolution 20-14 An Amendment to Resolution 19-02
7		Finance Committee (Chairman Randy DeBord)
	Vote	a. Monthly Checks February 2020
	Vote	
	Vote	c. Donation to Remote Area Medical (RAM) - \$5,000
		d. Budget Amendments
	Vote	i. Fund #101 – Accounts and Budgets \$2,450
	Vote	ii. Fund #101 – Accounting and Budgeting \$1,644.18
	Vote	iii. Fund #101 - Sheriff's Department \$10,116.25
	Vote	iv. Fund #101 – Civil Defense \$50
	Vote	v. Fund #101- County Mayor \$1,250
	Vote	vi. Fund #101- County Mayor \$5,000
1	Vote	vii. Fund #116- Sanitation \$7,000
	Vote	viii. Fund #131 - Highway/Public Works \$29,215
	Vote	ix. Fund #131 – Highway/Public Works \$169,829
	Vote	
3		Public Services Committee (Chairman Tim Goins)
•	Vote	
	Vote	
	Vote	c. Memorandum of Understanding between Hambien County and the Division of Property Assessments-TN
	, 5.6	Comptroller of the Treasury
	Vote	d. Surplus Auto Hamblen County Sheriff's Department
	Vote	e. Agreement for Donation between Hambien County Government and ALPS Day Services
,		Jall Justice Center Project Committee (Tim Horner Chairman)
	Vote	a) Justice Center Construction Management Services
	Vote	b. Architect Engineering Services for Hale Property Development
	Vote	c. Core Drilling Bids
	Vote	d. Wilder Property Purchase
0		Public Comment – General (Commission Chairman Howard Shipley)
1		Announcements /Informational Items /Upcoming Meeting Dates (Commission Chairman Howard Shipley)
_		a. April Committee Meetings, Monday April 13, 2020 at 5:30 p.m. at the Courthouse-Large Courtroom
		b. April Commission Meeting: Thursday, April 23, 2020 at 5:00 p.m. at the Courthouse-Large Courtroom
2		Adjournment (Commission Chairman Howard Shipley)
		welconingent footgrassion chainman noward surkett

Thursday, March 19, 2020

#### E-911 Board

Motion by Randy DeBord, seconded by Jim Stepp to approve the appointment of Lt. Josh Ringley of the HCSD to fill a vacancy on the E-911 Board the term expires August 31,2022.

Voting For by "All in Favor Say I"

Jeff Akard Joe Huntsman
Chris Cutshaw Eileen Arnwine
Randy DeBoard Mike Minnich
Thomas Doty Wayne NeSmith
Tim Goins Howard Shipley
Bobby Haun Jim Stepp

Tim Horner

Absent: Taylor Ward

Motion Passed unanimously



#### OFFICE OF THE MAYOR

March 7, 2020

To: Hamblen County Commission

From: Bill Brittain, County Mayor

Re: Appointment to E-911 Board

I am requesting confirmation of the appointment of Lt. Josh Ringley of the HCSD to fill a vacancy on the E-911 Board.

If confirmed, Lt. Ringley will complete the unexpired term of board member Lt. Eddie Ingram who has resigned from the HCSD. Sheriff Esco Jarnigan is recommending Lt. Ringley for the appointment. The term expires August 31, 2022.

Do not hesitate to call with any questions.

Sincerely,

Bill Brittain County Mayor

Cc: Eric Carpenter

Robert Laney, Chairman E-911 Board

#### **Board of Equalization**

Motion by Thomas Doty, seconded by Mike Minnich to approve the appointment of Nominees for the Hamblen County Board of Equalization for two year terms starting on June 1, 2020.

Mr. Ralph Wilkerson Mr. Earl Cameron Mr. Danny Young Mr. Bill Hicks

Voting For by "All in Favor Say I"

Jeff Akard Joe Huntsman

Chris Cutshaw Eileen Arnwine

Randy DeBoard Mike Minnich

Thomas Doty Wayne NeSmith

Tim Goins Howard Shipley

Bobby Haun Jim Stepp

Tim Horner

Absent: Taylor Ward

Motion Passed unanimously

## J. KEITH ELY ASSESSOR OF PROPERTY

511 West Second North Street Morristown, Tennessee 37814 Phone (423) 586-1852 Fax (423) 585-4600

Date: 3-9-2020

RE: County Board of Equalization Members

To: Hamblen County Commission

I am requesting the appointment of nominees for the Hamblen County Board of Equalization for two year terms starting on June 1, 2020. The following nominees have agreed to serve on the board if appointed by the County Commission. Their names are as follows:

Mr. Ralph Wilkerson

Mr. Earl Cameron

Keith Ely

Mr. Danny Young

Mr. Bill Hicks

Thank you for your support and cooperation in these appointments.

#### Consent Calendar

Motion by Tim Goins, seconded by Tim Horner to approve the consent calendar.

V19/2020 5:15:39 PM RollCall Systems, Inc.

5.a. Consent Calendar



VOTE RESULTS: Passed By Majority Vote

YES: 13 NO: 0 ABSTAIN: 0 ABSENT: 1

Joe Huntsman, Sr	YES	Randy DeBord	YES
Taylor Ward	ABSENT	Chris Cutshaw	YES
Thomas Doty	YES	Jeff Akard	YES
Wayne NeSmith	YES	Jim Stepp	YES
Mike Minnich	YES	Bobby Haun	YES
Tim Goins	YES	Tim Horner	YES
Howard Shipley	YES	Eileen Arnwine	YES

Order#	iltem	Placed From
1	Approval of the Previous Month's Minutes – February 20, 2020	Commission Chairman
2	Approval of Notaries	County Clerk Penny Petty
3	Expenditure Reports-February 2020	Finance Committee
4	Planning Commission Building Permit Log – February 2020	Finance Committee
5	County Attorney Invoices – February 2020	Finance Committee
6	Coroner's Monthly Report – February 2020	Finance Committee
7	Hamblen County Department of Education Quarterly Expenditure Report-Second Quarter- 2019-2020	Finance Committee
8	2019 Hamblen County Emergency Communications District Annual Operations Report	Finance Committee
9	Budget Amendments-Approved by the County Mayor i. Fund #101 Accounting and Budgeting \$100 ii. Fund #101 Jail \$1,000 iii. Fund #101 Jail \$1,500 iv. Fund #131 Highway/Public Works \$2,900	Finance Committee
10	Morristown-Hamblen Humane Society Reports	Finance Committee
11	Hamblen County Coroner Statistical and Informational Reports-June 1, 1991 thru December 2019 – By Eddie R. Davis, Hamblen County Coroner	Public Services Committee

Thursday, March 19, 2020

#### **West High School Project**

Motion by Bobby Haun, seconded by Thomas Doty to fund the request on the

West High School Project in the amount \$10,352,292.

3/19/2020 5:16:07 PM RollCall Systems, Inc.

6.a. West High School Project



**VOTE RESULTS: Passed By Majority Vote** 

YES: 13 NO: 0 ABSTAIN: 0 ABSENT: 1

	<del></del>	the state of the s		
Joe Huntsman, Sr	YES	Randy DeBord	YES	
Taylor Ward	ABSENT	Chris Cutshaw	YES	
Thomas Doty	YES	Jeff Akard	YES	
Wayne NeSmith	YES	Jim Stepp	YES	
Mike Minnich	YES	Bobby Haun	YES	
Tim Goins	YES	Tim Horner	YES	
Howard Shipley	YES	Eileen Arnwine	YES	
		A Comprehensive Comprehensive Comments of the Comprehensive Comprehensiv		

#### March 2, 2020

To: Mayor Bill Brittain

From: Jeff Perry

Re: West High Project

Recently we opened bids on the West High School Project. There were three bid submittals which are as follows:

1. Joseph Construction (Knoxville)	\$8,707,292
2. Laney and Sons (Sevierville)	\$8,779,000
3. BurWill Construction (Knoxville)	\$9,392,000

We will award the bid to Joseph Construction assuming we can negotiate a successful contract. It is our hope to award this bid sometime in March to ensure we can have everything ready to begin construction at the end of school in May. It is our intent to present this information to the Commission on March 9 during the committee meetings. We will also be available for questions during the regular March 19 meeting.

As we discussed last week, I am providing the following budget summary for the project. Please review and contact me if you have any questions. Please note the waste water membrane, parking, technology, and additional restrooms were not included in the base bid. The additional restrooms at the gym/auditorium were added as an optional item. We have not fully designed the additional restrooms but will finish the design process if we secure funding. The other three items, (waste water membrane, parking, and technology) were excluded from the base bid. We can save money by coordinating these projects from the district thus avoiding A/E and general contractor fees.

The construction schedule is 310 days after a signed contract. This is the total price and we will complete the project within budget. As we have stated on numerous occasions, we will complete only the scope of work outlined to the Commission. Any funds will be returned to the Commission if we have a surplus at the end of this project.

Line	<b>Description</b>	Amount
1	Base bid	\$8,707,292
2	Waste water membrane	\$200,000
3	Architectural/Engineering fees	\$495,000
4	Additional restrooms at gym/auditorium	\$400,000
5	Additional parking	\$300,000
6	Technology	\$250,000
7	Total	\$10,352,292.00